

2008 COURT STATISTICS REPORT

Statewide Caseload Trends

1997–1998 Through 2006–2007



2008 COURT STATISTICS REPORT

Statewide Caseload Trends

1997–1998 Through 2006–2007



Judicial Council of California Administrative Office of the Courts 455 Golden Gate Avenue San Francisco, California 94102-3688 415-865-7740 California Courts Infoline: 800-900-5980

pubinfo@jud.ca.gov

© 2008 by Judicial Council of California/Administrative Office of the Courts. All rights reserved.

Except as permitted under the Copyright Act of 1976 and as otherwise expressly provided herein, no part of this publication may be reproduced in any form or by any means, electronic, online, or mechanical, including the use of information storage and retrieval systems, without permission in writing from the copyright holder. Permission is hereby granted to nonprofit institutions to reproduce and distribute this publication for educational purposes if the copies credit the copyright holder.

This report is available on the California Courts Web site: www.courtinfo.ca.gov/reference/3_stats.htm

Cover art: Lake County Courthouse, courtesy California State Library

William C. Vickrey Administrative Director of the Courts

Ronald G. Overholt Chief Deputy Director

INFORMATION SERVICES DIVISION

Mark W. Dusman

Director

Carla Reynolds Manager

EXECUTIVE OFFICE PROGRAMS DIVISION

Kenneth L. Kann

Director

Office of Court Research

Dag MacLeod Manager

David Smith

Senior Research Analyst

Jennifer Chow Research Analyst

Nicole Caldwell Staff Analyst

Cecilia Ignacio Staff Analyst

Office of Communications

Philip Carrizosa Communications Specialist

Carolyn McGovern Supervising Editor

Jill Whelchel Editor

CONTENTS

| Introduction . | vii |
|----------------|---|
| California Jud | licial Branch |
| SUPREME C | COURT1 |
| Table 1 | Filings and Dispositions: Summary |
| Table 2 | Filings and Dispositions: Petitions for Review |
| Table 3 | Filings and Dispositions: Original Proceedings |
| Table 4 | Attorney Disciplinary Proceedings Filed |
| Table 5 | Summary of Actions on Petitions for Review |
| Table 6 | Business Transacted |
| Table 7 | Miscellaneous Business Transacted |
| Table 8 | Court of Appeal Opinions Ordered Depublished by the Supreme Court, Fiscal Years 1987–88 Through 2006–07 |
| Table 9 | Capital Cases in Which the Record Was Not Certified for Completeness Within 90 Days, and for Accuracy Within 120 Days |
| Figure 1 | Filings |
| Figure 2 | Automatic Appeals Filed |
| COURTS O | F APPEAL |
| Table 1 | Performance Indicator Data |
| Table 2 | Caseload Comparisons |
| Table 3 | Filings per Authorized Justice |
| Table 4 | Summary of Filings, Fiscal Years 1997–98 Through 2006–07 |
| Table 5 | Summary of Dispositions, Fiscal Years 1997–98 Through 2006–07 25 |
| Table 6 | Appeals Terminated by Written Opinion |
| Table 7 | Time to Filing of Opinion—Median Time (50th Percentile), in Days 27 |
| Table 8 | Time to Filing of Opinion—90th Percentile Time, in Days |
| Table 9 | Percentage of Majority Opinions Published |
| Table 10 | Summary of Filings and Dispositions, Fiscal Years 2005–06 and 2006–07 30 |
| Table 11 | Summary of Filings, Fiscal Years 2005–06 and 2006–07 |
| Table 12 | Appeals—Method of Disposition |
| Table 13 | Dispositions of Original Proceedings |
| Table 14 | Opinions Written |
| Table 15 | Pending Appeals—Total and Fully Briefed |

| Figure 1 | Ratio of Pending Fully Briefed Appeals per 100 Appeals Disposed of by Written Opinion |
|--------------|---|
| Figure 2 | Pending Fully Briefed Appeals per Authorized Justice |
| Figure 3 | Majority Opinions per Judge Equivalent—Appeals and Original Proceedings |
| Figure 4A | Time (in Days) From Notice of Appeal to Filing of Opinion for Civil Appeals |
| Figure 4B | Time (in Days) From Notice of Appeal to Filing of Opinion for Criminal Appeals |
| Figure 5 | Caseload Comparison per Authorized Justice |
| Figure 6 | Record of Appeal Filings in All Districts |
| Figure 7 | Original Proceeding Filings in All Districts |
| Figure 8 | Record of Appeal Filings in the First District |
| Figure 9 | Record of Appeal Filings in the Second District |
| Figure 10 | Record of Appeal Filings in the Third District |
| Figure 11 | Record of Appeal Filings in the Fourth District |
| Figure 12 | Record of Appeal Filings in the Fifth District |
| Figure 13 | Record of Appeal Filings in the Sixth District |
| | |
| SUPERIOR C | OURTS |
| JBSIS Courts | as of Fiscal Year 2006–07 |
| Table 1 | Performance Indicator Data by County |
| Table 2 | Filings per Judicial Position and Dispositions per Judicial |
| | Position Equivalent |
| Table 3 | Jury Trials by Type of Proceeding |
| Table 4 | Civil Filings and Dispositions |
| Table 5 | Total Civil Dispositions by Case Type and Method of Disposition 48 |
| Table 6 | Civil Case Processing Time |
| Table 7 | Criminal Filings and Dispositions |
| Table 8 | Felonies—Stage of Case at Disposition |
| Table 9 | Misdemeanors and Infractions—Stage of Case at Disposition |
| Table 10 | Criminal Case Processing Time |
| Table 11 | Juvenile, Mental Health, Appeal, and Habeas Corpus Filings and Dispositions, Fiscal Years 1997–98 Through 2006–07 |
| Table 12 | Authorized Judicial Positions and Judicial Position Equivalents |

| | Figure 1 | Position Equivalent | 42 |
|----|-------------|--|------|
| | Figure 2 | Total Filings and Dispositions | 42 |
| | Figure 3 | Civil Unlimited Filings and Dispositions | 45 |
| | Figure 4 | Family Law (Marital) Filings and Dispositions | 45 |
| | Figure 5 | Probate and Guardianship Filings and Dispositions | 45 |
| | Figure 6 | Family Law Petition Filings and Dispositions | 45 |
| | Figure 7 | Limited Civil Filings and Dispositions | 46 |
| | Figure 8 | Small Claims Filings and Dispositions | 46 |
| | Figure 9 | Felony Filings and Dispositions | 50 |
| | Figure 10 | Nontraffic Misdemeanor Filings and Dispositions | 50 |
| | Figure 11 | Traffic Misdemeanor Filings and Dispositions | 50 |
| | Figure 12 | Traffic Infraction Filings and Dispositions | 50 |
| | Figure 13 | Juvenile Delinquency Filings and Dispositions | 56 |
| | Figure 14 | Juvenile Dependency Filings and Dispositions | 56 |
| | Figure 15 | Mental Health Filings and Dispositions | 56 |
| | Figure 16 | Criminal Appeal Filings and Dispositions | 56 |
| | | | |
| JL | IDICIAL ASS | SISTANCE | 59 |
| | Figure 1 | Days of Assistance Rendered by Judge Source | |
| | Table 1 | Assistance Received and Rendered by Type of Court | 62 |
| | | | |
| A] | PPENDIXES | | 63 |
| | Appendix A | Courts With Incomplete Data as of End of Reporting Period | 65 |
| | Appendix B | Supreme Court Glossary | 67 |
| | Appendix C | Courts of Appeal Glossary | 69 |
| | Appendix D | Superior Courts Glossary | . 71 |
| | | County Tables | |
| | Table 3a | Jury Trials by County and Type of Proceeding | 73 |
| | Table 4a | Total Civil Filings by County and Case Type | . 75 |
| | Table 4a.fl | Family Law (Marital) Filings by County and Case Type | 77 |
| | Table 4b | Total Civil Dispositions by County and Case Type | 79 |
| | Table 4b.fl | Family Law (Marital) Dispositions by County and Case Type | . 81 |
| | Table 5a | Total Civil—Method of Disposition by County | . 83 |
| | Table 5b | Unlimited Civil—Method of Disposition by County | . 85 |
| | Table 5c | Motor Vehicle Personal Injury, Property Damage, and Wrongful | |
| | | Death—Method of Disposition by County | 87 |
| | Table 5d | Other Personal Injury, Property Damage, and Wrongful Death— | |
| | | Method of Disposition by County | 89 |

2008 Court Statistics Report

| Table 5e | Other Civil Complaints and Petitions—Method of Disposition by County. | . 91 |
|--------------|---|------|
| Table 5f | Small Claims Appeals—Method of Disposition by County | . 93 |
| Table 5g | Probate (Estates, Guardianships, and Conservatorships)—Method of | |
| | Disposition by County | 95 |
| Table 5h | Family Law (Marital)—Method of Disposition by County | 97 |
| Table 5h.fl1 | Dissolution of Marriage—Method of Disposition by County | 99 |
| Table 5h.fl2 | Legal Separation—Method of Disposition by County | 101 |
| Table 5h.fl3 | Nullity of Marriage—Method of Disposition by County | 103 |
| Table 5i | Family Law Petitions—Method of Disposition by County | 105 |
| Table 5j | Limited Civil—Method of Disposition by County | 107 |
| Table 5k | Small Claims—Method of Disposition by County | 109 |
| Table 6a | Civil Case Processing Time by County | 111 |
| Table 7a | Total Criminal Filings by County and Case Type | 113 |
| Table 7b | Total Criminal Dispositions by County and Case Type | 115 |
| Table 8a | Felonies—Filings and Stage of Case at Disposition by County | 117 |
| Table 8b | Felonies—Filings and Dispositions by Outcome and County | 119 |
| Table 9a | Nontraffic Misdemeanors—Filings and Method of Disposition by County | 121 |
| Table 9b | Nontraffic Infractions—Filings and Method of Disposition by County | 123 |
| Table 9c | Traffic Misdemeanors—Filings and Method of Disposition by County | 125 |
| Table 9d | Traffic Infractions—Filings and Method of Disposition by County | 127 |
| Table 10a | Criminal Case Processing Time by County | 129 |
| Table 11a | Juvenile Delinquency Filings and Dispositions by County | 131 |
| Table 11b | Juvenile Dependency Filings and Dispositions by County | 133 |
| Table 11c | Mental Health Filings and Dispositions by County | 135 |
| Table 11d | Civil and Criminal Appeals—Filings and Dispositions by County | 137 |
| Table 11e | Habeas Corpus (Criminal and "Other")—Filings and Dispositions by County | 139 |
| Table 12a | Authorized Judicial Positions and Judicial Position Equivalents by County | 141 |
| Table 12b | Judicial Position Equivalents by County | 143 |

Introduction

he *Court Statistics Report (CSR)* is published annually by the Judicial Council of California, Administrative Office of the Courts (AOC). The *CSR* combines 10-year statewide summaries of superior court filings and dispositions with similar workload indicators for the California Supreme Court and Courts of Appeal. The appendixes to this report provide detailed information on filings and dispositions in the superior courts for the most recent fiscal year, 2006–2007.

The Court Statistics Report and the Judicial Council's Annual Report are designed to fulfill the provisions of article VI, section 6 of the California Constitution, which require the Judicial Council to survey the condition and business of the California courts. The CSR provides the statistical basis for many of the workload trends identified and interpreted in the annual report. The annual report presents an overview of the major activities and projects undertaken by the judicial branch in the previous calendar year to improve court administration, as well as analysis and interpretation of trends in the workload of the courts during the previous fiscal year.

The CSR is published on the California Courts Web site at www.courtinfo.ca.gov/reference/3_stats.htm.

SNAPSHOT OF COURT CASELOAD

The Court Statistics Report contains essential information about the branch's annual caseload—specifically, the numbers and types of cases that are filed and disposed in the courts. This information is submitted to the California Legislature and used in numerous judicial branch reports. As with any published data, the numbers contained in this report represent a snapshot of the most complete and reliable information available at the time of compilation.

To ensure that the statistics used for making policy decisions are as accurate as possible, courts may amend the data they submit to the AOC as new, more detailed or more complete information becomes available. For this reason the data contained in this report may change slightly over time as courts revise their numbers and submit new caseload estimates.

Variations in Data Totals

Missing Data

Statewide trends in filings and dispositions may be influenced by numerous factors. For example, changes in the numbers of filings and dispositions may reflect shifts in the needs or behavior of residents of a court's service area, as well as new policy emphases in the work of justice system partners. Statewide totals in the CSR also may be influenced by missing data for certain courts.

Typically, when courts do not report data to the AOC, it is because they have difficulties generating automated reports from their case management systems. Filings data submitted by the courts tend to be more complete than disposition data. (See appendix A for a list of courts that have not submitted data to the AOC for FY 2006–2007.)

Incomplete Data

A second influence on the totals of filings and disposition statistics in this report is incomplete data. The reporting of incomplete data typically occurs when courts transmit partial data totals for a particular case type because of the limits of their case management systems. It should be noted that incomplete data are more difficult to spot in the tables that follow, but in general

they will cause downward shifts in the number of filings and dispositions. (Incomplete data for FY 2006–2007 are also detailed in appendix A.)

Changes in Reporting Categories

When a court reviews its case management practices and the data that are reported to the AOC, it may determine that filings or disposition data should be categorized differently. While this process reflects a quality control system that is working to improve the accuracy of data submitted to the AOC, it also will create a shift in the number of filings or dispositions from one case type to another. On that basis, caution is advised in the interpretation of data when workload in related cases appears to have shifted but overall totals remain relatively stable.

Variation in Local Business Practices

Data reported in the *CSR* are compiled in a data warehouse, the Judicial Branch Statistical Information System (JBSIS). Because many different case management systems are used in the courts, data must be "mapped" from local systems into the standard categories used for statewide reporting. One essential function of JBSIS is to standardize the basic definitions of case types and case events across all courts in California. Another important component of JBSIS is the transmission of court data through different methods—manual reports, automated JBSIS reports, and increasingly, the California Court Case Management System (CCMS)—and the warehousing of this data in a structure that is comparable from one court to another.

Maintaining quality control over the data contained in the JBSIS data warehouse involves:

- Training court staff on the standards for the classification, entry, and reporting of data;
- Providing information to the courts for resolving technical questions associated with data definitions and data mapping;
- Developing and adopting a new case management system infrastructure in the court, and
- Documenting and disseminating information related to changes in the ways that courts define or report data.

Although a growing number of courts now transmit their data electronically from the case management system to the AOC, there continue to be differences among superior courts' case processing and other business practices that reflect the histories of individual courts and the unique needs of the communities they serve. These differences may influence the ways in which superior courts report data to the AOC. On that basis, while the filings and disposition data reported by any one court are largely comparable to data from other courts, some local variations in the classification and reporting of cases still occur.

STATISTICAL OVERVIEW

Following are summaries of filings and dispositions for the Supreme Court, the Courts of Appeal, and the superior courts.

Supreme Court

- The court issued 113 written opinions in FY 2006–2007.
- Filings for the California Supreme Court totaled 8,988, and dispositions totaled 9,247 in FY 2006–2007.
- Automatic appeals arising out of judgments of death totaled 17 cases, and dispositions of automatic appeals numbered 23 in FY 2006–2007.
- Habeas corpus filings arising out of related automatic appeals totaled 33, and dispositions of such matters totaled 31 in FY 2006–2007.
- Petitions seeking review following Court of Appeal decisions in appeals and writs totaled 5,108 in FY 2006–2007, while dispositions of such petitions totaled 4,930 in the same year.
- Original petitions for writ relief filed in the Supreme Court totaled 3,172 in FY 2006–2007, while dispositions of this type totaled 3,566 during the same period.
- Within the category of original petitions for writ relief, 2,782 criminal, noncapital, habeas corpus petitions were filed and 3,188 criminal, noncapital, habeas corpus petitions were disposed in FY 2006–2007.
- The Supreme Court ordered 19 Court of Appeal opinions depublished in FY 2006–2007.

Courts of Appeal

- Filings for the Courts of Appeal totaled 24,934 in FY 2006–2007. This figure is composed of 15,527 notices of appeal and 9,407 original proceedings.
- Filings of notices of appeal included 6,508 criminal cases, 6,116 civil cases, and 2,903 juvenile cases. Filings of original proceedings included 6,195 criminal matters, 2,488 civil matters, and 724 juvenile matters.¹
- Dispositions in the Courts of Appeal totaled 24,536 in FY 2006–2007. Of these dispositions, 15,381 were appeals, and 9,155 were original proceedings.
- Dispositions of appeals by written opinion totaled 10,560, and appeals disposed without written opinion totaled 4,821 in FY 2006–2007. Dispositions of original proceedings by written opinion totaled 768, and appeals disposed without written opinion totaled 8,387 in FY 2006–2007.
- Of the cases disposed by written opinion in FY 2006–2007, 8,538 were affirmed, 1,168 were reversed, and 323 were dismissed.
- Statewide, 9 percent of Court of Appeal majority opinions were published in FY 2006–2007.

Superior Courts

• Superior court case filings across all case categories totaled 9,458,064, and dispositions totaled 7,886,912 in FY 2006–2007.

Within these aggregate numbers, the following totals in major case categories were recorded.

Civil filings totaled 1,461,111, and civil dispositions totaled 1,286,517 in FY 2006–2007.

2008 COURT STATISTICS REPORT

¹Note that, while family law filings are reported as a separate category in the superior courts, these cases are grouped under the general heading of civil law in the appellate courts.

- Criminal filings totaled 7,817,052, and criminal dispositions totaled 6,446,615 in FY 2006–2007.
- Juvenile filings totaled 149,434, and juvenile dispositions totaled 125,526 in FY 2006–2007.
- Family filings totaled 460,456, and family dispositions totaled 376,144 in FY 2006–2007.
- Appeal filings in the superior courts totaled 4,235, and appeal dispositions in these courts totaled 4,529 in FY 2006–2007.
- Civil unlimited cases reached disposition at the following pace in FY 2006–2007: 68 percent were disposed within 12 months, 85 percent within 18 months, and 92 percent within 24 months. Civil limited cases reached disposition at a somewhat faster pace, with 93 percent disposed within 12 months, 97 percent within 18 months, and 98 percent within 24 months.
- Criminal cases involving felonies reached disposition at the following pace in FY 2006–2007: 57 percent were disposed in less than 30 days, 66 percent were disposed in less than 45 days, 80 percent were disposed in less than 90 days, and 91 percent were disposed in less than 12 months.
- A total of 11,549 jury trials were conducted across the state during FY 2006–2007. This represents about 5.3 trials per judicial position equivalent.

THE CALIFORNIA COURT SYSTEM

The vast majority of cases in the California courts begin in one of the 58 superior, or trial, courts, which reside in each of the state's 58 counties. With facilities in more than 450 locations, these courts hear both civil and criminal cases, as well as family, probate, and juvenile cases. The equivalent of more than 2,000 judicial positions address the full range of cases heard each year by the superior courts. The trial courts report summaries of their case filing counts to the AOC. Those counts are reported here in aggregate form.

The next level of judicial authority within the state's judicial branch resides with the Courts of Appeal. Most of the cases that come before the Courts of Appeal involve the review of a superior court decision that is being contested by a party to the case. The Legislature has divided the state geographically into six appellate districts, each containing a Court of Appeal. Currently, 105 appellate justices preside in nine locations in the state to hear matters brought for review. Totals of Court of Appeal case filings are forwarded to the AOC; these are summarized in the tables that follow.

The Supreme Court sits at the apex of authority in the state's judicial system, and as such it may review decisions of the Courts of Appeal in order to settle important questions of law and ensure that the law is applied uniformly. The Supreme Court has considerable discretion in deciding which decisions to review, but it must review any case in which a trial court has imposed the death penalty. The Supreme Court sends the AOC its annual case filing figures, which are reported here in summary form.

CSR TERMINOLOGY AND COUNTING RULES FOR FILINGS

Technical definitions of most *CSR* terms can be found in the appendixes. Some core definitions are presented here in more detail.

Supreme Court and Courts of Appeal

APPEAL. An appeal is a proceeding undertaken to have a decision reconsidered by bringing it from a lower to a higher court of authority. A notice of appeal is a written notification that is filed with a superior court and is intended to initiate the appeal of a judgment to a higher court. A fully briefed appeal is one in which all briefs have been filed with the court. Dismissal of an appeal involves the termination of a case for reasons other than its merit. An appeal that is awaiting a final decision is said to be pending. A notice of appeal is counted as a new filing.

RECORD OF APPEAL. A record of appeal is the compilation of documents and transcripts associated with a given trial court case that is under review by an appellate court. The record is a component of a new appellate case and as such is not counted separately from the initial appeal.

AUTOMATIC APPEAL. An automatic appeal is the appeal of a death sentence. This type of appeal is unique because it moves directly from a trial court to the Supreme Court without first being reviewed by one of the Courts of Appeal. Like other types of appeals, an automatic appeal is counted as a new filing.

ORIGINAL PROCEEDING. An original proceeding is an action filed and heard for the first time in an appellate court. This action is not an appeal; rather, it is ordinarily a petition for a writ. Examples of original proceedings include a writ of mandamus, which instructs a lower court to perform mandatory duties correctly; a writ of prohibition, or an order that forbids certain actions; and a writ of habeas corpus, which may be issued to bring a party before the court. An original proceeding is counted as a single new filing.

PETITION FOR A WRIT OF HABEAS CORPUS. A petition for the issuance of a writ of habeas corpus is typically filed to contest the legality of a party's imprisonment. A single habeas corpus petition may be filed simultaneously in any superior court and any appellate court. This writ is counted as a new filing.

WRITTEN OPINION. A written opinion is a statement explaining an appellate court's final judgment in a case. The written opinion includes a statement of the legal facts in the case, relevant points of law, and the rationale for the decision. Written opinions may or may not accompany final judgments and are not counted separately from case filings in tracking workload.

CASE REVERSAL. A reversal is the overturning of a lower court's decision by an appellate court. For purposes of tracking workload, case reversals are not counted separately from dispositions because a reversal is simply descriptive of the outcome of the appeal.

Superior Courts

FILING. In the most general sense, a filing is the initiation of a legal action with the court through a carefully prescribed legal procedure. The rules for counting filings are consistent with national standards for statistical reporting and differ according to case type:

- Each filing in a civil case pertains to the complaint or petition that has been submitted to the court for action. A given civil complaint may be brought on behalf of one or more individuals and may name one or more individuals or groups as its object. However, regardless of the number of parties, each civil case is reported as one filing or one disposition.
- Each filing in a criminal case is associated with a single defendant against whom criminal charges
 have been filed. Multiple criminal charges may be brought against the same defendant, however,
 only the single most severe charge against a criminal defendant is counted as a new criminal
 filing. When multiple defendants are charged with a crime, multiple filings are reported.
- Each filing in a juvenile case pertains to a minor who is the subject of a petition made to the court for adjudication. A minor may have an initial filing that brought him or her to the attention of the court and subsequent filings if new petitions or charges are filed over time. This practice continues until termination of the dependency or delinquency by the court or when the minor has reached the legal definition of adulthood. In a single case involving multiple minors, each minor is counted as a separate filing.

DISPOSITION. In a general sense, a disposition may be described as a final settlement or determination in a case. A disposition may occur either before or after a civil or criminal case has been scheduled for trial. A final judgment, a dismissal of a case, and the sentencing of a criminal defendant are all examples of dispositions. In certain case types, however, a disposition may merely signal the beginning of the court's authority over a case. For example, when the petition to appoint a conservator is approved, this disposition results in the court assuming control over that case. Rules for counting and reporting dispositions mirror those for filings, although a case filed in one year may be disposed by the court in a subsequent year.

CALIFORNIA JUDICIAL BRANCH

The California court system serves more than 37 million people—12.5 percent of the total U.S. population—and processed more than 9 million cases in fiscal year 2006-2007 in 450 locations. The judicial branch General Fund budget of more than \$2 billion represents less than 2 percent of the total state General Fund budget. The superior courts have nearly 2,000 judicial officers and more than 19,000 court employees.

THE COURTS

California Supreme Court

Hears oral arguments in San Francisco, Los Angeles, and Sacramento:

 Discretionary authority to review decisions of the Courts of Appeal; direct responsibility for automatic appeals after death penalty judgment (www.courtinfo .ca.gov/courts/supreme/about .htm).

Courts of Appeal

- Six districts, 19 divisions, 9 court locations;
- Reviews the majority of appealable orders or judgments from superior courts (www .courtinfo.ca.gov/courts /courtsofappeal/about.htm).

Superior Courts

- 58 courts, one in each county, with from 1 to 55 branches:
- State and local laws define crimes and specify punishments, and define civil duties and liabilities (www.courtinfo.ca.gov/courts/trial/about.htm).

BRANCH AND ADMINISTRATION POLICY

Judicial Council of California Administrative Office of the Courts

The Judicial Council is the constitutionally created policymaking body of the California courts; its staff agency is the Administrative Office of the Courts (www.courtinfo.ca.gov/courtadmin/jc).

BRANCH AGENCIES

Commission on Judicial Appointments

Confirms gubernatorial appointments to the Supreme Court and appellate courts (www.courtinfo.ca.gov/courtadmin/otheragencies.htm).

Commission on Judicial Performance

Responsible for the censure, removal, retirement, or private admonishment of judges and commissioners. Decisions subject to review by California Supreme Court (www.cjp.ca.gov).

Habeas Corpus Resource Center

Handles state and federal habeas corpus proceedings; provides training, support for private attorneys who take these cases (www.courtinfo.ca.gov/about /abouthcrc.htm)

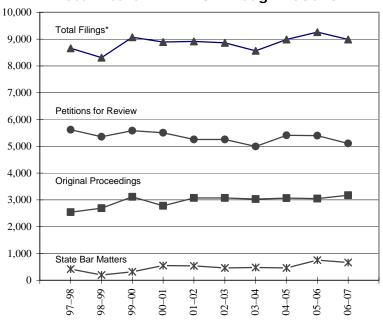
RELATED ORGANIZATION

State Bar of California

Serves the Supreme Court in administrative and disciplinary matters related to attorneys (www.calbar.ca.gov).

Supreme Court

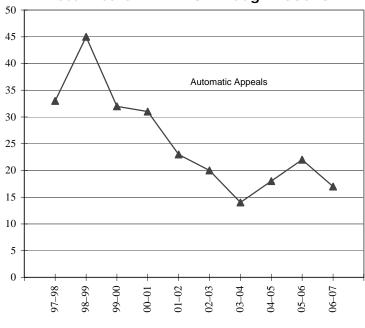
FIGURE 1—Filings Fiscal Years 1997–98 Through 2006–07



SOURCE: TABLE 1

*Includes automatic appeals, habeas corpus related to automatic appeals, petitions for review, original proceedings, and State Bar. Does not include all matters requiring Supreme Court action, such as requests for publication.

FIGURE 2—Automatic Appeals Filed Fiscal Years 1997–98 Through 2006–07



Filings and Dispositions: Summary Fiscal Years 1997–98 Through 2006–07

| Filings | | | | | | |
|-------------|-------|-----------|----------------|---------------|-------------|-----------|
| | | | Habeas related | | | |
| | | Automatic | to automatic | Petitions for | Original | State Bar |
| Fiscal year | Total | appeals | appeals | review | proceedings | matters |
| | (A) | (B) | (C) | (D) | (E) | (F) |
| 2006–07 | 8,988 | 17 | 33 | 5,108 | 3,172 | 658 |
| 2005–06 | 9,261 | 22 | 44 | 5,397 | 3,048 | 750 |
| 2004–05 | 8,990 | 18 | 40 | 5,410 | 3,066 | 456 |
| 2003–04 | 8,564 | 14 | 47 | 4,997 | 3,031 | 475 |
| 2002–03 | 8,862 | 20 | 59 | 5,253 | 3,074 | 456 |
| 2001–02 | 8,917 | 23 | 30 | 5,255 | 3,074 | 535 |
| 2000–01 | 8,891 | 31 | 25 | 5,508 | 2,779 | 548 |
| 1999–00 | 9,071 | 32 | 28 | 5,582 | 3,114 | 315 |
| 1998–99 | 8,310 | 45 | 25 | 5,357 | 2,688 | 195 |
| 1997–98 | 8,660 | 33 | 48 | 5,619 | 2,541 | 419 |

| Dispositions | 3 | | | | | |
|--------------|-------|-----------|----------------|---------------|-------------|-----------|
| | | | Habeas related | | | |
| | | Automatic | to automatic | Petitions for | Original | State Bar |
| Fiscal year | Total | appeals | appeals | review | proceedings | matters |
| | (A) | (B) | (C) | (D) | (E) | (F) |
| 2006–07 | 9,247 | 23 | 31 | 4,930 | 3,566 | 697 |
| 2005–06 | 9,878 | 37 | 33 | 5,591 | 3,422 | 795 |
| 2004–05 | 8,535 | 29 | 36 | 5,135 | 2,849 | 486 |
| 2003–04 | 8,565 | 22 | 35 | 5,149 | 2,836 | 523 |
| 2002–03 | 8,652 | 27 | 27 | 5,260 | 2,865 | 473 |
| 2001–02 | 8,802 | 21 | 17 | 5,446 | 2,719 | 599 |
| 2000–01 | 9,047 | 11 | 27 | 5,772 | 2,645 | 592 |
| 1999–00 | 8,880 | 12 | 19 | 5,473 | 3,116 | 260 |
| 1998–99 | 8,608 | 9 | 36 | 5,487 | 2,793 | 283 |
| 1997–98 | 8,235 | 16 | 35 | 5,611 | 2,180 | 393 |

- (A) Sum of B through F.
- (B) Death penalty cases.
- (C) Includes petitions filed both before the court has issued an opinion in the related automatic appeal and after affirmance.
- (D) Petitions seeking review following Court of Appeal decision in appeals and writs. Detailed breakout is shown in Table 2.
- (E) Original petitions for writs filed directly in Supreme Court. Detailed breakout is shown in Table 3.
- (F) Filings include State Bar Court recommendations for disciplinary action, reports of criminal convictions of attorneys, motions for the admissions of attorneys, requests for rule proposals, and other administrative matters relating to the State Bar. Detailed breakout is shown in Table 4.

| Filings | | | | | | | | |
|-------------|-------|-------|---------|-------|----------|---------|--------|-------|
| | Grand | | Civil | | Criminal | | | |
| Fiscal year | total | Total | Appeals | Writs | Total | Appeals | Habeas | Other |
| | (A) | (B) | (C) | (D) | (E) | (F) | (G) | (H) |
| 2006–07 | 5,108 | 1,392 | 1,148 | 244 | 3,716 | 2,939 | 602 | 175 |
| 2005–06 | 5,397 | 1,520 | 1,228 | 292 | 3,877 | 3,163 | 533 | 181 |
| 2004–05 | 5,410 | 1,540 | 1,206 | 334 | 3,870 | 3,183 | 514 | 173 |
| 2003-04 | 4,997 | 1,519 | 1,157 | 362 | 3,478 | 2,980 | 319 | 179 |
| 2002-03 | 5,253 | 1,732 | 1,311 | 421 | 3,521 | 3,093 | 237 | 191 |
| 2001–02 | 5,255 | 1,691 | 1,263 | 428 | 3,564 | 3,093 | 238 | 233 |
| 2000–01 | 5,508 | 1,671 | 1,210 | 461 | 3,837 | 3,384 | 190 | 263 |
| 1999–00 | 5,582 | 1,859 | 1,332 | 527 | 3,723 | 3,364 | 157 | 202 |
| 1998–99 | 5,357 | 1,794 | 1,265 | 529 | 3,563 | 3,190 | 176 | 197 |
| 1997–98 | 5,619 | 1,903 | 1,345 | 558 | 3,716 | 3,260 | 233 | 223 |

| Dispositions | | | | | | | | |
|--------------|-------|-------|---------|-------|-------|----------|--------|-------|
| | Grand | | Civil | | | Criminal | | |
| Fiscal year | total | Total | Appeals | Writs | Total | Appeals | Habeas | Other |
| | (A) | (B) | (C) | (D) | (E) | (F) | (G) | (H) |
| 2006–07 | 4,930 | 1,436 | 1,186 | 250 | 3,494 | 2,726 | 595 | 173 |
| 2005–06 | 5,591 | 1,565 | 1,263 | 302 | 4,026 | 3,290 | 563 | 173 |
| 2004–05 | 5,135 | 1,480 | 1,142 | 338 | 3,655 | 3,021 | 463 | 171 |
| 2003–04 | 5,149 | 1,586 | 1,202 | 384 | 3,563 | 3,076 | 294 | 193 |
| 2002-03 | 5,260 | 1,743 | 1,329 | 414 | 3,517 | 3,063 | 246 | 208 |
| 2001–02 | 5,446 | 1,745 | 1,274 | 471 | 3,701 | 3,216 | 225 | 260 |
| 2000–01 | 5,772 | 1,800 | 1,309 | 491 | 3,972 | 3,509 | 196 | 267 |
| 1999–00 | 5,473 | 1,802 | 1,297 | 505 | 3,671 | 3,302 | 171 | 198 |
| 1998–99 | 5,487 | 1,877 | 1,307 | 570 | 3,610 | 3,231 | 178 | 201 |
| 1997–98 | 5,611 | 1,947 | 1,378 | 569 | 3,664 | 3,205 | 231 | 228 |

- (A) B+E.
- (B) C+D.
- (C) Cases in which the Court of Appeal case was a civil appeal.
- (D) Cases in which the Court of Appeal case was a civil original proceeding.
- (E) F + G + H.
- (F) Cases in which the Court of Appeal case was a criminal appeal.
- (G) Cases in which the Court of Appeal case was a petition for writ of habeas corpus.
- (H) Cases in which the Court of Appeal case was a criminal original proceeding other than a petition for writ of habeas corpus.

Filings and Dispositions: Original Proceedings Fiscal Years 1997–98 Through 2006–07

| Filings | | | | | | | | | |
|-------------|-------|-------|-----|-----|-------|-------|----------|-------|--|
| | Grand | | Civ | ⁄il | | | Criminal | | |
| Fiscal year | total | Total | PUC | Bar | Other | Total | Habeas | Other | |
| | (A) | (B) | (C) | (D) | (E) | (F) | (G) | (H) | |
| 2006–07 | 3,172 | 256 | 4 | _ | 252 | 2,916 | 2,782 | 134 | |
| 2005–06 | 3,050 | 211 | 4 | _ | 207 | 2,839 | 2,740 | 99 | |
| 2004–05 | 3,068 | 133 | 2 | _ | 131 | 2,935 | 2,851 | 84 | |
| 2003–04 | 3,031 | 227 | 8 | _ | 219 | 2,804 | 2,748 | 56 | |
| 2002–03 | 3,074 | 270 | 5 | _ | 265 | 2,804 | 2,752 | 52 | |
| 2001–02 | 3,074 | 228 | 10 | - | 218 | 2,846 | 2,775 | 71 | |
| 2000–01 | 2,779 | 167 | 0 | - | 167 | 2,612 | 2,545 | 67 | |
| 1999–00 | 3,114 | 332 | 0 | 179 | 153 | 2,782 | 2,687 | 95 | |
| 1998–99 | 2,688 | 250 | 8 | 132 | 110 | 2,438 | 2,362 | 76 | |
| 1997–98 | 2,541 | 317 | 2 | 183 | 132 | 2,224 | 2,152 | 72 | |

| Dispositions | | | | | | | | |
|--------------|-------|-------|-----|-----|-------|-------|----------|-------|
| | Grand | | Ci | vil | | | Criminal | |
| Fiscal year | total | Total | PUC | Bar | Other | Total | Habeas | Other |
| | (A) | (B) | (C) | (D) | (E) | (F) | (G) | (H) |
| 2006–07 | 3,566 | 247 | 3 | _ | 244 | 3,319 | 3,188 | 131 |
| 2005–06 | 3,424 | 221 | 4 | _ | 217 | 3,203 | 3,105 | 98 |
| 2004–05 | 2,851 | 138 | 4 | _ | 134 | 2,713 | 2,639 | 74 |
| 2003-04 | 2,836 | 302 | 10 | _ | 292 | 2,534 | 2,470 | 64 |
| 2002-03 | 2,865 | 249 | 4 | _ | 245 | 2,616 | 2,566 | 50 |
| 2001–02 | 2,719 | 180 | 10 | _ | 170 | 2,539 | 2,465 | 74 |
| 2000–01 | 2,645 | 147 | 1 | _ | 146 | 2,498 | 2,425 | 73 |
| 1999–00 | 3,116 | 317 | 0 | 164 | 153 | 2,799 | 2,708 | 91 |
| 1998–99 | 2,793 | 252 | 8 | 132 | 112 | 2,541 | 2,462 | 79 |
| 1997–98 | 2,180 | 297 | 3 | 184 | 110 | 1,883 | 1,824 | 59 |

- (A) B + F.
- (B) C + D + E.
- (C) Petitions for review of Public Utility Commission matters originally filed in the Courts of Appeal are reflected in Table 2 column D
- (D) Administrative State Bar matters, the majority of which are voluntary resignations from the bar. Beginning with fiscal year 2000–01, State Bar matters are detailed separately in Table 4.
- (E) Includes original writ petitions, questions of state law referred by federal courts, accusations against attorneys, and petitions pertaining to Commission on Judicial Performance proceedings.
- (F) G+H.
- (G) Petitions for writs of habeas corpus filed in the Supreme Court's original jurisdiction, not including filings related to automatic appeals.
- (H) Primarily petitions for writ of mandate and/or prohibition.

| | | | State | Bar | | | Rule |
|-------------|-------|-----------|------------|-------|---------------|-------------|----------|
| Fiscal year | Total | Admission | Discipline | Other | Reinstatement | Resignation | Proposal |
| | (A) | (B) | (C) | (D) | (E) | (F) | (G) |
| 2006–07 | 658 | 3 | 203 | 8 | 1 | 441 | 2 |
| 2005–06 | 750 | 1 | 226 | 1 | 4 | 516 | 2 |
| 2004–05 | 455 | 3 | 278 | 4 | 7 | 161 | 2 |
| 2003–04 | 473 | 4 | 274 | 4 | 8 | 182 | 1 |
| 2002–03 | 456 | 0 | 265 | 4 | 5 | 182 | C |
| 2001–02 | 534 | 2 | 311 | 1 | 5 | 213 | 2 |
| 2000–01 | 547 | 2 | 322 | 2 | 5 | 215 | 1 |

| Attorney Disciplinary Proceedings Filed | | | | | | | | | |
|---|-------|------------------|-----------------|-------------------|--------------|---------------|--|--|--|
| | | | | | Resignations | | | | |
| | | State Bar | | | while | | | | |
| | | recommendations | State Bar | State Bar filings | disciplinary | | | | |
| | | of suspension or | recommendations | without specific | proceedings | Petitions for | | | |
| Fiscal year | Total | probation | of disbarment | recommendation | pending | reinstatement | | | |
| | (H) | (1) | (J) | (K) | (L) | (M) | | | |
| | | | | _ | _ | | | | |
| 1999–00 | 315 | 236 | 69 | 2 | 7 | 1 | | | |
| 1998–99 | 195 | 153 | 38 | 3 | 1 | 0 | | | |
| 1997–98 | 419 | 342 | 71 | 2 | 3 | 1 | | | |

Row Key:

- (A) Sum of B through G. Filings include State Bar Court recommendations for disciplinary action, reports of criminal convictions of attorneys, motions for the admissions of attorneys, requests for rule proposals, and other administrative matters relating to the State Bar.
- (H) Sum of I through M.

Note:

^{*}The tabulation of State Bar matters was revised in 2000-01.

| | | Actions taken on petitions for review | | | | | |
|-----------------------------------|----------|---------------------------------------|---------|----------|-------------|--------|------------|
| | | | | | Granted | | |
| | | | | Granted | and | | Percentage |
| | Disposed | Total | Granted | and held | transferred | Denied | granted |
| | (A) | (B) | (C) | (D) | (E) | (F) | (G) |
| | | | | | | | |
| Total | 4,930 | 4,991 | 92 | 252 | 38 | 4,609 | 8% |
| | | | | | | | |
| Total civil | 1,436 | 1,349 | 51 | 20 | 8 | 1,270 | 6% |
| Civil appeals | 1,186 | 1,119 | 45 | 15 | 3 | 1,056 | 6% |
| Civil writs | 250 | 230 | 6 | 5 | 5 | 214 | 7% |
| | | | | | | | |
| Total criminal | 3,494 | 3,642 | 41 | 232 | 30 | 3,339 | 8% |
| Criminal appeals | 2,726 | 2,894 | 36 | 230 | 9 | 2,619 | 10% |
| Criminal writs (excluding habeas) | 173 | 167 | 4 | 2 | 11 | 150 | 10% |
| Habeas | 595 | 581 | 1 | 0 | 10 | 570 | 2% |

- (A) From Table 2.
- (B) Sum of C through F. (Administrative dispositions are not included in this table.)
- (G) (C + D + E) / B.

Fiscal Years 1997-98 Through 2006-07

| | | Petitions for review* | | | Original proceedings | | | |
|-------------|---------------------|-----------------------|-----------------|--------------------|----------------------|-------------------|-------------------|------------------|
| | ŀ | | | | | Alternative writs | | |
| | Written | | Granted | and | | Percentage | | _ |
| Fiscal year | opinions <i>(A)</i> | Granted (B) | and held (C) | transferred (D) | Denied <i>(E)</i> | granted (F) | show cause (G) | dispositions (H) |
| 2006–07 | 113 | 92 | 252 | 38 | 4,609 | 8% | 11 | 3,552 |
| 2005–06 | 125 | 85 | 60 | 42 | 5,226 | 3% | 13 | 3,414 |
| 2004–05 | 125 | 101 | 133 | 33 | 4,847 | 5% | 9 | 2,837 |
| 2003–04 | 108 | 95 | 48 | 23 | 4,750 | 3% | 7 | 2,826 |
| 2002–03 | 123 | 118 | 66 | 35 | 4,878 | 4% | 17 | 2,849 |
| 2001–02 | 101 | 136 | 74 | 24 | 5,064 | 4% | 18 | 2,703 |
| 2000–01 | 103 | 83 | 63 | 38 | 5,257 | 3% | 9 | 2,640 |
| 1999–00 | 124 | 84 | 92 | 32 | 5,248 | 4% | 7 | 3,104 |
| 1998–99 | 88 | 98 | 98 | 25 | 5,197 | 4% | 4 | 2,793 |
| 1997–98 | 97 | 97 | 89 | 25 | 5,444 | 4% | 4 | 2,180 |

Column Key:

Note:

⁽F) (B+C+D)/(B+C+D+E).

⁽H) Original proceedings disposed of without an alternative writ or order to show cause, e.g., denials and administrative transfers to the Court of Appeal.

^{*}The Supreme Court's exercise of its discretion to grant or deny petitions for review constitutes a significant part of its workload.

| | Motions denied or | Rehe | arings | Routine and miscellaneous | Executive clemency |
|-------------|----------------------|---------|--------|---------------------------|--------------------|
| Fiscal year | granted | Granted | Denied | orders | applications |
| ,, | (A) | (B) | (C) | (D) | (E) |
| 2006-07 | 138 | 1 | 50 | 7,012 | 1 |
| 2005–06 | 142 | 1 | 61 | 7,312 | 1 |
| 2004–05 | 130 | 1 | 57 | 7,105 | 0 |
| 2003–04 | 121 | 2 | 55 | 6,980 | 1 |
| 2002-03 | 96 | 2 | 48 | 6,885 | 0 |
| 2001–02 | 88 | 2 | 45 | 6,629 | 0 |
| 2000–01 | 90 | 3 | 42 | 6,344 | 0 |
| 1999–00 | 81 | 2 | 39 | 6,012 | 0 |
| 1998–99 | 75 | 1 | 36 | 5,846 | 0 |
| 1997–98 | 69 | 1 | 34 | 5,439 | 0 |

- (A) Excludes granted motions to dismiss that are reported under appeals.(E) See Cal. Const., art. V, § 8.

Court of Appeal Opinions Ordered Depublished by the Supreme Court

Supreme Court Table 8

Fiscal Years 1987-88 Through 2006-07

| Fiscal year | Depublished Opinions |
|--------------|----------------------|
| l local year | (A) |
| 2006–07 | 19 |
| 2005–06 | 17 |
| 2004–05 | 17 |
| 2003–04 | 21 |
| 2002-03 | 17 |
| 2001–02 | 23 |
| 2000–01 | 29 |
| 1999–00 | 36 |
| 1998–99 | 55 |
| 1997–98 | 57 |
| 1996–97 | 68 |
| 1995–96 | 63 |
| 1994–95 | 70 |
| 1993–94 | 69 |
| 1992–93 | 109 |
| 1991–92 | 111 |
| 1990–91 | 104 |
| 1989–90 | 111 |
| 1988–89 | 141 |
| 1987–88 | 140 |

Column Key:

(A) Depublished opinions are Court of Appeal opinions that the Court of Appeal has certified for publication but that the Supreme Court, acting under its constitutional power over opinion publication (Cal. Const., art. VI, § 14), orders not published in the Official Reports, and that may be cited or relied on only in limited circumstances (see Cal. Rules of Court, rule 8.1115(b)). For information on the total numbers of published and unpublished opinions issued by the Courts of Appeal, see Tables 9 and 14 in the Courts of Appeal section.

Capital Cases in Which the Record Was Not Certified for Completeness Within 90 Days, and for Accuracy Within 120 Days

Supreme Court Table 9

Fiscal Year 2006-07

In the following cases, the record was not certified for completeness within **90 days**. (See Penal Code, § 190.8(d).)

| County | Supreme Court case number | Name | Superior court case number | Sentence date |
|--------------|---------------------------|---|----------------------------|------------------|
| Contra Costa | S148863 | Frazier, Robert Ward | 5-041700-6 | 12/15/06 |
| Los Angeles | S152463 | Hill, Ivan J. | KA064034 | 03/21/07 |
| Riverside | S146528 | Snyder, Janeen Marie and Thornton, Michael Forrest | RIF096758 | 09/07/06 |
| Sacramento | S149039 | Aguayo, Joseph Moreno | 03F03768 | 12/21/06 |
| Stanislaus | S143743 | Mendoza, Huber Joel | 1034046 | 05/18/06 |
| Tulare | S142959 | Young, Donald and Young, Timothy | VCF92248 | 04/19/06 |

The Supreme Court granted extensions of time in the following cases:

People v. Young and Young, S142959 (Superior Court of Tulare County, No. 92248)

The court granted the superior court clerk's second request for extension of time to complete the clerk's transcript on appeal. The clerk's and reporter's transcripts combined exceed 10,000 pages.

People v. Frazier, S148863 (Superior Court of Contra Costa County, No. 5-041700-6) The court granted the superior court clerk's request for extension of time to complete the clerk's transcript on appeal. The clerk's transcript exceeds 10,000 pages.

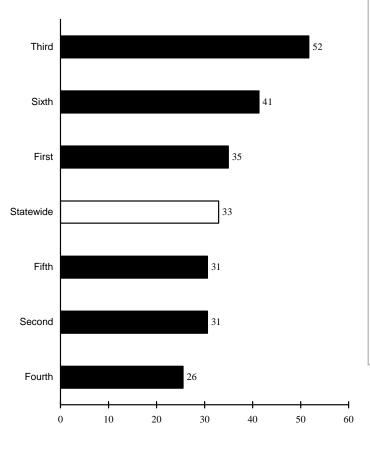
In the following cases, the record was not certified for accuracy within **120 days**. (See Penal Code, § 190.8 (g).)

| County | Supreme Court case number | Name | Superior court case number | Sentence date |
|--------|---------------------------|------|----------------------------|------------------|
| | | | | |

There are no cases to report.

(III) Courts of Appeal

FIGURE 1—Ratio of Pending Fully Briefed Appeals per 100 Appeals Disposed of by Written Opinion for Appeals Pending as of June 30, 2007, and Disposed of in Fiscal Year 2006–07



SOURCE: TABLE 1 100 x (C/E)

Figure 1

- This ratio is a measure of pending workload as well as judicial productivity and is an estimate of the time a court needs to dispose of pending fully briefed appeals. A ratio of 100 is equivalent to one year, 50 is equivalent to six months, and so forth. The estimate is based on the assumption that the court will decide the same number of appeals in 2007–08 as in 2006–07.
- The Fourth District had 26 fully briefed appeals per 100 appeals disposed of by opinion in 2006–07, the lowest ratio among the six appellate districts. Given the assumption just noted, it would take three months for the court to dispose of its pending fully briefed appeals.
- The Third District had 52 pending fully briefed appeals per 100 appeals disposed of by opinion, the highest ratio among the six appellate districts.
- The statewide average increased from 30 in 2005–06 to 33 in 2006–07.

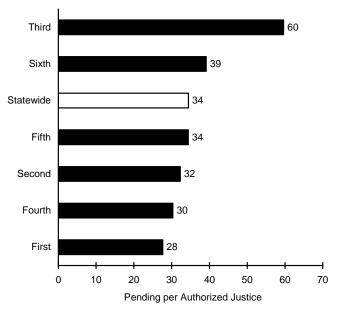
Figure 2

- The Third District reported the highest number of pending fully briefed appeals per authorized justice, 60.
- The First District reported the lowest number of pending fully briefed appeals per authorized justice, 28.

Figure 3

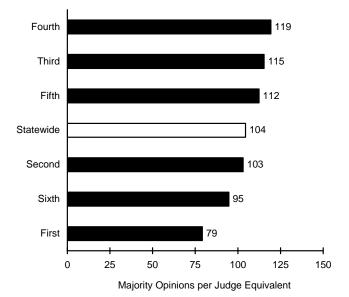
- "Judge equivalent" refers to the number of authorized justices—adjusted for judicial vacancies, assistance given to other courts, and judicial assistance received.
- The statewide average opinions per judge equivalent were 104 in 2006–07, compared to 113 in 2005–06.
- The Fourth District reported the highest rate, 119 opinions per judge equivalent— 14 percent higher than the statewide average.
- The First District reported the lowest opinion rate, 79 per judge equivalent. However, the First District had the lowest number of pending fully briefed appeals per authorized justice. The lower disposition rate may reflect that fewer cases are available for the justices.
- Beyond an optimum number of opinions (not yet identified), high rates of disposition indicate overload and a need for additional judgeships.

FIGURE 2—Pending Fully Briefed Appeals per Authorized Justice as of June 30, 2007



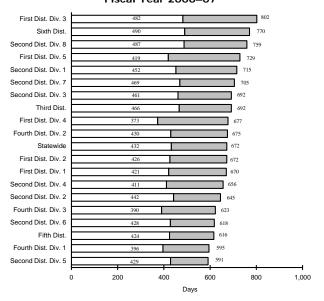
SOURCE: TABLE 1 C/A

FIGURE 3—Majority Opinions per Judge Equivalent Appeals and Original Proceedings Fiscal Year 2006–07



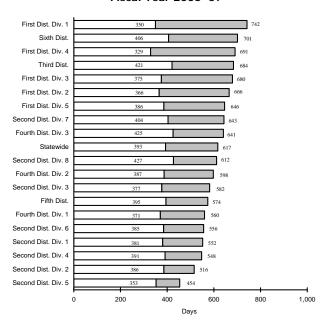
SOURCE: TABLE 1 (F+G)/B

FIGURE 4A—Time (in Days) From Notice of Appeal to Filing of Opinion for Civil Appeals Median and 90th Percentile Fiscal Year 2006–07



SOURCES: TABLES 7, 8 column A

FIGURE 4B—Time (in Days) From Notice of Appeal to Filing of Opinion for Criminal Appeals Median and 90th Percentile Fiscal Year 2006–07



SOURCES: TABLES 7, 8 column B

Figure 4A

- The white portions of the bars represent the medians. The entire length of each bar (white and gray portions) represents the 90th percentile. "Median time" refers to the value at which half of the cases fall above and half below. The 90th percentile time is the value at which 10 percent of the cases fall above and 90 percent fall below.
- The statewide median time from appeal to filing of opinion for civil appeals was 432 days in 2006–07, compared to 431 days in 2005–06; the statewide 90th percentile time was 672 days in 2006–07 compared to 680 days 2005–06.
- Division Three of the First District reported 802 days, the longest 90th percentile time from notice of appeal to filing of opinion for civil appeals disposed of in 2006–07.
- Division Five of the Second District had the shortest 90th percentile time for civil appeals, 591 days.

Figure 4B

- The statewide median time from appeal to filing of opinion for criminal appeals was 393 days in 2006–07, compared to 386 days in 2005–06; the statewide 90th percentile time was 617 days in 2006–07, compared to 625 days in 2005–06.
- Division One of the First District had the longest 90th percentile time from notice of appeal to filing of opinion for criminal appeals, 742 days.
- Division Five of the Second District had the shortest 90th percentile time for criminal appeals, 454 days.

| | Number of | Full-time | Pending | Appeals | Appeals | Majority | opinions |
|-----------|------------|-------------|---------------|---------------|-----------------|----------|-------------|
| | authorized | judge | fully briefed | becoming | disposed of by | | Original |
| District | justices | equivalents | appeals | fully briefed | written opinion | Appeals | proceedings |
| | (A) | (B) | (C) | (D) | (E) | (F) | (G) |
| | | | | | | | |
| Statewide | 105 | 105.1 | 3,617 | 10,427 | 10,560 | 10,304 | 678 |
| | | | | | | | |
| First | 20 | 20.0 | 553 | 1,430 | 1,602 | 1,482 | 100 |
| Second | 32 | 32.7 | 1,032 | 3,286 | 3,199 | 3,170 | 202 |
| Third | 11 | 11.0 | 656 | 1,180 | 1,257 | 1,229 | 40 |
| Fourth | 25 | 24.9 | 758 | 2,904 | 2,845 | 2,791 | 181 |
| Fifth | 10 | 10.0 | 344 | 992 | 1,013 | 999 | 125 |
| Sixth | 7 | 7.0 | 274 | 635 | 644 | 633 | 30 |

- (A) Authorized justices as of June 30, 2007. Does not include assistance received through assignments.
- (B) "Full-time judge equivalents" includes a court's regular number of judges, plus 60 percent of the time reported for judges assigned to the court (translated into full-time positions), minus the time reported for the assignments of the court's regular members to another court and for unfilled vacancies (translated into full-time positions).
- (C) Appeals argued, calendared, or ready as of June 30, 2007.
- (D) The total number of appeals that became fully briefed during fiscal year 2006–07.
- (E) Appeals disposed of by opinion during fiscal year 2006–07. Includes appeals filed prior to fiscal year 2006–07.
- (F) The number of written opinions that decided appeals. One opinion may have decided more than one appeal.
- (G) The number of written opinions that decided original proceedings. One opinion may have decided more than one case.

FIGURE 5—Caseload Comparison per Authorized Justice Fiscal Year 2006–07

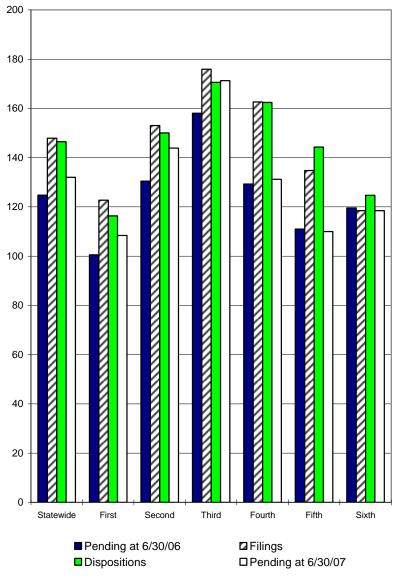


Figure 5

- Depicts the change in courts' inventories of appeals per authorized justice—by showing pending cases as of June 30, 2006; new filings; pending dispositions; and pending cases as of June 30, 2007.
- Compares filings, dispositions, and pending cases among courts and shows the relationship of pending cases to filings and dispositions within individual courts.
- The Third District had the highest level of pending appeals per justice as of June 30, 2007—30 percent higher than the statewide average.
- The Third District had the highest levels of filings and dispositions per justice in 2006–07. Filings per justice in the Third District were 19 percent higher than the statewide average, and dispositions per justice were 16 percent higher than the statewide average.
- The Sixth District had the lowest levels of filings, and the First District had the lowest levels of dispositions and pending appeals per justice.
- The statewide average of pending appeals per justice was 125 as of June 30, 2006, and 132 as of June 30, 2007—an increase of 6 percent.

SOURCE: TABLE 2

| | | | Total appeals | | |
|-----------|-----------------|------------------|----------------|-----------------|---------------------|
| | Pending appeals | Notices filed in | disposed of in | Pending appeals | Number of |
| District | as of 6/30/06 | FY 2006-07 | FY 2006-07 | as of 6/30/07 | authorized justices |
| | (A) | (B) | (C) | (D) | (E) |
| Statewide | 12 101 | 15 527 | 15 201 | 12 062 | 105 |
| Statewide | 13,101 | 15,527 | 15,381 | 13,862 | 100 |
| First | 2,010 | 2,454 | 2,327 | 2,167 | 20 |
| Second | 4,174 | 4,896 | 4,801 | 4,603 | 32 |
| Third | 1,738 | 1,935 | 1,876 | 1,884 | 11 |
| Fourth | 3,232 | 4,065 | 4,061 | 3,279 | 25 |
| Fifth | 1,110 | 1,348 | 1,443 | 1,100 | 10 |
| Sixth | 837 | 829 | 873 | 829 | 7 |

- (A), (B) Includes appeals for which the record has not been filed.
- (D) Includes appeals for which the record has not been filed. Column D should equal A + B C. Discrepancies may be caused by data entry problems in any of the four data elements.
- (E) Authorized justices as of June 30, 2007.

Courts of Appeal

FIGURE 6—Record of Appeal Filings in All Districts Fiscal Years 1997-98 Through 2006-07

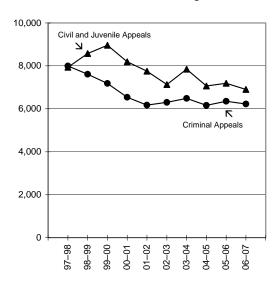


FIGURE 7—Original Proceeding Filings in All Districts Fiscal Years 1997–98 Through 2006–07

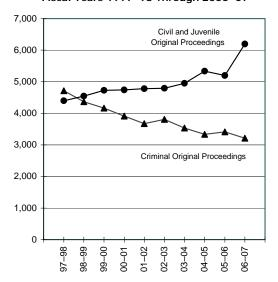


FIGURE 8—Record of Appeal Filings in the First District Fiscal Years 1997–98 Through 2006–07

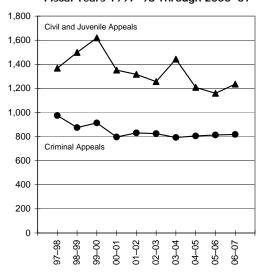


FIGURE 9—Record of Appeal Filings in the Second District Fiscal Years 1997–98 Through 2006–07

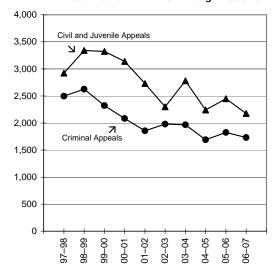


FIGURE 10—Record of Appeal Filings in the Third District Fiscal Years 1997–98 Through 2006–07

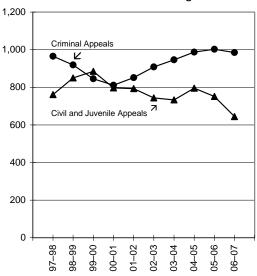


FIGURE 11—Record of Appeal Filings in the Fourth District Fiscal Years 1997–98 Through 2006–07

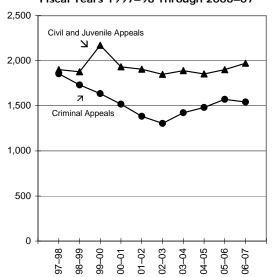


FIGURE 12—Record of Appeal Filings in the Fifth District Fiscal Years 1997–98 Through 2006–07

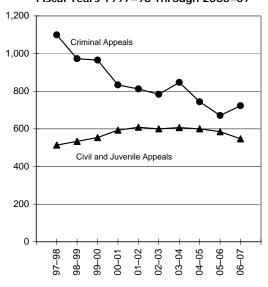
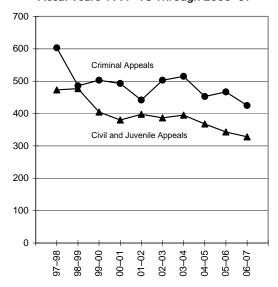


FIGURE 13—Record of Appeal Filings in the Sixth District Fiscal Years 1997–98 Through 2006–07



| | | Contested | d matters | Records | of appeal | Original pr | oceedings |
|-------------|------------|-----------|------------|---------|------------|-------------|------------|
| | | | Per | | Per | | Per |
| | Authorized | | authorized | | authorized | | authorized |
| Fiscal year | justices | Total | justice | Total | justice | Total | justice |
| | (A) | (B) | (C) | (D) | (E) | (F) | (G) |
| | | | | | | | |
| 2006–07 | 105 | 22,532 | 215 | 13,125 | 125 | 9,407 | 90 |
| 2005–06 | 105 | 22,150 | 211 | 13,539 | 129 | 8,611 | 82 |
| 2004–05 | 105 | 21,901 | 209 | 13,227 | 126 | 8,674 | 83 |
| 2003-04 | 105 | 22,824 | 217 | 14,340 | 137 | 8,484 | 81 |
| 2002-03 | 105 | 22,043 | 210 | 13,437 | 128 | 8,606 | 82 |
| 2001–02 | 105 | 22,379 | 213 | 13,925 | 133 | 8,454 | 81 |
| 2000–01 | 105 | 23,382 | 223 | 14,728 | 140 | 8,654 | 82 |
| 1999–00 | 93 | 25,038 | 269 | 16,143 | 174 | 8,895 | 96 |
| 1998–99 | 93 | 25,101 | 270 | 16,186 | 174 | 8,915 | 96 |
| 1997–98 | 93 | 25,047 | 269 | 15,931 | 171 | 9,116 | 98 |

- (C) B/A.
- (E) D/A. (G) F/A.

⁽B) D + F. "Total contested matters" means all appeals and original proceedings; it excludes motions to dismiss on clerk's certificate, rehearings, and miscellaneous orders, which do not significantly add to the court's workload.

| | Total | | | | | | | | |
|-------------|-----------|--------|--------------|--------------|----------|-------|--------------|-----------|----------|
| | contested | | Records of a | appeal filed | | | Original pro | oceedings | |
| Fiscal year | matters | Total | Civil | Criminal | Juvenile | Total | Civil | Criminal | Juvenile |
| | (A) | (B) | (C) | (D) | (E) | (F) | (G) | (H) | (1) |
| | | | | | | | | | |
| 2006–07 | 22,532 | 13,125 | 4,262 | 6,224 | 2,639 | 9,407 | 2,488 | 6,195 | 724 |
| 2005-06 | 22,150 | 13,539 | 4,501 | 6,351 | 2,687 | 8,611 | 2,633 | 5,197 | 781 |
| 2004–05 | 21,901 | 13,227 | 4,566 | 6,162 | 2,499 | 8,674 | 2,517 | 5,339 | 818 |
| 2003-04 | 22,824 | 14,340 | 5,211 | 6,490 | 2,639 | 8,484 | 2,692 | 4,950 | 842 |
| 2002-03 | 22,043 | 13,437 | 4,780 | 6,303 | 2,354 | 8,606 | 3,000 | 4,796 | 810 |
| 2001–02 | 22,379 | 13,925 | 5,238 | 6,175 | 2,512 | 8,454 | 2,881 | 4,779 | 794 |
| 2000-01 | 23,382 | 14,728 | 5,566 | 6,536 | 2,626 | 8,654 | 3,096 | 4,741 | 817 |
| 1999–00 | 25,038 | 16,143 | 6,272 | 7,185 | 2,686 | 8,895 | 3,374 | 4,731 | 790 |
| 1998–99 | 25,101 | 16,186 | 6,172 | 7,611 | 2,403 | 8,915 | 3,595 | 4,548 | 772 |
| 1997–98 | 25,047 | 15,931 | 5,858 | 7,993 | 2,080 | 9,116 | 4,006 | 4,399 | 711 |

| | | Notices of | appeal filed | |
|-------------|--------|------------|--------------|----------|
| | | | | |
| Fiscal year | Total | Civil | Criminal | Juvenile |
| | (J) | (K) | (L) | (M) |
| | | | | |
| 2006–07 | 15,527 | 6,116 | 6,508 | 2,903 |
| 2005-06 | 15,249 | 6,018 | 6,516 | 2,715 |
| 2004–05 | 15,080 | 6,142 | 6,312 | 2,626 |
| 2003-04 | 15,812 | 6,484 | 6,625 | 2,703 |
| 2002-03 | 15,891 | 6,917 | 6,493 | 2,481 |
| 2001–02 | 15,842 | 6,850 | 6,361 | 2,631 |
| 2000-01 | 16,289 | 6,843 | 6,776 | 2,670 |
| 1999–00 | 17,815 | 7,473 | 7,500 | 2,842 |
| 1998–99 | 18,091 | 7,866 | 7,791 | 2,434 |
| 1997–98 | 18,972 | 8,256 | 8,513 | 2,203 |

⁽A) B+F. "Total contested matters" means all appeals and original proceedings; it excludes motions to dismiss on clerk's certificate, rehearings, and miscellaneous orders, which do not significantly add to the court's workload.

⁽J) K + L + M. Includes only one notice of appeal per case.

| | | | | Appeals | | Original pr | oceedings |
|-------------|--------------|--------------|---------|--------------|--------------|-------------|-----------|
| | | Total | | | | | |
| | | dispositions | Ву | Without | Without | Ву | |
| | Total | by written | written | opinion, | opinion, no | written | Without |
| Fiscal year | dispositions | opinion | opinion | record filed | record filed | opinion | opinion |
| | (A) | (B) | (C) | (D) | (E) | (F) | (G) |
| 2006–07 | 24,536 | 11,328 | 10,560 | 2,897 | 1,924 | 768 | 8,387 |
| 2005-06 | 24,084 | 11,615 | 10,890 | 2,978 | 1,825 | 725 | 7,666 |
| 2004-05 | 24,358 | 11,747 | 10,975 | 3,072 | 1,809 | 772 | 7,730 |
| 2003-04 | 24,952 | 11,992 | 11,201 | 3,311 | 2,127 | 791 | 7,522 |
| 2002-03 | 25,175 | 12,543 | 11,719 | 3,074 | 1,975 | 824 | 7,583 |
| 2001-02 | 25,465 | 12,629 | 11,842 | 3,096 | 2,179 | 787 | 7,561 |
| 2000-01 | 27,376 | 13,383 | 12,536 | 3,461 | 2,283 | 847 | 8,249 |
| 1999–00 | 28,203 | 13,890 | 12,912 | 3,317 | 2,508 | 978 | 8,488 |
| 1998–99 | 28,363 | 13,701 | 12,794 | 3,454 | 2,693 | 907 | 8,515 |
| 1997–98 | 28,750 | 14,238 | 13,257 | 3,356 | 2,641 | 981 | 8,515 |

(A) Sum of C through G. (B) C + F.

Appeals Terminated by Written Opinion Fiscal Years 2004–05 Through 2006–07

Courts of Appeal Table 6

| | Total | cases | | | Affirn | nance | | | Reve | ersed | Dism | issed |
|-------------------------|-----------|-------------------|-----------|------------|--------|---------|---------|------------|--------|---------|--------|---------|
| | | | To | tal | F | ull | With mo | dification | | | | |
| Fiscal year | Number | Percent | Number | Percent | Number | Percent | Number | Percent | Number | Percent | Number | Percent |
| • | (A) | (B) | (C) | (D) | (E) | (F) | (G) | (H) | (1) | (J) | (K) | (L) |
| | | . , , | | . , | | | . , , | . , , | , | , | . , | . , |
| Total appe | als | | | | | | | | | | | |
| 2006–07 | 10,029 | 100% | 8,538 | 85% | 6,968 | 69% | 1,570 | 16% | 1,168 | 12% | 323 | 3% |
| 2005–06 | 9,371 | 100% | 8,024 | 86% | 6,622 | 71% | 1,402 | 15% | 1,057 | 11% | 290 | 3% |
| 2004–05 | 10,611 | 100% | 9,151 | 86% | 7,464 | 70% | 1,687 | 16% | 1,198 | 11% | 262 | 2% |
| Criminal a | ppeals b | v defend | ants | | | | | | | | | |
| 2006–07 | 4,792 | 100% | 4,428 | 92% | 3,428 | 72% | 1,000 | 21% | 273 | 6% | 91 | 2% |
| 2005–06 | 4,585 | 100% | 4,269 | 93% | 3,435 | 75% | 834 | 18% | 250 | 5% | 66 | 1% |
| 2004–05 | 5,243 | 100% | 4,901 | 93% | 3,817 | 73% | 1,084 | 21% | 280 | 5% | 62 | 1% |
| Criminal a | nneals h | v nrosec | ution | | | | | | | | | |
| 2006–07 | 130 | | 66 | 51% | 53 | 41% | 13 | 10% | 58 | 45% | 6 | 5% |
| 2005–06 | 113 | | 75 | 66% | 62 | 55% | 13 | 12% | 36 | 32% | 2 | 2% |
| 2004–05 | 108 | | 74 | 69% | 67 | 62% | | 6% | 32 | 30% | 2 | 2% |
| Civil appea | ıls | | | | | | | | | | | |
| 2006–07 | 3,185 | 100% | 2,438 | 77% | 2,106 | 66% | 332 | 10% | 639 | 20% | 108 | 3% |
| 2005–06 | 3,030 | | 2,308 | 76% | 2,002 | 66% | 306 | 10% | 615 | 20% | 107 | 4% |
| 2004–05 | 3,491 | 100% | 2,680 | | 2,306 | | 374 | 11% | 732 | 21% | 79 | 2% |
| Juvenile a _l | angale (e | riminal v | /iolation | \ a | | | | | | | | |
| 2006–07 | 599 | | 561 | 94% | 401 | 67% | 160 | 27% | 34 | 6% | 4 | 1% |
| 2005-06 | 594 | | 541 | 91% | 355 | 60% | 186 | 31% | 45 | 8% | 8 | 1% |
| 2004–05 | 596 | | 536 | 90% | 387 | 65% | 149 | 25% | 54 | 9% | 6 | 1% |
| | | | | | | | | | | | | |
| Other juve | nile appe | eals ^b | | | | | | | | | | |
| 2006–07 | 1,323 | | 1045 | 79% | 980 | | | 5% | 164 | 12% | 114 | 9% |
| 2005–06 | 1,049 | 100% | 831 | 79% | 768 | 73% | 63 | 6% | 111 | 11% | 107 | 10% |
| 2004–05 | 1,173 | 100% | 960 | 82% | 887 | 76% | 73 | 6% | 100 | 9% | 113 | 10% |

Column Key:

- (A) C + I + K. Total does not match that in column E of Table 1 because of missing data. Percentages are calculated based on totals shown in column A.
- (B) D + J + L. Components may not add to total because of rounding.

Notes:

^a Juvenile appeals filed under Welf. & Inst. Code, § 602, alleging violation of a criminal statute.

b Juvenile appeals filed under Welf. & Inst. Code, § 300 or § 601. These cases do not involve violations of criminal statutes.

Time to Filing of Opinion Median Time (50th Percentile), in Days Fiscal Year 2006–07

| | | tice of appeal | | | Fully briefed | |
|-----------------|-------|-----------------|----------|-------|-------------------|----------|
| | | ling of opinion | | | filing of opinion | |
| Court | Civil | Criminal | Juvenile | Civil | Criminal | Juvenile |
| | (A) | (B) | (C) | (D) | (E) | (F) |
| Statewide | 432 | 393 | 233 | 127 | 106 | 63 |
| First District | 422 | 366 | 273 | 143 | 98 | 67 |
| Division 1 | 421 | 350 | 278 | 127 | 81 | 65 |
| Division 2 | 426 | 366 | 282 | 154 | 134 | 75 |
| Division 3 | 482 | 375 | 269 | 166 | 96 | 69 |
| Division 4 | 373 | 329 | 250 | 124 | 56 | 50 |
| Division 5 | 419 | 386 | 298 | 147 | 115 | 82 |
| Second District | 447 | 385 | 262 | 97 | 76 | 70 |
| Division 1 | 452 | 381 | 257 | 98 | 61 | 54 |
| Division 2 | 442 | 386 | 278 | 91 | 76 | 69 |
| Division 3 | 461 | 377 | 251 | 114 | 83 | 90 |
| Division 4 | 411 | 391 | 268 | 83 | 85 | 81 |
| Division 5 | 429 | 353 | 230 | 89 | 69 | 57 |
| Division 6 | 428 | 385 | 221 | 88 | 67 | 58 |
| Division 7 | 469 | 404 | 271 | 98 | 85 | 69 |
| Division 8 | 487 | 427 | 291 | 134 | 92 | 93 |
| Third District | 466 | 421 | 279 | 185 | 153 | 79 |
| Fourth District | 401 | 392 | 196 | 132 | 107 | 50 |
| Division 1 | 396 | 371 | 168 | 127 | 97 | 37 |
| Division 2 | 430 | 387 | 225 | 164 | 97 | 52 |
| Division 3 | 390 | 425 | 227 | 122 | 143 | 95 |
| Fifth District | 424 | 395 | 210 | 185 | 147 | 73 |
| Sixth District | 490 | 406 | 249 | 182 | 120 | 63 |

Time to Filing of Opinion 90th Percentile Time, in Days Fiscal Year 2006–07

| | | tice of appeal | | | Fully briefed | |
|-----------------|-------|-----------------|----------|-------|------------------|----------|
| | | ling of opinion | | | iling of opinion | |
| Court | Civil | Criminal | Juvenile | Civil | Criminal | Juvenile |
| | (A) | (B) | (C) | (D) | (E) | (F) |
| Statewide | 672 | 617 | 392 | 269 | 223 | 130 |
| First District | 723 | 686 | 395 | 332 | 225 | 121 |
| Division 1 | 670 | 742 | 372 | 255 | 225 | 96 |
| Division 2 | 672 | 666 | 392 | 307 | 256 | 127 |
| Division 3 | 802 | 680 | 405 | 452 | 249 | 182 |
| Division 4 | 677 | 691 | 385 | 246 | 153 | 109 |
| Division 5 | 729 | 646 | 386 | 321 | 203 | 121 |
| Second District | 678 | 563 | 429 | 205 | 152 | 123 |
| Division 1 | 715 | 552 | 414 | 256 | 142 | 84 |
| Division 2 | 645 | 516 | 471 | 135 | 137 | 132 |
| Division 3 | 692 | 582 | 418 | 257 | 161 | 128 |
| Division 4 | 656 | 548 | 422 | 153 | 127 | 106 |
| Division 5 | 591 | 454 | 363 | 171 | 141 | 104 |
| Division 6 | 618 | 556 | 380 | 168 | 140 | 153 |
| Division 7 | 705 | 643 | 455 | 196 | 180 | 111 |
| Division 8 | 759 | 612 | 482 | 257 | 201 | 146 |
| Third District | 692 | 684 | 545 | 322 | 311 | 223 |
| Fourth District | 628 | 596 | 326 | 245 | 204 | 121 |
| Division 1 | 595 | 560 | 259 | 196 | 190 | 93 |
| Division 2 | 675 | 598 | 366 | 309 | 198 | 126 |
| Division 3 | 623 | 641 | 362 | 223 | 268 | 156 |
| Fifth District | 616 | 574 | 308 | 243 | 208 | 126 |
| Sixth District | 770 | 701 | 414 | 378 | 326 | 148 |

| | | Civil | Criminal | Juvenile | Original |
|-----------------|-------|---------|----------|----------|-------------|
| Court | Total | appeals | appeals | appeals | proceedings |
| | (A) | (B) | (C) | (D) | (E) |
| Statewide | 9% | 18% | 4% | 3% | 19% |
| First District | 9% | 16% | 6% | 2% | 15% |
| Division 1 | 11% | 21% | 8% | 2% | 13% |
| Division 2 | 9% | 16% | 4% | 2% | 20% |
| Division 3 | 10% | 17% | 5% | 2% | 13% |
| Division 4 | 8% | 11% | 5% | 4% | 17% |
| Division 5 | 9% | 13% | 7% | 2% | 11% |
| Second District | 11% | 18% | 4% | 3% | 23% |
| Division 1 | 7% | 15% | 2% | 0% | 9% |
| Division 2 | 6% | 10% | 3% | 0% | 17% |
| Division 3 | 15% | 27% | 3% | 3% | 31% |
| Division 4 | 8% | 12% | 4% | 7% | 13% |
| Division 5 | 12% | 23% | 5% | 5% | 7% |
| Division 6 | 12% | 19% | 8% | 5% | 29% |
| Division 7 | 12% | 16% | 5% | 4% | 38% |
| Division 8 | 13% | 25% | 3% | 3% | 32% |
| Third District | 12% | 29% | 6% | 3% | 56% |
| Fourth District | 8% | 14% | 4% | 4% | 19% |
| Division 1 | 9% | 16% | 5% | 3% | 28% |
| Division 2 | 2% | 4% | 2% | 2% | 7% |
| Division 3 | 13% | 18% | 7% | 9% | 17% |
| Fifth District | 5% | 18% | 3% | 4% | 2% |
| Sixth District | 10% | 19% | 5% | 5% | 31% |

Summary of Filings and Dispositions Fiscal Years 2005–06 and 2006–07

| | | | Filin | gs | | | | | Dispos | itions | | |
|-----------------|---------|---------|---------|---------|---------|---------|---------|---------|---------|---------|---------|---------|
| | | | Notice | s of | Orig | inal | | | | | Orig | inal |
| | Tot | al | арре | eal | procee | dings | Tot | al | Appe | eals | procee | dings |
| O a series | 0000 07 | 2005 00 | 0000 07 | 0005 00 | 0000 07 | 0005 00 | 0000 07 | 0005 00 | 0000 07 | 0005.00 | 0000 07 | 0005.00 |
| Court | 2006–07 | 2005–06 | 2006–07 | 2005–06 | 2006–07 | 2005–06 | 2006–07 | 2005–06 | 2006–07 | 2005–06 | 2006–07 | 2005–06 |
| Statewide | 24,934 | 23,860 | 15,527 | 15,249 | 9,407 | 8,611 | 24,536 | 24,084 | 15,381 | 15,693 | 9,155 | 8,391 |
| First District | 3,833 | 3,574 | 2,454 | 2,260 | 1,379 | 1,314 | 3,682 | 3,695 | 2,327 | 2,360 | 1,355 | 1,335 |
| Division 1 | _ | _ | _ | _ | _ | _ | 705 | 739 | 452 | 467 | 253 | 272 |
| Division 2 | _ | - | - | - | - | -1 | 738 | 781 | 471 | 500 | 267 | 281 |
| Division 3 | _ | - | _ | - | _ | _ | 798 | 743 | 513 | 478 | 285 | 265 |
| Division 4 | _ | - | - | - | - | -1 | 704 | 722 | 429 | 460 | 275 | 262 |
| Division 5 | _ | - | _ | - | _ | - | 737 | 710 | 462 | 455 | 275 | 255 |
| | | | | | | | | | | | | |
| Second District | 8,079 | 7,931 | 4,896 | 4,844 | 3,183 | 3,087 | 7,870 | 8,073 | 4,801 | 5,070 | 3,069 | 3,003 |
| Division 1 | | _ | _ | | | | 938 | 885 | 533 | 506 | 405 | 379 |
| Division 2 | | | | | | | 881 | 960 | 488 | 560 | 393 | 400 |
| Division 3 | | | _ | | _ | | 921 | 945 | 503 | 562 | 418 | 383 |
| Division 4 | | _ | _ | | | | 890 | 942 | 528 | 565 | 362 | 377 |
| Division 5 | | | | | | | 876 | 928 | 499 | 546 | 377 | 382 |
| Division 6 | 872 | 910 | 557 | 619 | 315 | 291 | 872 | 920 | 557 | 629 | 315 | 291 |
| Division 7 | | | | | | | 923 | 983 | 507 | 593 | 416 | 390 |
| Division 8 | | | | | | | 919 | 942 | 540 | 546 | 379 | 396 |
| Not assigned | 7,207 | 7,021 | 4,339 | 4,225 | 2,868 | 2,796 | 650 | 568 | 646 | 563 | 4 | 5 |
| Third District | 2,987 | 2,780 | 1,935 | 1,925 | 1,052 | 855 | 2,916 | 2,812 | 1,876 | 1,968 | 1,040 | 844 |
| Fourth District | 6,308 | 5,978 | 4,065 | 3,988 | 2,243 | 1,990 | 6,190 | 5,789 | 4,061 | 3,903 | 2,129 | 1,886 |
| Division 1 | 2,140 | 2,110 | 1,459 | 1,427 | 681 | 683 | 2,022 | 2,011 | 1,378 | 1,394 | 644 | 617 |
| Division 2 | 2,566 | 2,345 | 1,504 | 1,526 | 1,062 | 819 | 2,561 | 2,177 | 1,566 | 1,418 | 995 | 759 |
| Division 3 | 1,602 | 1,523 | 1,102 | 1,035 | 500 | 488 | 1,607 | 1,601 | 1,117 | 1,091 | 490 | 510 |
| Fifth District | 2,369 | 2,276 | 1,348 | 1,337 | 1,021 | 939 | 2,500 | 2,368 | 1,443 | 1,484 | 1,057 | 884 |
| Sixth District | 1,358 | 1,321 | 829 | 895 | 529 | 426 | 1,378 | 1,347 | 873 | 908 | 505 | 439 |

Summary of Filings Fiscal Years 2005-06 and 2006-07

| | | | Notices of | of appeal | | | | A | Appeal red | cords filed | t | | Original proceedings | | | | | |
|-----------------|---------|---------|------------|-----------|---------|---------|---------|---------|------------|-------------|---------|---------|----------------------|---------|---------|---------|---------|---------|
| | С | ivil | Crim | ninal | Juve | enile | Ci | vil | Crim | ninal | Juv | enile | Ci | vil | Crin | ninal | Juve | enile |
| Court | 2006–07 | 2005–06 | 2006–07 | 2005–06 | 2006–07 | 2005–06 | 2006–07 | 2005-06 | 2006–07 | 2005-06 | 2006–07 | 2005–06 | 2006–07 | 2005–06 | 2006–07 | 2005–06 | 2006-07 | 2005–06 |
| Statewide | 6,116 | 6,018 | 6,508 | 6,516 | 2,903 | 2,715 | 4,262 | 4,501 | 6,224 | 6,351 | 2,639 | 2,687 | 2,488 | 2,633 | 6,195 | 5,197 | 724 | 781 |
| First District | 1,166 | 1,062 | 843 | 833 | 445 | 365 | 846 | 798 | 818 | 814 | 390 | 361 | 448 | 456 | 843 | 757 | 88 | 101 |
| Second District | 2,345 | 2,321 | 1,817 | 1,800 | 734 | 723 | 1,513 | 1,692 | 1,732 | 1,826 | 661 | 757 | 978 | 1,151 | 1,962 | 1,731 | 243 | 205 |
| Division 6 | 209 | 239 | 302 | 338 | 46 | 42 | 192 | 169 | 341 | 351 | 36 | 39 | 108 | 111 | 193 | 164 | 14 | 16 |
| Others | 2,136 | 2,082 | 1,515 | 1,462 | 688 | 681 | 1,321 | 1,523 | 1,391 | 1,475 | 625 | 718 | 870 | 1,040 | 1,769 | 1,567 | 229 | 189 |
| Third District | 520 | 490 | 1,030 | 1,040 | 385 | 395 | 290 | 357 | 985 | 1,002 | 354 | 394 | 234 | 207 | 752 | 577 | 66 | 71 |
| Fourth District | 1,500 | 1,579 | 1,661 | 1,674 | 904 | 735 | 1,157 | 1,206 | 1,541 | 1,571 | 815 | 695 | 596 | 598 | 1,452 | 1,141 | 195 | 251 |
| Division 1 | 544 | 533 | 559 | 582 | 356 | 312 | 420 | 445 | 512 | 548 | 325 | 295 | 205 | 209 | 400 | 360 | 76 | 114 |
| Division 2 | 395 | 447 | 763 | 777 | 346 | 302 | 268 | 286 | 706 | 698 | 328 | 285 | 191 | 179 | 783 | 541 | 88 | 99 |
| Division 3 | 561 | 599 | 339 | 315 | 202 | 121 | 469 | 475 | 323 | 325 | 162 | 115 | 200 | 210 | 269 | 240 | 31 | 38 |
| Fifth District | 267 | 264 | 734 | 684 | 347 | 389 | 210 | 214 | 723 | 671 | 337 | 371 | 102 | 100 | 809 | 697 | 110 | 142 |
| Sixth District | 318 | 302 | 423 | 485 | 88 | 108 | 246 | 234 | 425 | 467 | 82 | 109 | 130 | 121 | 377 | 294 | 22 | 11 |

Appeals—Method of Disposition Fiscal Years 2005–06 and 2006–07

| | | | By writte | n opinion | | | | With | out opinic | n, record | filed | | | | No rec | ord filed | | |
|-----------------|---------|---------|-----------|-----------|---------|---------|---------|---------|------------|-----------|---------|---------|---------|---------|---------|-----------|---------|---------|
| | С | ivil | Crin | ninal | Juve | enile | Ci | vil | Crin | ninal | Juve | enile | С | ivil | Crin | ninal | Juv | enile |
| Court | 2006–07 | 2005–06 | 2006–07 | 2005–06 | 2006–07 | 2005–06 | 2006–07 | 2005–06 | 2006–07 | 2005–06 | 2006–07 | 2005–06 | 2006–07 | 2005–06 | 2006–07 | 2005–06 | 2006–07 | 2005–06 |
| Statewide | 3,330 | 3,466 | 5,258 | 5,553 | 1,972 | 1,871 | 1,232 | 1,411 | 934 | 830 | 731 | 737 | 1,624 | 1,544 | 198 | 184 | 102 | 97 |
| First District | 628 | 653 | 687 | 723 | 287 | 275 | 229 | 309 | 90 | 107 | 94 | 89 | 275 | 187 | 30 | 14 | 7 | 3 |
| Division 1 | 111 | 117 | 140 | 151 | 64 | 45 | 42 | 71 | 18 | 17 | 23 | 20 | 44 | 44 | 9 | 2 | 1 | 0 |
| Division 2 | 118 | 146 | 139 | 173 | 60 | 62 | 47 | 54 | 17 | 20 | 19 | 14 | 65 | 26 | 5 | 5 | 1 | 0 |
| Division 3 | 167 | 137 | 148 | 147 | 66 | 47 | 49 | 64 | 15 | 22 | 13 | 25 | 51 | 32 | 3 | 4 | 1 | 0 |
| Division 4 | 111 | 126 | 125 | 119 | 46 | 64 | 45 | 61 | 17 | 27 | 20 | 16 | 54 | 42 | 9 | 2 | 2 | 3 |
| Division 5 | 121 | 127 | 135 | 133 | 51 | 57 | 46 | 59 | 23 | 21 | 19 | 14 | 61 | 43 | 4 | 1 | 2 | 0 |
| Second District | 1,243 | 1,260 | 1,479 | 1,658 | 477 | 517 | 468 | 558 | 173 | 190 | 198 | 195 | 729 | 658 | 21 | 17 | 13 | 17 |
| Division 1 | 178 | 152 | 187 | 176 | 66 | 57 | 45 | 59 | 19 | 21 | 25 | 27 | 10 | 12 | 2 | 1 | 1 | 1 |
| Division 2 | 152 | 146 | 161 | 213 | 60 | 70 | 58 | 67 | 13 | 20 | 32 | 30 | 8 | 12 | 2 | 0 | 2 | 2 |
| Division 3 | 165 | 174 | 162 | 186 | 61 | 80 | 46 | 65 | 24 | 28 | 25 | 20 | 16 | 7 | 4 | 2 | 0 | |
| Division 4 | 160 | 159 | 195 | 223 | 59 | 61 | 48 | 70 | 20 | 15 | 26 | 25 | 15 | 9 | 2 | 1 | 3 | 2 |
| Division 5 | 148 | 156 | 157 | 180 | 80 | 66 | 49 | 89 | 19 | 14 | 30 | 19 | 11 | 16 | 4 | 5 | 1 | 1 |
| Division 6 | 120 | 137 | 277 | 290 | 21 | 42 | 42 | 46 | 30 | 42 | 8 | 6 | 56 | 60 | 1 | 3 | 2 | 3 |
| Division 7 | 156 | 184 | 159 | 194 | 68 | 74 | 9. | 56 | 26 | 30 | 25 | 37 | 12 | 17 | 1 | 1 | 3 | 0 |
| Division 8 | 164 | 152 | 181 | 196 | 62 | 67 | 69 | 65 | 21 | 19 | 26 | 30 | | | 1 | 2 | 0 | - |
| Not assigned | 0 | 0 | 0 | 0 | 0 | 0 | 54 | 41 | 1 | 1 | 1 | 1 | 585 | 511 | 4 | 2 | 1 | 7 |
| Third District | 273 | 309 | 789 | 814 | 195 | 171 | 57 | 87 | 162 | 174 | 173 | 189 | 159 | 151 | 46 | 46 | 22 | 27 |
| Fourth District | 846 | 854 | 1,321 | 1,317 | 678 | 575 | 361 | 336 | 258 | 177 | 132 | 95 | 341 | 432 | 77 | 81 | 47 | 36 |
| Division 1 | 298 | 333 | 456 | 429 | 314 | 253 | 89 | 123 | 67 | 65 | 19 | 29 | 102 | 122 | 16 | 22 | 17 | 18 |
| Division 2 | 182 | 177 | 571 | 567 | 255 | 236 | 133 | 88 | 154 | 72 | 50 | 27 | 138 | 178 | 56 | 56 | 27 | 17 |
| Division 3 | 366 | 344 | 294 | 321 | 109 | 86 | 139 | 125 | 37 | 40 | 63 | 39 | 101 | 132 | 5 | 3 | 3 | 1 |
| Fifth District | 169 | 194 | 575 | 656 | 269 | 255 | 57 | 61 | 190 | 128 | 113 | 127 | 53 | 44 | 7 | 7 | 10 | 12 |
| Sixth District | 171 | 196 | 407 | 385 | 66 | 78 | 60 | 60 | 61 | 54 | 21 | 42 | 67 | 72 | 17 | 19 | 3 | 2 |

Dispositions of Original Proceedings Fiscal Years 2005–06 and 2006–07

| | | | By writter | opinion | | | | | Without | opinion | | |
|-----------------|---------|---------|------------|---------|---------|---------|---------|---------|---------|---------|---------|---------|
| | Ci | vil | Crim | inal | Juve | nile | Civ | /il | Crim | inal | Juve | nile |
| Court | 2006–07 | 2005–06 | 2006–07 | 2005–06 | 2006–07 | 2005–06 | 2006–07 | 2005–06 | 2006–07 | 2005–06 | 2006–07 | 2005–06 |
| Statewide | 230 | 194 | 168 | 197 | 370 | 334 | 2,306 | 2,378 | 5,799 | 5,018 | 282 | 270 |
| First District | 33 | 16 | 28 | 35 | 60 | 55 | 417 | 444 | 782 | 753 | 35 | 32 |
| Division 1 | 9 | 1 | 3 | 3 | 11 | 9 | 71 | 82 | 147 | 170 | 12 | 7 |
| Division 2 | 5 | 3 | 8 | 16 | 12 | 13 | 87 | 89 | 151 | 154 | 4 | 6 |
| Division 3 | 8 | 3 | 9 | 13 | 15 | 14 | 73 | 88 | 173 | 141 | 7 | 6 |
| Division 4 | 8 | 4 | 3 | 2 | 12 | 10 | 90 | 101 | 158 | 141 | 4 | 4 |
| Division 5 | 3 | 5 | 5 | 1 | 10 | 9 | 96 | 84 | 153 | 147 | 8 | 9 |
| Second District | 76 | 83 | 44 | 58 | 100 | 75 | 922 | 999 | 1,781 | 1,678 | 146 | 110 |
| Division 1 | 12 | 14 | 6 | 9 | 17 | 14 | 119 | 101 | 238 | 235 | 13 | 6 |
| Division 2 | 9 | 6 | 3 | 2 | 13 | 8 | 100 | 129 | 240 | 236 | 28 | 19 |
| Division 3 | 20 | 9 | 2 | 9 | 13 | 14 | 102 | 111 | 262 | 230 | 19 | 10 |
| Division 4 | 9 | 17 | 5 | 11 | 16 | 12 | 108 | 129 | 213 | 196 | 11 | 12 |
| Division 5 | 5 | 7 | 1 | 0 | 8 | 8 | 119 | 124 | 217 | 227 | 27 | 16 |
| Division 6 | 4 | 8 | 3 | 3 | 10 | 3 | 116 | 104 | 175 | 166 | 7 | 7 |
| Division 7 | 9 | 11 | 16 | 13 | 17 | 5 | 105 | 129 | 248 | 212 | 21 | 20 |
| Division 8 | 8 | 11 | 8 | 11 | 6 | 11 | 152 | 170 | 186 | 175 | 19 | 18 |
| Not assigned | 0 | 0 | 0 | 0 | 0 | 0 | 1 | 2 | 2 | 1 | 1 | 2 |
| Third District | 26 | 23 | 7 | 12 | 13 | 8 | 208 | 192 | 728 | 547 | 58 | 62 |
| Fourth District | 48 | 54 | 72 | 64 | 99 | 92 | 567 | 555 | 1,304 | 1,066 | 39 | 55 |
| Division 1 | 23 | 29 | 28 | 22 | 43 | 40 | 194 | 183 | 344 | 318 | 12 | 25 |
| Division 2 | 4 | 7 | 14 | 13 | 40 | 30 | 197 | 169 | 719 | 526 | 21 | 14 |
| Division 3 | 21 | 18 | 30 | 29 | 16 | 22 | 176 | 203 | 241 | 222 | 6 | 16 |
| Fifth District | 37 | 11 | 6 | 15 | 84 | 98 | 81 | 81 | 847 | 671 | 2 | 8 |
| Sixth District | 10 | 7 | 11 | 13 | 14 | 6 | 111 | 107 | 357 | 303 | 2 | 3 |

Opinions Written Fiscal Years 2005-06 and 2006-07

| | | | | | Арр | eals | | | | | Original pr | oceedings | | |
|-----------------|---------|---------|---------|---------|---------|---------|---------|---------|---------|---------|-------------|-----------|---------|---------|
| | Тс | otal | Ci | vil | Crim | ninal | Juve | enile | Ci | vil | Crim | ninal | Juve | enile |
| Court | 2006–07 | 2005–06 | 2006–07 | 2005–06 | 2006–07 | 2005–06 | 2006–07 | 2005–06 | 2006–07 | 2005–06 | 2006–07 | 2005–06 | 2006–07 | 2005–06 |
| Statewide | 10,982 | 11,304 | 3,153 | 3,322 | 5,216 | 5,513 | 1,935 | 1,844 | 216 | 184 | 116 | 124 | 346 | 317 |
| First District | 1,582 | 1,643 | 526 | 587 | 680 | 719 | 276 | 267 | 32 | 15 | 18 | 11 | 50 | 44 |
| Division 1 | 320 | 314 | 101 | 108 | 138 | 151 | 60 | 44 | 8 | 1 | 3 | 2 | 10 | 8 |
| Division 2 | 315 | 381 | 96 | 132 | 139 | 173 | 58 | 59 | 5 | 3 | 6 | 3 | 11 | 11 |
| Division 3 | 358 | 326 | 126 | 118 | 146 | 146 | 62 | 46 | 8 | 3 | 5 | 4 | 11 | 9 |
| Division 4 | 283 | 306 | 95 | 111 | 124 | 117 | 46 | 63 | 8 | 4 | 0 | 1 | 10 | 10 |
| Division 5 | 306 | 316 | 108 | 118 | 133 | 132 | 50 | 55 | 3 | 4 | 4 | 1 | 8 | 6 |
| Second District | 3,372 | 3,592 | 1,227 | 1,237 | 1,473 | 1,655 | 470 | 512 | 70 | 77 | 37 | 37 | 95 | 74 |
| Division 1 | 464 | 418 | 178 | 152 | 187 | 174 | 66 | 57 | 12 | 13 | 5 | 8 | 16 | 14 |
| Division 2 | 391 | 443 | 150 | 145 | 159 | 213 | 58 | 70 | 8 | 6 | 3 | 1 | 13 | 8 |
| Division 3 | 418 | 467 | 162 | 171 | 162 | 186 | 61 | 80 | 18 | 9 | 2 | 8 | 13 | 13 |
| Division 4 | 439 | 473 | 159 | 156 | 194 | 223 | 59 | 59 | 7 | 17 | 4 | 6 | 16 | 12 |
| Division 5 | 392 | 414 | 143 | 153 | 157 | 180 | 80 | 66 | 5 | 7 | 1 | 0 | 6 | 8 |
| Division 6 | 433 | 482 | 120 | 137 | 275 | 290 | 21 | 42 | 4 | 7 | 3 | 3 | 10 | 3 |
| Division 7 | 415 | 456 | 154 | 172 | 159 | 193 | 64 | 71 | 8 | 8 | 14 | 7 | 16 | 5 |
| Division 8 | 420 | 439 | 161 | 151 | 180 | 196 | 61 | 67 | 8 | 10 | 5 | 4 | 5 | 11 |
| Third District | 1,269 | 1,311 | 259 | 298 | 781 | 808 | 189 | 166 | 21 | 22 | 7 | 10 | 12 | 7 |
| Fourth District | 2,972 | 2,897 | 815 | 834 | 1,306 | 1,306 | 670 | 570 | 47 | 53 | 41 | 44 | 93 | 90 |
| Division 1 | 1,133 | 1,104 | 294 | 333 | 450 | 427 | 308 | 253 | 22 | 29 | 17 | 22 | 42 | 40 |
| Division 2 | 1,046 | 1,007 | 181 | 173 | 568 | 564 | 254 | 232 | 4 | 7 | 2 | 2 | 37 | 29 |
| Division 3 | 793 | 786 | 340 | 328 | 288 | 315 | 108 | 85 | 21 | 17 | 22 | 20 | 14 | 21 |
| Fifth District | 1,124 | 1,201 | 163 | 184 | 570 | 644 | 266 | 252 | 37 | 10 | 6 | 15 | 82 | 96 |
| Sixth District | 663 | 660 | 163 | 182 | 406 | 381 | 64 | 77 | 9 | 7 | 7 | 7 | 14 | 6 |

Pending Appeals—Total and Fully Briefed As of June 30, 2006, and June 30, 2007

| | | | Т | otal pendir | ng appeals | 1 | | | | | Pen | ding fully b | riefed appe | eals | | |
|-----------------|----------|----------|----------|-------------|------------|----------|----------|----------|----------|----------|----------|--------------|-------------|----------|----------|----------|
| | To | al | Civ | vil . | Crim | inal | Juve | enile | То | tal | Civ | /il | Crim | inal | Juve | nile |
| Court | 06/30/07 | 06/30/06 | 06/30/07 | 06/30/06 | 06/30/07 | 06/30/06 | 06/30/07 | 06/30/06 | 06/30/07 | 06/30/06 | 06/30/07 | 06/30/06 | 06/30/07 | 06/30/06 | 06/30/07 | 06/30/06 |
| Statewide | 13,862 | 13,101 | 5,398 | 5,209 | 6,738 | 6,271 | 1,726 | 1,621 | 3,617 | 3,301 | 1,446 | 1,323 | 1,824 | 1,624 | 347 | 354 |
| First District | 2,167 | 2,010 | 980 | 932 | 906 | 825 | 281 | 253 | 553 | 452 | 291 | 273 | 211 | 198 | 51 | 50 |
| Division 1 | 431 | 395 | 208 | 181 | 170 | 158 | 53 | 56 | 111 | 64 | 59 | 52 | 41 | 32 | 11 | 11 |
| Division 2 | 450 | 428 | 199 | 196 | 188 | 174 | 63 | 58 | 132 | 118 | 62 | 60 | 53 | 56 | 17 | 10 |
| Division 3 | 434 | 431 | 199 | 217 | 181 | 163 | 54 | 51 | 96 | 118 | 58 | 84 | 34 | 34 | 4 | 10 |
| Division 4 | 421 | 354 | 188 | 157 | 180 | 158 | 53 | 39 | 92 | 68 | 52 | 21 | 33 | 25 | 7 | 6 |
| Division 5 | 431 | 402 | 186 | 181 | 187 | 172 | 58 | 49 | 122 | 84 | 60 | 56 | 50 | 51 | 12 | 13 |
| Second District | 4,603 | 4,174 | 2,140 | 2,071 | 1,954 | 1,667 | 509 | 436 | 1,032 | 914 | 464 | 408 | 475 | 309 | 93 | 95 |
| Division 1 | 440 | 427 | 185 | 191 | 187 | 185 | 68 | 51 | 93 | 100 | 49 | 60 | 33 | 27 | 11 | 6 |
| Division 2 | 480 | 417 | 184 | 171 | 230 | 190 | 66 | 56 | 122 | 130 | 54 | 50 | 58 | 36 | 10 | 5 |
| Division 3 | 480 | 431 | 186 | 185 | 229 | 191 | 65 | 55 | 140 | 126 | 61 | 56 | 66 | 18 | 13 | 18 |
| Division 4 | 483 | 449 | 178 | 171 | 236 | 217 | 69 | 61 | 137 | 103 | 58 | 61 | 64 | 49 | 15 | 14 |
| Division 5 | 410 | 357 | 144 | 128 | 213 | 168 | 53 | 61 | 127 | 121 | 52 | 34 | 67 | 29 | 8 | 11 |
| Division 6 | 574 | 522 | 211 | 201 | 324 | 298 | 39 | 23 | 129 | 89 | 51 | 36 | 68 | 53 | 10 | 5 |
| Division 7 | 473 | 428 | 185 | 171 | 225 | 190 | 63 | 67 | 118 | 117 | 54 | 44 | 52 | 36 | 12 | 19 |
| Division 8 | 525 | 497 | 213 | 215 | 246 | 221 | 66 | 61 | 166 | 128 | 85 | 67 | 67 | 61 | 14 | 17 |
| Not assigned | 738 | 646 | 654 | 638 | 64 | 7 | 20 | 1 | 0 | 0 | 0 | 0 | 0 | 0 | 0 | 0 |
| Third District | 1,884 | 1,738 | 484 | 426 | 1,160 | 1,078 | 240 | 234 | 656 | 605 | 155 | 153 | 442 | 397 | 59 | 55 |
| Fourth District | 3,279 | 3,232 | 1,220 | 1,240 | 1,592 | 1,563 | 467 | 429 | 758 | 739 | 336 | 293 | 343 | 354 | 79 | 92 |
| Division 1 | 1,207 | 1,122 | 502 | 446 | 523 | 497 | 182 | 179 | 320 | 320 | 161 | 109 | 130 | 96 | 29 | 35 |
| Division 2 | 1,182 | 1,253 | 277 | 334 | 723 | 736 | 182 | 183 | 245 | 180 | 77 | 91 | 132 | 167 | 36 | 39 |
| Division 3 | 890 | 857 | 441 | 460 | 346 | 330 | 103 | 67 | 193 | 318 | 98 | 93 | 81 | 91 | 14 | 18 |
| Fifth District | 1,100 | 1,110 | 260 | 254 | 675 | 648 | 165 | 208 | 344 | 352 | 86 | 89 | 203 | 215 | 55 | 48 |
| Sixth District | 829 | 837 | 314 | 286 | 451 | 490 | 64 | 61 | 274 | 272 | 114 | 107 | 150 | 151 | 10 | 14 |

a Includes appeals for which the record has not been filed.

My Superior Courts

JBSIS Courts as of Fiscal Year 2006-07

The following table shows the courts that are submitting data via JBSIS (the Judicial Branch Statistical Information System) as of fiscal year 2006–07. For updated information, court staff with access to the password-protected Serranus Web site may log in directly to JBSIS at http://jbsis.courts.ca.gov.

| Superior Court | 04a Appellate Court | 04b Appellate Division | 05a Limited Civil | 05b Unlimited Civil | 06a Family Law | 07c Felony | 08a Juvenile Delinquency | 09a Juvenile Dependency | 10a Mental Health | 11a Misdemeanor/ Infraction | 12a Probate | 13a Small Claims |
|-----------------|------------------------|---------------------------|-------------------|---------------------|----------------|------------|-----------------------------|----------------------------|-------------------|--------------------------------|-------------|------------------|
| Alameda | | | Х | Х | Х | | Х | Х | | | | Х |
| Alpine | Х | Х | Χ | Х | Х | Х | Х | Х | Х | Х | Х | Х |
| Calaveras | | | Х | Х | Х | | Х | Х | | | Х | Х |
| Colusa | | | Х | Х | Х | | | | | | | Х |
| Contra Costa | | | Х | Х | Х | Х | | | | Х | Х | Х |
| Humboldt | Х | Х | Х | Х | Х | | X | Х | Х | | Х | Х |
| Inyo | | | Χ | Х | Х | Х | | | | Х | Х | Х |
| Kern | | | | | | Х | | | | Х | | |
| Lake | Х | Х | Х | Х | Х | Х | Х | Х | Х | Х | Х | Х |
| Lassen | Х | Х | Х | Х | Х | | Х | Х | Х | | Х | Х |
| Madera | Х | Х | Χ | Х | Х | Х | Х | Х | Χ | Х | Х | Х |
| Modoc | Х | Х | Χ | Х | Х | Х | Х | Х | Χ | Х | Х | Х |
| Monterey | Х | Х | Χ | Х | Х | Х | Х | Х | Χ | Х | Х | Х |
| Napa | Х | Х | Х | Х | Х | Х | Х | Х | Х | Х | Χ | Х |
| Placer | | | Х | Х | Х | | | | Х | | Х | Х |
| Riverside | | | | | Х | | | | | | | |
| Sacramento | | | | | | Х | | | | | | Х |
| San Benito | Х | Х | Χ | Х | Х | Х | Х | Х | Χ | Х | Х | Х |
| San Bernardino | | | | | | | X | Х | | | | |
| San Joaquin | | | Х | Х | Х | | | Х | Х | | Х | Х |
| San Luis Obispo | | | | | Х | | | | | | | |
| San Mateo | | | | | | Х | | | | Х | | |
| Santa Barbara | | Х | Χ | Х | Х | | Х | Х | | | | Х |
| Santa Clara | | Х | Х | Х | Х | Х | Х | Х | Χ | Х | Х | Х |
| Santa Cruz | Х | Х | Χ | Х | Х | | | | Х | | Χ | Х |
| Shasta | | | Χ | Х | Х | Х | | | | Х | | Х |
| Siskiyou | Х | Х | Χ | Х | Х | Х | Х | Х | Χ | Х | Х | Х |
| Sonoma | Х | Х | Х | Х | Х | Х | Х | Х | Χ | Х | Х | Х |
| Stanislaus | Х | Х | Х | Х | Х | Х | Х | Х | Χ | Х | Х | Х |
| Sutter | | | Х | Х | Х | | Х | Х | | Х | Х | Х |
| Tehama | | | Х | Х | Х | | | | | | Х | Х |
| Tulare | | | | | | | | | | | Х | Х |
| Tuolumne | X | Х | Х | Х | Х | Х | Х | Х | Х | Х | Х | Х |
| Ventura | | | Х | Х | | Х | | | | Х | Х | Х |
| Yolo | | | Х | Х | Х | Х | Х | Х | Х | X | Х | Х |
| Yuba | Х | Х | Х | Х | Х | Х | | | | X | Х | Х |

| | Judicial | Judicial | F | ilings | | Dis | spositions | | | Jury trials | |
|-----------------|-----------|-------------|-----------------------|----------|------|-------------|--------------|------|---------|--------------|------|
| | positions | position | | Per | | | Per judicial | | | Per judicial | |
| | as of | equivalents | | judicial | | | position | | | position | |
| County | 06/30/07 | 2006–07 | Total | position | Rank | Total | equivalent | Rank | Total | equivalent | Rank |
| County | (A) | (B) | (C) | (D) | (E) | (F) | (G) | (H) | (1) | (J) | (K) |
| Statewide | 1,972.0 | 2,186.7 | 9,458,064 | 4,796 | (-/ | 7,886,912 | 3,607 | (,,, | 11,549 | 5.3 | (7.9 |
| Alameda | 85.0 | 94.0 | 405,832 | 4,774 | 26 | 368,509 | 3,920 | 26 | 223 | 2 | 46 |
| Alpine | 2.3 | 2.0 | 1,077 | 468 | 55 | 1,037 | 507 | 52 | 3 | 1 | 51 |
| Amador | 2.3 | 3.2 | 11,176 | 4,859 | 23 | 1,037 | 307 | 52 | J | <u>'</u> | - 31 |
| Butte | 13.0 | 14.6 | 42,000 | 3,231 | 47 | 39,645 | 2,707 | 42 | 44 | 3 | 39 |
| Calaveras | 2.3 | 3.4 | 12,381 | 5,383 | 11 | 12,759 | 3,739 | 31 | 13 | 4 | 29 |
| Colusa | 2.3 | 2.4 | (i) 10,464 | 4,550 | 30 | (i) 11,264 | 4,740 | 9 | (i) 3 | 1 | 52 |
| Contra Costa | 46.0 | | ., . | | | (i) 158,473 | | | | 6 | 17 |
| Del Norte | 2.8 | 50.8 | 180,346 (i) 11,665 | 3,921 | 40 | | 3,119 | 38 | 305 | 4 | |
| | | | | 4,166 | 36 | (i) 15,926 | 4,847 | 8 | (i) 12 | | |
| El Dorado | 9.0 | 10.2 | 30,781 | 3,420 | 45 | 34,610 | 3,405 | 35 | 112 | 11 | 3 |
| Fresno | 49.0 | 53.1 | 259,862 | 5,303 | 13 | (i) 14,086 | | | (i) 253 | 5 | 22 |
| Glenn | 2.3 | 2.5 | 14,113 | 6,136 | 7 | 14,079 | 5,712 | 3 | 5 | 2 | 49 |
| Humboldt | 8.0 | 9.0 | 33,079 | 4,135 | 37 | 25,265 | 2,822 | 39 | 95 | 11 | 4 |
| Imperial | 11.4 | 11.9 | 74,378 | 6,536 | 2 | 80,565 | 6,764 | 1 | 30 | 3 | 44 |
| Inyo | 2.3 | 2.9 | 14,498 | 6,303 | 4 | 18,533 | 6,324 | 2 | 11 | 4 | 30 |
| Kern | 43.0 | 43.4 | 226,156 | 5,259 | 14 | 211,465 | 4,876 | 7 | 277 | 6 | 14 |
| Kings | 8.5 | 9.7 | 35,698 | 4,200 | 35 | 32,680 | 3,363 | 36 | 41 | 4 | 25 |
| Lake | 4.8 | 5.6 | 14,874 | 3,099 | 49 | 14,658 | 2,607 | 47 | 51 | 9 | 8 |
| Lassen | 2.3 | 2.9 | 13,211 | 5,744 | 9 | 12,817 | 4,368 | 15 | 9 | 3 | 38 |
| Los Angeles | 585.3 | 637.9 | 2,882,349 | 4,925 | 20 | 2,665,051 | 4,178 | 22 | 3,677 | 6 | 18 |
| Madera | 9.3 | 10.1 | 37,316 | 4,012 | 38 | 28,383 | 2,803 | 40 | 50 | 5 | 20 |
| Marin | 14.5 | 15.7 | 57,654 | 3,976 | 39 | 57,066 | 3,644 | 33 | 105 | 7 | 13 |
| Mariposa | 2.3 | 2.6 | | | | | | | | | _ |
| Mendocino | 8.4 | 9.4 | 27,455 | 3,268 | 46 | 25,674 | 2,743 | 41 | 80 | 9 | 9 |
| Merced | 12.0 | 13.2 | 75,223 | 6,269 | 5 | 65,526 | 4,950 | 6 | 22 | 2 | 50 |
| Modoc | 2.3 | 2.3 | 2,768 | 1,203 | 54 | 2,675 | 1,163 | 51 | 6 | 3 | 43 |
| Mono | 2.3 | 2.4 | 6,790 | 2,952 | 52 | 6,490 | 2,677 | 45 | 3 | 1 | 53 |
| Monterey | 21.0 | 21.4 | 97,118 | 4,625 | 28 | 89,915 | 4,211 | 20 | 72 | 3 | 32 |
| Napa | 8.0 | 9.1 | 29,762 | 3,720 | 43 | 29,824 | 3,276 | 37 | 44 | 5 | 21 |
| Nevada | 7.6 | 8.2 | 28,277 | 3,721 | 42 | 21,981 | 2,672 | 46 | 26 | 3 | 35 |
| Orange | 144.0 | 159.0 | 687,882 | 4,777 | 25 | (i) 94,251 | | | (i) 123 | | _ |
| Placer | 14.5 | 17.7 | 93,259 | 6,432 | 3 | 78,280 | 4,419 | 14 | 81 | 5 | 23 |
| Plumas | 2.3 | 2.5 | 7,111 | 3,092 | 50 | 6,753 | 2,692 | 44 | 6 | 2 | 45 |
| Riverside | 76.0 | 92.3 | 502,948 | 6,618 | 1 | 414,697 | 4,494 | 11 | 877 | 10 | 7 |
| Sacramento | 72.5 | 88.3 | 405,612 | 5,595 | 10 | 348,716 | 3,951 | 25 | 892 | 10 | 5 |
| San Benito | 2.5 | 2.9 | 11,488 | 4,595 | 29 | 10,731 | 3,729 | 32 | 6 | 2 | 48 |
| San Bernardino | 84.0 | 94.1 | 517,426 | 6,160 | 6 | 493,579 | 5,243 | 4 | 292 | 3 | 36 |
| San Diego | 154.0 | 169.4 | 664,460 | 4,315 | 33 | 648,813 | 3,831 | 28 | 956 | 6 | 19 |
| San Francisco | 65.0 | 71.1 | 206,000 | 3,169 | 48 | 134,921 | 1,898 | 50 | 509 | 7 | 12 |
| San Joaquin | 33.5 | 38.2 | 170,592 | 5,092 | 16 | 160,884 | 4,209 | 21 | 118 | 3 | 37 |
| San Luis Obispo | 15.0 | 15.9 | 64,738 | 4,316 | 32 | 81,390 | 5,113 | 5 | 36 | 2 | 47 |
| San Mateo | 33.0 | 36.3 | 159,938 | 4,847 | 24 | 149,860 | 4,134 | 23 | 139 | 4 | 28 |
| Santa Barbara | 24.0 | 25.7 | 104,071 | 4,336 | 31 | 103,078 | 4,008 | 24 | 73 | 3 | 40 |
| Santa Clara | 89.0 | 103.2 | 324,462 | 3,646 | 44 | 278,058 | 2,695 | 43 | 291 | 3 | 41 |
| Santa Cruz | 13.5 | 14.2 | 50,696 | 3,755 | 41 | 54,991 | 3,864 | 27 | 59 | 4 | 26 |
| Shasta | 12.0 | 13.7 | 56,326 | 4,694 | 27 | 52,005 | 3,792 | 29 | 133 | 10 | |
| Sierra | 2.3 | 2.3 | _ | _ | _ | | _ | | _ | _ | _ |
| Siskiyou | 5.0 | 5.7 | 25,376 | 5,075 | 17 | 24,484 | 4,330 | 18 | 15 | 3 | 42 |
| Solano | 23.0 | 26.8 | 114,377 | 4,973 | 19 | 116,821 | 4,358 | 16 | 199 | 7 | 11 |
| Sonoma | 23.0 | 26.9 | 118,359 | 5,146 | 15 | 114,351 | 4,254 | 19 | 107 | 4 | |
| Stanislaus | 24.0 | 24.5 | 118,067 | 4,919 | 21 | 92,463 | 3,779 | 30 | 275 | 11 | 2 |
| Sutter | 5.3 | 5.4 | 26,750 | 5,047 | 18 | 23,932 | 4,465 | 13 | 23 | 4 | |
| Tehama | 4.3 | 4.8 | 21,201 | 4,896 | 22 | 20,798 | 4,344 | 17 | 16 | 3 | |

(Table continues)

| | Judicial | Judicial | F | Filings | | Dis | spositions | | | Jury trials | |
|-----------|-----------|-------------|------------|----------|------|------------|--------------|------|--------|--------------|------|
| | positions | position | | Per | | | Per judicial | | | Per judicial | |
| | as of | equivalents | | judicial | | | position | | | position | |
| County | 06/30/07 | 2006–07 | Total | position | Rank | Total | equivalent | Rank | Total | equivalent | Rank |
| | (A) | (B) | (C) | (D) | (E) | (F) | (G) | (H) | (1) | (J) | (K) |
| Statewide | 1,972.0 | 2,186.7 | 9,458,064 | 4,796 | _ | 7,886,912 | 3,607 | _ | 11,549 | 5.3 | _ |
| Trinity | 2.3 | 2.3 | _ | _ | _ | _ | _ | _ | _ | _ | _ |
| Tulare | 23.0 | 24.5 | 98,709 | 4,292 | 34 | 84,487 | 3,454 | 34 | 154 | 6 | 15 |
| Tuolumne | 4.8 | 5.1 | 12,581 | 2,649 | 53 | 12,671 | 2,481 | 48 | 40 | 8 | 10 |
| Ventura | 33.0 | 37.8 | 193,211 | 5,855 | 8 | 171,075 | 4,526 | 10 | 236 | 6 | 16 |
| Yolo | 12.4 | 13.0 | (i) 37,805 | 3,049 | 51 | (i) 28,278 | 2,173 | 49 | 301 | 23 | 1 |
| Yuba | 5.3 | 6.1 | 28,316 | 5,313 | 12 | 27,589 | 4,487 | 12 | 20 | 3 | 34 |

Judicial positions include court commissioners and referees in addition to the number of judges authorized for the court. (B)

Reflects authorized judicial positions adjusted for vacancies, assistance rendered by the court to other courts, and assistance received by the court from assigned judges, temporary judges, commissioners, and referees.

C/A. (D) (G) (J) F/B. I / B.

Notes:

Reports were either incomplete or not submitted for a full year. (i)

The court did not submit a report in this category.

FIGURE 1—Total Filings per Judicial Position and Dispositions per Judicial Position Equivalent Fiscal Years 1997–98 Through 2006–07

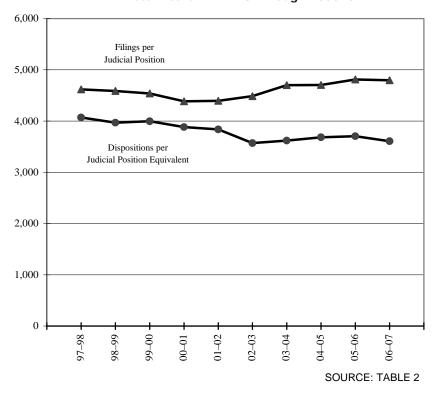
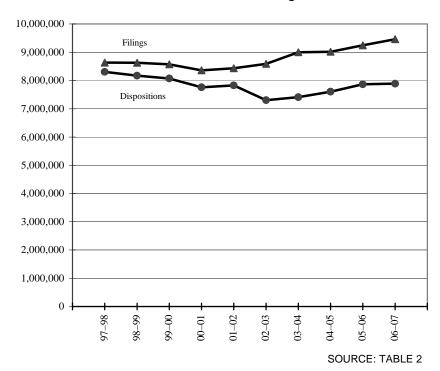


FIGURE 2—Total Filings and Dispositions Fiscal Years 1997–98 Through 2006–07



Filings per Judicial Position and Dispositions per Judicial Position Equivalent Fiscal Years 1997–98 Through 2006–07

| | | Filir | ngs | | Dispos | sitions |
|-------------|-----------|--------------|--------------|-------------|--------------|--------------|
| | | | | Judicial | | Per judicial |
| | Judicial | | Per judicial | position | | position |
| Fiscal year | positions | Total | position | equivalents | Total | equivalent |
| | (A) | (B) | (C) | (D) | (E) | (F) |
| 2006–07 | 1,972 | (a)9,458,064 | 4,796 | 2,187 | (a)7,886,912 | 3,607 |
| 2005–06 | 1,922 | (r)9,243,976 | 4,810 | 2,123 | (r)7,867,274 | 3,705 |
| 2004–05 | 1,917 | (r)9,018,199 | 4,704 | 2,064 | (r)7,603,693 | 3,685 |
| 2003–04 | 1,915 | (r)8,998,857 | 4,700 | 2,048 | (r)7,410,699 | 3,618 |
| 2002–03 | 1,914 | (r)8,585,960 | 4,486 | 2,047 | (r)7,305,447 | 3,569 |
| 2001–02 | 1,919 | (r)8,432,965 | 4,395 | 2,041 | (r)7,827,860 | 3,836 |
| 2000–01 | 1,906 | (r)8,360,200 | 4,386 | 1,998 | (r)7,758,860 | 3,883 |
| 1999–00 | 1,889 | (r)8,570,954 | 4,538 | 2,020 | (r)8,071,784 | 3,996 |
| 1998–99 | 1,880 | 8,626,729 | 4,589 | 2,059 | 8,172,666 | 3,969 |
| 1997–98 | 1,870 | (r)8,634,282 | 4,617 | 2,041 | (r)8,305,598 | 4,069 |

Column Key:

- (A) Judicial positions include authorized commissioners and referees in addition to the number of judges authorized for the court.
- (B) For all types of proceedings. Sum of Table 4 column A; Table 7 column A; and Table 11 columns A, D,
 - G, H, I, J, and K.
- (C) B/A.
- (D) Reflects authorized judicial positions adjusted for assistance rendered by the court and assistance received by the court from assigned judges, temporary judges, temporary commissioners, and referees.
- (E) Sum of Table 4 column A; Table 7 column A; and Table 11 columns A, D, G, H, I, J, and K.
- (F) E/D.

Notes:

- (a) Criminal filings and dispositions are underreported due to incomplete data from some large courts.
 - See Appendix A.
- (r) Revised.

| Number of j | ury trials | | | | | | |
|-------------|------------|--------|-------------|-----------|-----------|---------|---------------|
| | | | | PI/PD/WD | Other | | Probate |
| | | | | civil | civil | Civil | and |
| Fiscal year | Total | Felony | Misdemeanor | unlimited | unlimited | limited | mental health |
| | (A) | (B) | (C) | (D) | (E) | (F) | (G) |
| 2006–07 | 11,549 | 5,908 | 3,910 | 767 | 566 | 359 | 39 |
| 2005–06 | (r) 11,452 | 5,647 | 3,424 | 885 | 640 | 828 | 28 |
| 2004–05 | (r) 9,661 | 4,887 | 2,743 | 919 | 619 | 462 | 31 |
| 2003-04 | (r) 10,861 | 5,346 | 3,007 | 1,085 | 840 | 557 | 26 |
| 2002-03 | 11,726 | 5,878 | 3,140 | 1,284 | 766 | 631 | 27 |
| 2001–02 | 11,975 | 5,418 | 3,901 | 1,193 | 717 | 718 | 28 |
| 2000–01 | 13,627 | 5,615 | 4,796 | 1,431 | 952 | 814 | 19 |
| 1999–00 | 15,124 | 6,197 | 5,035 | 1,678 | 1,165 | 1,029 | 20 |
| 1998–99 | 15,449 | 5,803 | 5,448 | 1,812 | 1,184 | 1,181 | 21 |
| 1997–98 | 14,712 | 5,405 | 5,018 | 1,902 | 1,218 | 1,162 | 7 |

| Jury trials as | s a percentag | e of total dis | positions | | | | |
|----------------|---------------|----------------|-------------|-----------|-----------|---------|---------------|
| | | | | PI/PD/WD | Other | | Probate |
| | | | | civil | civil | Civil | and |
| Fiscal year | Total | Felony | Misdemeanor | unlimited | unlimited | limited | mental health |
| | (A) | (B) | (C) | (D) | (E) | (F) | (G) |
| 2006–07 | 0.6% | 2.8% | 0.4% | 1.7% | 0.6% | 0.1% | 0.1% |
| 2005–06 | 0.6% | 2.5% | 0.3% | 1.8% | 0.7% | 0.2% | 0.1% |
| 2004–05 | 0.5% | 2.3% | 0.3% | 1.8% | 0.7% | 0.1% | 0.1% |
| 2003-04 | 0.6% | 2.7% | 0.3% | 1.5% | 0.9% | 0.1% | 0.1% |
| 2002-03 | 0.6% | 3.0% | 0.3% | 1.7% | 0.8% | 0.1% | 0.1% |
| 2001–02 | 0.5% | 2.9% | 0.3% | 1.8% | 0.8% | 0.1% | 0.1% |
| 2000-01 | 0.6% | 2.9% | 0.4% | 2.2% | 1.0% | 0.2% | 0.0% |
| 1999–00 | 0.7% | 3.1% | 0.4% | 2.7% | 1.3% | 0.2% | 0.1% |
| 1998–99 | 0.6% | 2.8% | 0.4% | 2.7% | 1.3% | 0.2% | 0.0% |
| 1997–98 | 0.6% | 2.5% | 0.4% | 2.7% | 1.3% | 0.2% | 0.0% |

- (A) Percentage of total dispositions is the total number of jury trials divided by total dispositions for the case types in columns *B* through *G*.
- (B) Includes trials where felonies were reduced to misdemeanors.
- (G) 2006–07 data includes mental health jury trials. Previous years' figures include only probate.

Note:

(r) Revised.

FIGURE 3—Civil Unlimited*
Filings and Dispositions
Fiscal Years 1997–98 Through 2006–07

FIGURE 4—Family Law (Marital)
Filings and Dispositions
Fiscal Years 1997–98 Through 2006–07

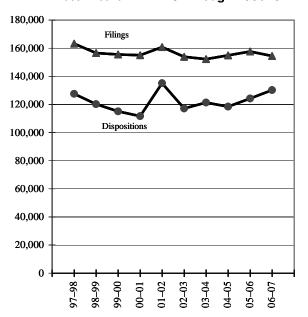


FIGURE 5—Probate and Guardianship Filings and Dispositions Fiscal Years 1997–98 Through 2006–07

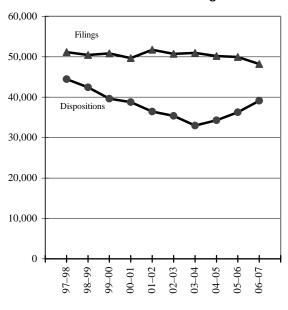
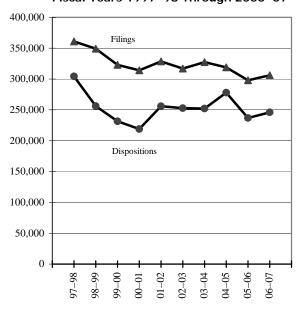


FIGURE 6—Family Law Petition Filings and Dispositions Fiscal Years 1997–98 Through 2006–07



SOURCE: TABLE 4

^{* &}quot;Civil unlimited" refers to all general-jurisdiction civil complaints for damages in excess of \$25,000. Civil petitions, probate, and family law are not included.

FIGURE 7—Limited Civil Filings and Dispositions* Fiscal Years 1997–98 Through 2006–07

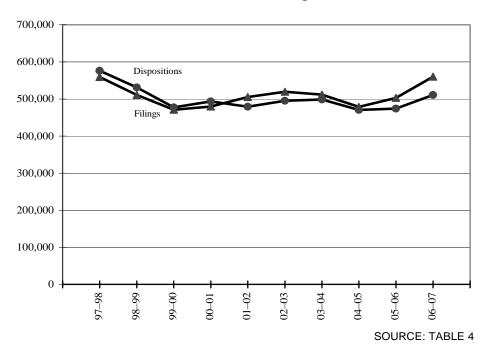
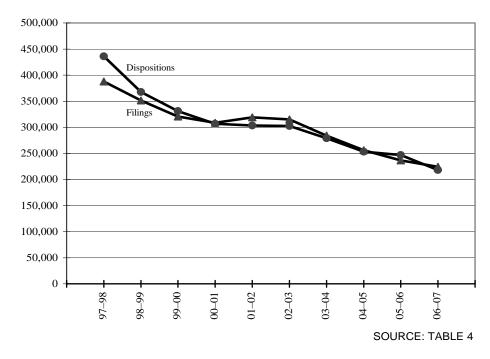


FIGURE 8—Small Claims Filings and Dispositions Fiscal Years 1997–98 Through 2006–07



^{* &}quot;Limited civil" refers to all civil matters with a value of \$25,000 or less, except small claims.

| | | T-4-1 | Matan | | Other civil | 0 | E | F | | | |
|-------------|-------------------|--------------------|---------------------|--------|---------------|-------------------|--------------------|------------------|---------|---------------|--------------|
| | | Total | Motor | Other | complaints | Small | Family | Family | | Lingitad | Cmall |
| Fiscal year | Total civil | unlimited civil | vehicle PI/PD/WD | | and petitions | claims appeals | law (marital) | law petitions | Probate | Limited civil | Small claims |
| riscai yeai | (A) | (B) | (C) | (D) | (E) | appeais (F) | (IIIaiiiai) (G) | (H) | (I) | (J) | (K) |
| Filings | (//) | (<i>D</i>) | (0) | (D) | (-/ | (1) | (0) | (11) | (1) | (0) | (14) |
| 2006–07 | 1,461,111 | 168,158 | 29,818 | 22,231 | 107,411 | 8,698 | 154,480 | 305,976 | 48,195 | 560,050 | 224 252 |
| 2005–06 | (r) 1,418,888 | 173,445 | 31,386 | 24,328 | 108,652 | 9,079 | 157,713 | 298,019 | 49,954 | 503,232 | 236,525 |
| 2004–05 | (r) 1,426,917 | 168,057 | 28,661 | 21,789 | 107,963 | 9,644 | 154,895 | 318,837 | 50,175 | 478,867 | 256,086 |
| 2003–04 | (r) 1,504,438 | 178,320 | 33,121 | 25,056 | 109,350 | 10,793 | 152,237 | 327,199 | 50,965 | 511,621 | 284,096 |
| 2002–03 | (r) 1,550,243 | 193,992 | 49,756 | 29,617 | 114,619 | * | 153,858 | 316,961 | 50,713 | - | 315,148 |
| 2001–02 | 1,571,351 | 205,852 | 52,809 | 29,156 | 123,887 | * | 160,785 | 328,484 | 51,732 | 505,333 | 319,165 |
| 2000–01 | 1,505,122 | 197,874 | 48,929 | 26,260 | 122,685 | * | 154,991 | 314,248 | 49,683 | 479,860 | 308,466 |
| 1999–00 | 1,516,835 | 196,086 | 45,748 | 25,361 | 124,977 | * | 155,517 | 322,969 | 50,837 | 470,852 | 320,574 |
| 1998–99 | 1,597,473 | 179,045 | 44,645 | 25,164 | 109,236 | * | 156,562 | 348,962 | 50,464 | - | 351,475 |
| 1997–98 | 1,700,445 | 178,204 | 42,375 | 26,202 | 109,627 | * | 163,170 | 360,942 | 51,165 | | 387,744 |
| Disposition | าร | | | | | | | | | | |
| 2006–07 | 1,286,517 | 142,227 | 26,502 | 18,180 | 91,204 | 6,341 | 130,213 | 245,931 | 39,123 | 510,907 | 218,116 |
| 2005–06 | (r) 1,267,129 | 149,030 | 27,984 | 21,601 | 92,525 | 6,920 | 124,250 | 236,783 | 36,250 | 474,122 | 246,694 |
| 2004–05 | (r) 1,304,487 | 150,128 | 28,816 | 23,078 | 90,563 | 7,671 | 118,467 | 277,875 | 34,283 | 470,554 | 253,180 |
| 2003-04 | (r) 1,360,826 | 176,802 | 45,172 | 28,716 | 93,894 | 9,020 | 121,355 | 252,173 | 32,973 | 498,597 | 278,926 |
| 2002-03 | (r) 1,376,334 | 172,969 | 48,491 | 28,498 | 95,980 | * | 117,132 | 252,895 | 35,392 | 495,408 | 302,538 |
| 2001–02 | (r) 1,368,923 | 158,869 | 43,892 | 23,358 | 91,619 | * | 135,152 | 255,866 | 36,465 | 479,339 | 303,232 |
| 2000-01 | (r) 1,330,144 | 160,302 | 40,906 | 24,452 | 94,944 | * | 111,642 | 218,808 | 38,779 | 493,706 | 306,907 |
| 1999–00 | 1,349,296 | 154,184 | 40,183 | 22,763 | 91,238 | * | 115,157 | 231,540 | 39,618 | 477,676 | 331,121 |
| 1998–99 | 1,473,549 | 156,146 | 41,219 | 25,675 | 89,252 | * | 120,230 | 256,001 | 42,437 | 531,053 | 367,682 |
| 1997–98 | 1,652,680 | 164,349 | 42,849 | 27,254 | 94,246 | * | 127,509 | 304,203 | 44,458 | 576,270 | 435,891 |
| Disposition | ns per 100 filing | gs | | | | | | | | | |
| 2006–07 | 88 | 85 | 89 | 82 | 85 | 73 | 84 | 80 | 81 | 91 | 97 |
| 2005–06 | 89 | 86 | 89 | 89 | 85 | 76 | 79 | 79 | 73 | 94 | 104 |
| 2004–05 | 91 | 89 | 101 | 106 | 84 | 80 | 76 | 87 | 68 | 98 | 99 |
| 2003–04 | 90 | 99 | 136 | 115 | 86 | 84 | 80 | 77 | 65 | 97 | 98 |
| 2002–03 | 89 | 89 | 97 | 96 | 84 | * | 76 | 80 | 70 | 95 | 96 |
| 2001–02 | 87 | 77 | 83 | 80 | 74 | * | 84 | 78 | 70 | 95 | 95 |
| 2000–01 | 88 | 81 | 84 | 93 | 77 | * | 72 | 70 | 78 | 103 | 99 |
| 1999–00 | 89 | 80 | 88 | 90 | 75 | * | 74 | 69 | 78 | 101 | 105 |
| 1998–99 | 92 | 87 | 92 | 102 | 82 | * | 77 | 73 | 84 | 104 | 105 |
| 1997–98 | 97 | 92 | 101 | 104 | 86 | * | 78 | 84 | 87 | 103 | 112 |

- (A) Sum of C through K. Total civil now includes small claims appeals, F, which were previously included on Table 11 with civil appeals.
- (B) Sum of C through F. Total unlimited civil now includes small claims appeals. Previously, small claims appeals were included on Table 11 with civil appeals.
- (E) Civil complaints and petitions not specified in columns C and D. Prior to the 2004 Court Statistics Report, this case type included miscellaneous family law petitions which are now reported in column H.
- (F) * Previously included on Table 11 with civil appeals.
- (G) Includes dissolutions, legal separations, and nullities.
- (H) Includes DCSS, domestic violence prevention, and other miscellaneous family law petitions.

Note:

(r) Revised.

Fiscal Year 2006-07

| Number of dispositions | | | | | | | |
|---|------------|---------|--------------|--------------------|---------|-------------|----------|
| | | | Dismissals | Other | | After trial | |
| | | Before | for delay in | before | | | Trial de |
| Type of proceeding | Total | hearing | prosecution | trial ^a | By jury | By court | novo |
| | (A) | (B) | (C) | (D) | (E) | (F) | (G) |
| (1) All civil | 1,286,517 | 109 | 76,422 | 993,007 | 1,717 | 209,030 | 6,232 |
| (2) Total unlimited civil | 142,227 | 109 | 9,123 | 110,121 | 1,333 | 15,309 | 6,232 |
| (3) Total PI/PD/WD | 44,682 | _ | 2,643 | 40,058 | 767 | 1,214 | _ |
| (4) Motor vehicles | 26,502 | _ | 1,714 | 24,054 | 347 | 387 | _ |
| (5) Other | 18,180 | _ | 929 | 16,004 | 420 | 827 | _ |
| (6) Other civil complaints and petition | ons 91,204 | _ | 6,480 | 70,063 | 566 | 14,095 | _ |
| (7) Small claims appeals | 6,341 | 109 | _ | - | _ | - | 6,232 |
| (8) Probate | 39,123 | _ | 2,711 | 14,951 | 25 | 21,436 | _ |
| (9) Family law (marital) | 130,213 | _ | 5,770 | 122,892 | _ | 1,551 | _ |
| (10) Family law petitions | 245,931 | _ | 17,665 | 227,717 | _ | 549 | _ |
| (11) Limited civil | 510,907 | _ | 22,323 | 443,095 | 359 | 45,130 | _ |
| (12) Small claims | 218,116 | _ | 18,830 | 74,231 | _ | 125,055 | _ |

| Percentage of dispositions | | | | | | | | | |
|--|-------|---------|--------------|--------------------|---------|-------------|----------|--|--|
| | | | Dismissals | Other | | After trial | | | |
| | | Before | for delay in | before | | | Trial de | | |
| Type of proceeding | Total | hearing | prosecution | trial ^a | By jury | By court | novo | | |
| | (A) | (B) | (C) | (D) | (E) | (F) | (G) | | |
| (1) All civil | 100% | 0.0% | 5.9% | 77.2% | 0.1% | 16.2% | 0.5% | | |
| (2) Total unlimited civil | 100% | 0.1% | 6.4% | 77.4% | 0.9% | 10.8% | 4.4% | | |
| (3) Total PI/PD/WD | 100% | _ | 5.9% | 89.7% | 1.7% | 2.7% | _ | | |
| (4) Motor vehicles | 100% | _ | 6.5% | 90.8% | 1.3% | 1.5% | _ | | |
| (5) Other | 100% | _ | 5.1% | 88.0% | 2.3% | 4.5% | _ | | |
| (6) Other civil complaints and petitions | 100% | _ | 7.1% | 76.8% | 0.6% | 15.5% | _ | | |
| (7) Small claims appeals | 100% | 1.7% | _ | _ | _ | _ | 98.3% | | |
| (8) Probate | 100% | _ | 6.9% | 38.2% | 0.1% | 54.8% | _ | | |
| (9) Family law (marital) | 100% | _ | 4.4% | 94.4% | _ | 1.2% | _ | | |
| (10) Family law petitions | 100% | _ | 7.2% | 92.6% | _ | 0.2% | _ | | |
| (11) Limited civil | 100% | _ | 4.4% | 86.7% | 0.1% | 8.8% | _ | | |
| (12) Small claims | 100% | _ | 8.6% | 34.0% | _ | 57.3% | _ | | |

Column Key:

- (A) Percentages may not add to total because of rounding.
- (B) Data are derived from courts reporting via the Judicial Branch Statistical Information System (JBSIS) and apply to small claims appeals only.

Row Key:

- (1) Sum of (4) through (12).
- (2) Sum of (4) through (7).
- (3) Sum of (4) and (5).

Note:

^a "Other before trial" includes other dismissals and transfers, summary judgments, and all other judgments before trial.

| | General civil unlimited | | | Limited civil | | | Unlawful detainers | | Small claims | | |
|-------------|-------------------------|------------|------|---------------|------------|------|--------------------|---------------------|--------------|---------------------|--|
| | dispo | osed of in | less | dispo | osed of in | less | disposed | disposed of in less | | disposed of in less | |
| | th | an _ mont | hs | tha | an _ mont | hs | than _ | than _ days | | days | |
| Fiscal year | 12 | 18 | 24 | 12 | 18 | 24 | 30 | 45 | 70 | 90 | |
| | (A) | (B) | (C) | (D) | (E) | (F) | (G) | (H) | (1) | (J) | |
| 2006–07 | 68% | 85% | 92% | 93% | 97% | 98% | 58% | 76% | 64% | 78% | |
| 2005–06 | 68% | 85% | 91% | 87% | 94% | 96% | 59% | 76% | 65% | 76% | |
| 2004–05 | 64% | 83% | 91% | 83% | 91% | 94% | 60% | 78% | 70% | 81% | |
| 2003-04 | 65% | 83% | 91% | 86% | 93% | 96% | 60% | 78% | 71% | 83% | |
| 2002-03 | 65% | 84% | 92% | 89% | 95% | 97% | 60% | 78% | 75% | 86% | |

(G), (H) Beginning with 2005–06, data included unlimited unlawful detainers as reported in JBSIS. Previous years contain only limited data.

FIGURE 9—Felony
Filings and Dispositions
Fiscal Years 1997–98 Through 2006–07

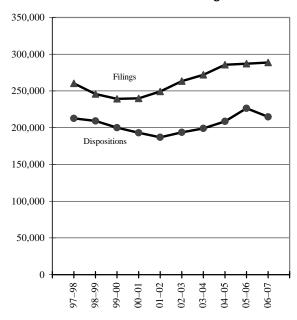


FIGURE 10—Nontraffic Misdemeanor Filings and Dispositions Fiscal Years 1997–98 Through 2006–07

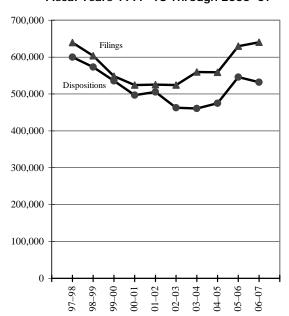


FIGURE 11—Traffic Misdemeanor Filings and Dispositions Fiscal Years 1997–98 Through 2006–07

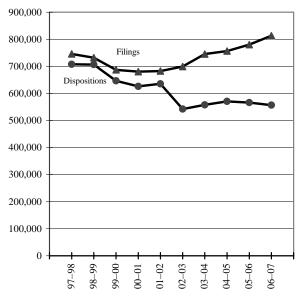
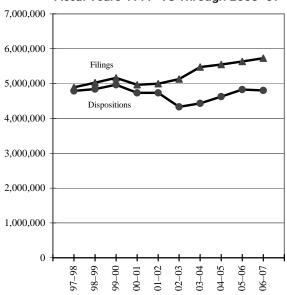


FIGURE 12—Traffic Infraction Filings and Dispositions Fiscal Years 1997–98 Through 2006–07



SOURCE: TABLE 7

| | | | Nontraf | fic | Traffic | | |
|-------------|-------------------|----------|--------------|-------------|--------------|-------------|---------|
| | | | Total | | Total | | Parking |
| Fiscal year | Total | Felonies | misdemeanors | Infractions | misdemeanors | Infractions | appeals |
| | (A) | (B) | (C) | (D) | (E) | (F) | (G) |
| Filings | | | | | | | |
| 2006-07 | (a) 7,817,052 | 288,932 | 640,282 | 347,951 | 812,630 | 5,727,229 | 28 |
| 2005-06 | (r) 7,647,450 | 289,179 | 629,461 | 314,906 | 780,072 | 5,633,775 | 57 |
| 2004-05 | (r) 7,425,543 | 285,578 | 558,819 | 279,443 | 756,330 | 5,545,349 | 24 |
| 2003-04 | (r) 7,334,942 | 271,889 | 559,330 | 283,115 | 745,279 | 5,475,327 | 2 |
| 2002-03 | (r) 6,862,175 | 263,399 | 523,912 | 245,394 | 699,100 | 5,130,368 | 2 |
| 2001–02 | (r) 6,688,409 | 249,247 | 525,129 | 234,568 | 682,715 | 4,996,750 | _ |
| 2000-01 | (r) 6,687,072 | 239,935 | 524,201 | 277,133 | 680,496 | 4,965,307 | _ |
| 1999–00 | (r) 6,882,883 | 239,296 | 547,997 | 242,968 | 686,903 | 5,165,719 | _ |
| 1998–99 | 6,853,164 | 245,757 | 603,516 | 247,138 | 731,741 | 5,025,012 | _ |
| 1997–98 | 6,744,264 | 260,311 | 639,210 | 205,430 | 745,819 | 4,893,494 | _ |
| Disposition | S | | | | | | |
| 2006–07 | (a) 6,446,615 | 214,833 | 531,937 | 343,187 | 556,811 | 4,799,820 | 27 |
| 2005-06 | (r) 6,454,622 | 226,444 | 545,536 | 289,739 | 565,968 | 4,826,879 | 56 |
| 2004-05 | (r) 6,159,443 | 208,539 | 474,894 | 278,943 | 570,612 | 4,626,434 | 21 |
| 2003-04 | (r) 5,915,627 | 198,964 | 460,360 | 266,019 | 557,567 | 4,432,715 | 2 |
| 2002-03 | (r) 5,783,055 | 193,643 | 462,564 | 254,143 | 541,935 | 4,330,769 | 1 |
| 2001–02 | (r) 6,310,882 | 186,888 | 505,552 | 250,917 | 635,380 | 4,732,145 | _ |
| 2000-01 | (r) 6,278,638 | 193,057 | 496,800 | 230,841 | 625,777 | 4,732,163 | _ |
| 1999–00 | (r) 6,570,284 | 200,075 | 535,477 | 222,089 | 646,228 | 4,966,415 | _ |
| 1998–99 | 6,538,834 | 209,308 | 573,134 | 209,223 | 706,281 | 4,840,888 | _ |
| 1997–98 | 6,487,931 | 212,737 | 599,968 | 179,033 | 707,436 | 4,788,757 | _ |
| Disposition | s per 100 filings | · | | | | | |
| 2006–07 | 91 | 74 | 83 | 99 | 69 | 84 | 96 |
| 2005–06 | 91 | 78 | 87 | 92 | 73 | 86 | 98 |
| 2004-05 | 91 | 73 | 85 | 100 | 75 | 83 | 88 |
| 2003–04 | 91 | 73 | 82 | 94 | 75 | 81 | 100 |
| 2002-03 | 91 | 74 | 88 | 104 | 78 | 84 | 50 |
| 2001–02 | 94 | 75 | 96 | 107 | 93 | 95 | _ |
| 2000–01 | 94 | 80 | 95 | 83 | 92 | 95 | _ |
| 1999–00 | 95 | 84 | 98 | 91 | 94 | 96 | _ |
| 1998–99 | 95 | 85 | 95 | 85 | 97 | 96 | _ |
| 1997–98 | 96 | 82 | 94 | 87 | 95 | 98 | _ |

- (A) (B) Since 2001, a felony is counted as one filing and one disposition for each defendant throughout all stages of criminal proceedings. This change eliminated the double counting of defendants who were held to answer certified on guilty pleas, or waived preliminary hearings and reduced the numbers of filings and dispositions
- (G) Data as reported in JBSIS. Reports for prior years were for parking tickets. Parking tickets were transferred to local jurisdictions, and the courts only handle parking appeals.

Notes:

- (a) Criminal dispositions are underreported because of incomplete data from some large courts. See Appendix A.
- Revised. (r)

| Number of dispositions | | | | | | | | | |
|------------------------------|---------|-------------|-------------|-----------------|--|--|--|--|--|
| | | | | Acquittals, | | | | | |
| | | Felony | Misdemeanor | dismissals, and | | | | | |
| Stage of case at disposition | Total | convictions | convictions | transfers | | | | | |
| | (A) | (B) | (C) | (D) | | | | | |
| (1) Total | 212,773 | 140,120 | 28,105 | 44,548 | | | | | |
| (2) Before trial | 206,237 | 135,013 | 27,735 | 43,489 | | | | | |
| (3) After court trial | 628 | 390 | 145 | 93 | | | | | |
| (4) After jury trial | 5,908 | 4,717 | 225 | 966 | | | | | |

| Percentage of dispositions | | | | | | | | | |
|------------------------------|-------|-------------|-------------|-----------------|--|--|--|--|--|
| | | | | Acquittals, | | | | | |
| | | Felony | Misdemeanor | dismissals, and | | | | | |
| Stage of case at disposition | Total | convictions | convictions | transfers | | | | | |
| | (A) | (B) | (C) | (D) | | | | | |
| (1) Total | 100% | 66% | 13% | 21% | | | | | |
| (2) Before trial | 97% | 63% | 13% | 20% | | | | | |
| (3) After court trial | 0% | 0% | 0% | 0% | | | | | |
| (4) After jury trial | 3% | 2% | 0% | 0% | | | | | |

- (A) Percentages may not add to total because of rounding.
- (B) Defendants convicted of one or more felonies. Since 2001, a felony is counted as one filing and one disposition for each defendant throughout all stages of criminal proceedings. This change eliminated the double counting of defendants who were held to answer, certified on guilty pleas, or waived preliminary hearings and reduced the numbers of filings and dispositions reported.
- (C) Defendants convicted of one or more misdemeanors but not convicted of a felony.

Row Key:

- (1) Percentages may not add to total because of rounding.
- (2) Dispositions before the start of trial. Includes felonies reduced to misdemeanors that subsequently went to trial.

Fiscal Year 2006-07

| Number of dispositions | | | | | | | | | |
|-----------------------------|-----------|-------------|--------------|-------------|---------|----------|--|--|--|
| | | | Before trial | After trial | | | | | |
| | | Bail | Guilty | | | | | | |
| Type of proceeding | Total | forfeitures | pleas | Other | By jury | By court | | | |
| | (A) | (B) | (C) | (D) | (E) | (F) | | | |
| (1) Nontraffic misdemeanors | 531,937 | 9,323 | 302,820 | 132,647 | 2,587 | 84,560 | | | |
| (2) Nontraffic infractions | 343,187 | 126,028 | 115,762 | 77,664 | _ | 23,733 | | | |
| (3) Traffic misdemeanors | 556,811 | 31,313 | 420,282 | 89,641 | 1,323 | 14,252 | | | |
| (4) Traffic infractions | 4,799,820 | 1,973,796 | 728,561 | 1,808,370 | _ | 289,093 | | | |

| Percentage of dispositions | | | | | | | | | |
|-----------------------------|-------|-------------|--------------|-------|---------|-------------|--|--|--|
| | | | Before trial | | After | After trial | | | |
| | | Bail | Guilty | | | | | | |
| Type of proceeding | Total | forfeitures | pleas | Other | By jury | By court | | | |
| | (A) | (B) | (C) | (D) | (E) | (F) | | | |
| (1) Nontraffic misdemeanors | 100% | 2% | 57% | 25% | 0% | 16% | | | |
| (2) Nontraffic infractions | 100% | 37% | 34% | 23% | _ | 7% | | | |
| (3) Traffic misdemeanors | 100% | 6% | 75% | 16% | 0% | 3% | | | |
| (4) Traffic infractions | 100% | 41% | 15% | 38% | _ | 6% | | | |

Column Key:

- (A) Percentages may not add to total because of rounding.
- (D) Includes transfers, dismissals, and dismissals after diversion.
- (E) 0% is equal to less than 1%.

| | Felonies disposed of in less than | bindov | Felonies resulting in bindovers or certified pleas in less than _ days | | | Misdemeanors disposed of in less than _ days | | |
|-------------|-----------------------------------|--------|--|-----|-----|--|-----|--|
| Fiscal year | 12 months | 30 | 45 | 90 | 30 | 90 | 120 | |
| | (A) | (B) | (C) | (D) | (E) | (F) | (G) | |
| 2006–07 | 91% | 57% | 66% | 80% | 71% | 86% | 90% | |
| 2005–06 | 91% | 59% | 69% | 82% | 72% | 87% | 90% | |
| 2004–05 | 91% | 59% | 68% | 82% | 70% | 86% | 90% | |
| 2003-04 | 90% | 58% | 68% | 83% | 70% | 87% | 91% | |
| 2002-03 | 90% | 56% | 67% | 82% | 70% | 87% | 91% | |

- (A) This column consists only of cases in which defendants were held to answer or were certified on guilty pleas. Processing time is based on the time from first appearance in limited-jurisdiction court to final disposition.
- (B)–(D) Based on the time from filing of the initial complaint to certified plea, bindover, or dismissal at or before preliminary hearing.

Fiscal Years 1997-98 Through 2006-07

| | Juvenile | delinque | ncy | Juvenile | depende | ency | | Appe | als | Habeas | corpus |
|-------------|----------------|----------|--------|------------|----------|--------|------------|------------|-----------|-----------|-----------|
| | | | Subse- | | | Subse- | Mental | | | | |
| Fiscal year | Total | Original | quent | Total | Original | quent | health | Civil | Criminal | Criminal | Other |
| | (A) | (B) | (C) | (D) | (E) | (F) | (G) | (H) | (1) | (J) | (K) |
| Filings | | | | | | | | | | | |
| 2006-07 | 104,186 | 71,667 | 32,519 | 45,248 | 38,602 | 6,646 | 14,456 | 1,253 | 2,982 | 8,232 | 3,544 |
| 2005-06 | (r) 105,778 | 73,455 | 32,323 | (r) 43,239 | 37,375 | 5,864 | (r) 14,433 | 1,311 | 2,729 | (r)6,462 | (r) 3,686 |
| 2004-05 | (r) 94,487 | 65,405 | 29,082 | (r) 41,766 | 36,022 | 5,744 | (r) 14,031 | 1,311 | 2,655 | 7,993 | (r) 3,496 |
| 2003-04 | (r) 93,508 | 64,060 | 29,448 | (r) 38,937 | 33,264 | 5,673 | (r) 13,882 | 1,083 | 2,917 | 6,184 | (r) 2,966 |
| 2002-03 | (r) 92,895 | 62,418 | 30,477 | (r) 40,762 | 34,326 | 6,436 | (r) 12,559 | (r) 13,168 | 2,894 | 7,075 | (r) 4,189 |
| 2001-02 | 94,516 | 63,724 | 30,792 | (r) 40,846 | 34,560 | 6,286 | (r) 11,311 | 13,616 | 3,079 | 5,528 | (r) 4,309 |
| 2000-01 | 94,835 | 62,732 | 32,103 | (r) 38,693 | 32,212 | 6,481 | (r) 9,227 | 11,943 | 2,750 | 5,601 | (r) 4,957 |
| 1999–00 | 97,057 | 62,746 | 34,311 | (r) 40,740 | 32,658 | 8,082 | (r) 8,037 | 11,737 | 3,078 | 5,509 | (r) 5,078 |
| 1998–99 | 101,140 | 64,459 | 36,681 | (r) 41,901 | 33,837 | 8,064 | 6,604 | 13,036 | 3,443 | 5,036 | 4,932 |
| 1997–98 | 106,807 | 68,762 | 38,045 | 46,178 | 38,215 | 7,963 | 7,304 | 15,068 | 3,668 | 5,419 | (r) 5,129 |
| Disposition | s | | | | | | | | | | |
| 2006-07 | 88,106 | 59,417 | 28,689 | 37,420 | 35,606 | 1,814 | 13,467 | 1,742 | 2,787 | 7,173 | 3,085 |
| 2005-06 | (r) 84,625 | 56,988 | 27,637 | 34,437 | 32,647 | 1,790 | (r) 14,128 | (r) 1,386 | (r) 2,679 | (r) 5,237 | (r) 3,031 |
| 2004–05 | (r) 77,378 | 53,310 | 24,068 | (r) 35,526 | 33,602 | 1,924 | (r) 13,264 | (r) 1,656 | 2,653 | 6,321 | (r) 2,965 |
| 2003-04 | (r) 75,672 | 52,405 | 23,267 | (r) 34,295 | 31,870 | 2,425 | (r) 12,127 | 1,547 | 2,873 | 5,167 | (r) 2,565 |
| 2002-03 | (r) 74,091 | 51,001 | 23,090 | (r) 38,663 | 34,571 | 4,092 | (r) 9,859 | 11,247 | 2,481 | 6,192 | (r) 3,525 |
| 2001–02 | 79,113 | 54,187 | 24,926 | 38,149 | 33,738 | 4,411 | (r) 8,860 | 10,451 | 2,553 | 5,167 | (r) 3,762 |
| 2000-01 | 84,006 | 57,039 | 26,967 | 35,830 | 30,443 | 5,387 | (r) 6,863 | 11,094 | 2,817 | 5,181 | (r) 4,287 |
| 1999–00 | 85,271 | 57,277 | 27,994 | (r) 37,750 | 30,765 | 6,985 | (r) 6,065 | 10,582 | 3,123 | 5,001 | (r) 4,412 |
| 1998–99 | 92,028 | 60,307 | 31,721 | (r) 37,978 | 31,496 | 6,482 | 6,290 | 11,667 | 3,170 | 4,692 | 4,458 |
| 1997–98 | 90,871 | 59,453 | 31,418 | 41,377 | 34,549 | 6,828 | 6,708 | 13,033 | 3,557 | 4,823 | (r) 4,618 |
| Disposition | s per 100 fili | ngs | | | | | | | | | |
| 2006–07 | 85 | 83 | 88 | 83 | 92 | 27 | 93 | 139 | 93 | 87 | 87 |
| 2005-06 | 80 | 78 | 86 | 80 | 87 | 31 | 98 | 106 | 98 | 81 | 82 |
| 2004–05 | 82 | 82 | 83 | 85 | 93 | 33 | 95 | 126 | 100 | 79 | 85 |
| 2003-04 | 81 | 82 | 79 | 88 | 96 | 43 | 87 | 143 | 98 | 84 | 86 |
| 2002-03 | 80 | 82 | 76 | 95 | 101 | 64 | 79 | 85 | 86 | 88 | 84 |
| 2001-02 | 84 | 85 | 81 | 93 | 98 | 70 | 78 | 77 | 83 | 93 | 87 |
| 2000–01 | 89 | 91 | 84 | 93 | 95 | 83 | 74 | 93 | 102 | 93 | 86 |
| 1999–00 | 88 | 91 | 82 | 93 | 94 | 86 | 75 | 90 | 101 | 91 | 87 |
| 1998–99 | 91 | 94 | 86 | 91 | 93 | 80 | 95 | 89 | 92 | 93 | 90 |
| 1997–98 | 85 | 86 | 83 | 90 | 90 | 86 | 92 | 86 | 97 | 89 | 90 |

Column Key:

- (A) B+C.
- (D) E + F.
- (H) Beginning with the 2005 Court Statistics Report, small claims appeal were removed from this table and included in Table 4 column F.
- (J) Habeas corpus petitions of criminal defendants seeking judicial release from alleged illegal restraints.

Notes:

(r) Revised.

Superior Courts

FIGURE 13—Juvenile Delinquency Filings and Dispositions Fiscal Years 1997–98 Through 2006–07

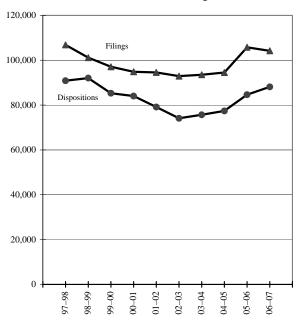


FIGURE 14—Juvenile Dependency Filings and Dispositions Fiscal Years 1997–98 Through 2006–07

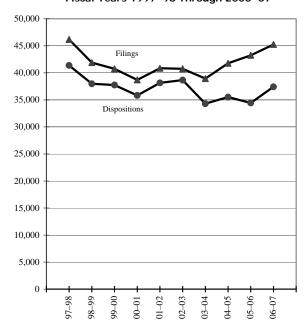


FIGURE 15—Mental Health Filings and Dispositions Fiscal Years 1997-98 Through 2006-07

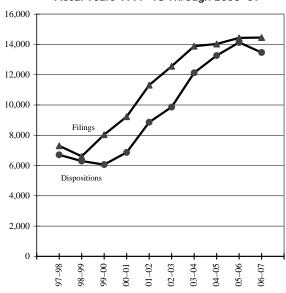
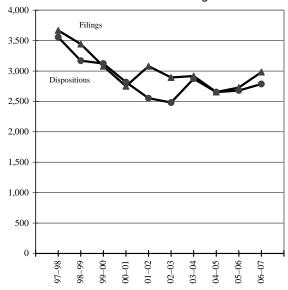


FIGURE 16—Criminal Appeal Filings and Dispositions* Fiscal Years 1997–98 Through 2006–07



SOURCE: TABLE 11

^{*} Figure 16 excludes civil appeals because of a new definition.

Fiscal Years 1997-98 Through 2006-07

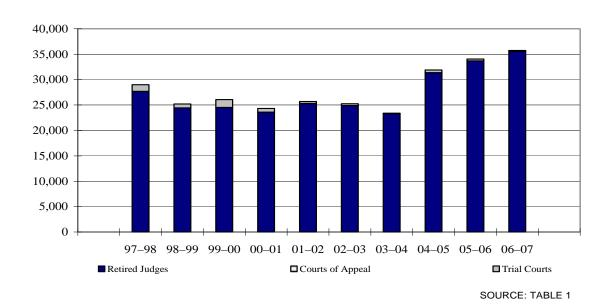
| | Judicial positions | | | | | | | | |
|-------------|--------------------|--------|-------|-------------------------------|----------|-------------|--|--|--|
| | | | Subc | Subordinate judicial officers | | | | | |
| Fiscal year | Total | Judges | Total | Commissioners | Referees | equivalents | | | |
| | (A) | (B) | (C) | (D) | (E) | (F) | | | |
| 2006–07 | 1,972 | 1,548 | 424 | 397 | 27 | 2,187 | | | |
| 2005–06 | 1,922 | 1,498 | 424 | 397 | 27 | 2,123 | | | |
| 2004–05 | 1,917 | 1,498 | 419 | 386 | 33 | 2,064 | | | |
| 2003-04 | 1,915 | 1,498 | 417 | 382 | 35 | 2,048 | | | |
| 2002-03 | 1,914 | 1,498 | 416 | 380 | 36 | 2,047 | | | |
| 2001–02 | 1,919 | 1,498 | 421 | 384 | 37 | 2,041 | | | |
| 2000–01 | 1,906 | 1,498 | 408 | 377 | 31 | 1,998 | | | |
| 1999–00 | 1,889 | 1,479 | 410 | 371 | 38 | 2,020 | | | |
| 1998–99 | 1,880 | 1,479 | 401 | 364 | 37 | 2,059 | | | |
| 1997–98 | 1,870 | 1,480 | 390 | 351 | 38 | 2,041 | | | |

Column Key:

- (A) B+C.
- (C) D + E. Total may not match exactly because of rounding caused by part-time commissioner and referee positions.
- (F) Reflects authorized judicial positions adjusted for vacancies, assistance rendered by the court, and assistance received by the court from assigned judges, temporary judges, commissioners, and referees.

M Judicial Assistance

FIGURE 1—Days of Assistance Rendered by Judge Source Fiscal Years 1997–98 Through 2006–07



Note:

Assistance rendered by the Courts of Appeal was less than 25 days and is not visible on this graph.

Fiscal Years 1997-98 Through 2006-07

| | | ays rendered b | y judge source | |
|--------------------------------|--------|----------------|-----------------|-----------------|
| | | Retired | Court of Appeal | Trial cour |
| Fiscal year | Total | judges | justices | judges |
| | (A) | (B) | (C) | (D) |
| Days received by all courts | | | | |
| 2006–07 | 35,729 | 35,554 | 17 | 158 |
| 2005–06 | 34,045 | 33,691 | 0 | 354 |
| 2004–05 | 31,896 | 31,364 | 0 | 532 |
| 2003–04 | 23,393 | 23,320 | 0 | 73 |
| 2002–03 | 25,265 | 24,889 | 0 | 376 |
| 2001–02 | 25,700 | 25,289 | 8 | 404 |
| 2000–01 | 24,319 | 23,586 | 6 | 727 |
| 1999–00 | 26,085 | 24,516 | 4 | 1,565 |
| 1998–99 | 25,211 | 24,429 | 17 | 765 |
| 1997–98 | 29,010 | 27,666 | 8 | 1,336 |
| Days received by Courts of App | peal | | | |
| 2006–07 | 545 | 528 | 17 | (|
| 2005–06 | 413 | 73 | 0 | 340 |
| 2004–05 | 465 | 0 | 0 | 468 |
| 2003–04 | 44 | 0 | 0 | 44 |
| 2002–03 | 275 | 0 | 0 | 27 |
| 2001–02 | 232 | 0 | 0 | 23 |
| 2000–01 | 836 | 216 | 0 | 620 |
| 1999–00 | 1,201 | 126 | 0 | 1,07 |
| 1998–99 | 601 | 128 | 0 | 473 |
| 1997–98 | 1,082 | 78 | 0 | 1,004 |
| Days received by trial courts | | | | |
| 2006–07 | 35,184 | 35,026 | 0 | 158 |
| 2005–06 | 33,632 | 33,618 | 0 | 14 |
| 2004–05 | 31,431 | 31,364 | 0 | 6 |
| 2003–04 | 23,349 | 23,320 | 0 | 29 |
| 2002-03 | 24,990 | 24,889 | 0 | 10 ² |
| 2001–02 | 25,469 | 25,289 | 8 | 172 |
| 2000–01 | 23,483 | 23,370 | 6 | 106 |
| 1999–00 | 24,884 | 24,390 | 4 | 490 |
| 1998–99 | 24,611 | 24,301 | 17 | 292 |
| 1997–98 | 27,928 | 27,588 | 8 | 332 |

Column Key:

(A) Components may not add to total because of rounding. Includes only assistance rendered by judges through assignments. Does not include assistance rendered by commissioners, referees, and temporary judges.

My Appendixes

Appendix A Courts With Incomplete Data as of End of Reporting Period

E-form/JBSIS report type 4a Appellate Court of Appeals E-form/JBSIS report type 4b Appellate Division Appeals

E-form/JBSIS report type 5a Limited Civil
E-form/JBSIS report type 5b Unlimited Civil
E-form/JBSIS report type 6a Family Law
E-form report type 7a/7b Felony 1 and 2
JBSIS report type 7c Felony 3

E-form/JBSIS report type 8a Juvenile Delinquency
E-form/JBSIS report type 9a Juvenile Dependency

E-form/JBSIS report type 10a Mental Health

E-form/JBSIS report type 11a Misdemeanors and Infractions

E-form/JBSIS report type 12a Probate
E-form/JBSIS report type 13a Small Claims

| Court | Report | Missing Period, Fiscal Year 2006–2007 | | | |
|--------------|--|--|--|--|--|
| Amador | E-form report types 4b, 5a, 5b, 6a, 7a, 7b, 8a, 9a, 10a, 11a, 12a, 13a | Reports submitted, but do not include disposition data | | | |
| Colusa | E-form report type 7a | June 2007 | | | |
| Contra Costa | E-Form report types 8a, 9a | July 2006–June 2007 (Reports submitted but do not include juvenile delinquency and dependency disposition data) | | | |
| Del Norte | E-form report type 5a | September–November 2006 | | | |
| Fresno | E-form report types 6a, 8a, 9a, 11a | July 2006–June 2007 (Reports submitted but do not include family law, juvenile delinquency/dependency, and nontraffic/traffic infractions disposition data) | | | |
| Mariposa | E-form report types 4b, 5a, 5b, 6a, 7a, 7b, 8a, 9a, 10a, 11a, 12a, 13a | Data not submitted for entire year* | | | |
| Orange | E-form report types 7a, 7b, 11a | July 2006–June 2007 (Reports submitted but do not include felony and nontraffic/traffic misdemeanor and infractions disposition | | | |

^{*} The court is experiencing problems with its case management system and is working with its provider to correct inaccurate or incomplete data.

| | | data) |
|---------|--|-------------------------------------|
| Sierra | JBSIS report types 4b, 5a, 5b, 6a, 7c, 8a, 9a, 10a, 11a, 12a, 13a | Data not submitted for entire year* |
| Trinity | E-form report types 4b, 5a, 5b, 6a, 7a, 7b, 8a, 9a, 10a, 11a, 12a, 13a | Data not submitted for entire year* |
| Yolo | E-form report type 4b | July 2006, January–June 2007 |

^{*} The court is experiencing problems with its case management system and is working with its provider to correct inaccurate or incomplete data.

APPENDIX B Supreme Court Glossary

The definitions in this glossary are intended only to provide context and a general understanding of the information contained in this publication. They are not to be relied on as legal authority or cited as authoritative.

attorney disciplinary proceedings Proceedings concerning possible suspension, disbarment, and public or private reproval of attorneys for alleged violations of law or rules of professional conduct. Also, proceedings in which opinions are issued on petitions by attorneys for full review of State Bar recommendations or on petitions for reinstatement from previously disbarred attorneys. Recommendations of the State Bar are reviewed by the Supreme Court as a matter of course.

automatic appeal A criminal appeal by operation of law, directly from a superior court to the Supreme Court, upon imposition of a death penalty sentence.

civil Pertaining to an appeal or original proceeding in a case that is neither a criminal nor a juvenile delinquency case.

criminal Pertaining to an appeal or original proceeding in a case charging the violation of criminal law.

depublished opinion A Court of Appeal opinion that the Court of Appeal has certified for publication but that the Supreme Court, acting under its constitutional power over opinion publication, directs the Reporter of Decisions not to publish in the *Official Reports*, and that may be cited or relied upon only in limited circumstances (see Cal. Rules of Court, rule 977(b)).

original proceedings Petitions for writs within the Supreme Court's original jurisdiction. The most common types are mandamus and prohibition, which may relate to either civil or criminal matters, and habeas corpus.

petition for review A request for Supreme Court review of a Court of Appeal decision.

petition for review denied An order by the Supreme Court declining review of a Court of Appeal decision.

petition for review granted An order by the Supreme Court granting review of a Court of Appeal decision.

petition for review granted and held An order by the Supreme Court granting review of a Court of Appeal decision that will be held until a lead case addressing a related issue has been decided by the Supreme Court.

petition for review granted and transferred An order by the Supreme Court granting review of a Court of Appeal decision but transferring review of the case to a Court of Appeal without additional action by the Supreme Court.

request for publication or depublication
A case in which the sole relief requested is for
the Supreme Court to order that a Court of
Appeal decision be either published or
depublished.

written opinion The written decision, with reasons stated, that determines the outcome of a Supreme Court case. For each case or group of consolidated cases, only one opinion is reported in these tables. Concurring and dissenting opinions are not included.

APPENDIX C

Courts of Appeal Glossary

The definitions in this glossary are intended only to provide context and a general understanding of the information contained in this publication. They are not to be relied on as legal authority or cited as authoritative.

appeal A proceeding for direct review of a judgment of an appealable order of a trial court. Excludes collateral review by means of an original proceeding. (See "civil appeal" and "criminal appeal.")

civil appeal An appeal in a case that is neither a criminal nor a juvenile delinquency case.

civil original proceeding Any original proceeding in which the underlying case is not related to a violation of criminal law.

Court of Appeal The California court that hears (1) appeals in all noncapital cases in which a superior court has original jurisdiction and (2) appeals under other special circumstances, as prescribed by law.

criminal appeal An appeal from the judgment or order in a case charging a violation of criminal law.

criminal original proceeding Any original proceeding in which the underlying case is related to a violation of criminal law.

disposition Termination of an appeal or original proceeding. Court of Appeal dispositions are either by written opinion or without opinion (with or without a record filed).

fully briefed appeal A pending appeal in which all briefs have been filed.

median time In a listing where time values are placed in order from shortest to longest, the value with half of the cases above it and half below it.

90th percentile time In a listing where time values are placed in order from shortest to longest, the value with 10 percent of the cases above it and 90 percent below it.

notice filed The filing of a notice of appeal in the superior court, initiating the appellate process.

original proceedings Cases commenced in an appellate court, commonly called writ proceedings. The most common are writs of mandamus and prohibition, usually seeking an order addressed to a lower court, and writs of habeas corpus, usually addressed to a person holding another in official custody. (See "civil original proceeding" and "criminal original proceeding.")

pending appeal An appeal awaiting decision.

record filed The filing of the trial court clerk's transcript (copies of documents filed in the case) and the reporter's transcript (the typed version of oral proceedings).

APPENDIX D Superior Courts Glossary

The definitions in this glossary are intended only to provide context and a general understanding of the information contained in this publication. They are not to be relied on as legal authority or cited as authoritative.

appeal A proceeding for direct review of a civil or criminal judgment from a limited-jurisdiction case, including small claims matters.

commissioner A substitute judicial officer, employed by the court, who performs judicial or quasi-judicial duties assigned to him or her. A commissioner may be authorized to decide only limited pretrial issues of fact and law or to conduct complete trials. Commissioners frequently act as temporary judges.

disposition Termination of a proceeding. Civil dispositions before trial include transfers to another trial court, dismissals, summary judgments, and other judgments before trial. Criminal dispositions before trial include transfers to another trial court, sentences after pleas of guilty or no contest, and dismissals. Civil dispositions after trial include entry of judgment after jury trial and court trial. Criminal dispositions after trial include acquittals, grants of probation, and sentences after conviction.

family law (marital) Proceedings in which a petition has been filed for dissolution or voiding of a marriage or for legal separation.

family law petitions Family law cases other than marital cases, such as domestic violence petitions and petitions filed by the Department of Child Support Services (DCSS) for reimbursement of child support.

felony A criminal case alleging an offense punishable by imprisonment in a state prison or by death.

filings in civil matters Civil cases for which complaints or petitions have been filed.

filings in criminal matters The number of defendants against whom criminal charges have been filed.

filings in juvenile matters The number of minors who are the subjects of petitions.

judgeship A judicial position conferring power to exercise the full legal authority of the court in which the judge sits (by selection or assignment). "Judgeships" is the number of positions authorized by law, whether filled or vacant.

judicial position equivalents An estimate of the number of judicial officers who were present and available to conduct court business. The number includes authorized judgeships (adjusted to reflect judicial vacancies and assistance given to other courts) and assistance received from assigned judges, full-time and part-time commissioners and referees, and temporary judges serving by stipulation of the parties; it excludes assistance provided under blanket assignments.

judicial positions The number of judgeships authorized by law, plus positions of referees and commissioners.

juvenile delinquency proceedings Petitions filed under Welfare and Institutions Code section 602, alleging violation of a criminal statute, and petitions filed under Welfare and Institutions Code section 601, alleging that a minor is beyond the control of parents or guardians but has not violated any law. An original petition commences a delinquency proceeding. A subsequent petition adds allegations against a minor child who is already subject to the court's jurisdiction.

juvenile dependency proceedings Petitions filed under Welfare and Institutions Code section 300, seeking to make a minor child a ward of the court because of abuse or neglect. An *original petition* commences a dependency proceeding. A *subsequent petition* adds allegations regarding a minor child who is already subject to the court's jurisdiction.

limited civil All civil matters with a value of \$25,000 or less, except small claims matters.

mental health proceedings Selected proceedings to detain a person under the Lanterman-Petris-Short Act; proceedings to examine or detain a person as a mentally retarded individual, a narcotic addict, a mentally disordered prisoner at the time of parole or termination of parole, or a mentally disordered sex offender for a crime committed before January 1, 1982; and proceedings to determine the current sanity of a criminal defendant.

motor vehicle personal injury, death, and property damage Actions for damages in excess of \$25,000 for physical injury to persons and property and actions for wrongful death related to motor vehicle accidents.

nontraffic infractions Nontraffic violations of state statutes or local ordinances specified as infractions.

nontraffic misdemeanors Misdemeanors including intoxication complaints and violations of the Penal Code, local city and county ordinances, and the Fish and Game Code.

other civil complaints and petitions Cases not covered in any other civil case category, including complaints for declaratory relief only, mechanics' liens, and petitions for partnership and corporate governance. If the requested relief is for money, it must be in excess of \$25,000 to be filed as a general-jurisdiction case.

parking appeal A proceeding for direct review of a judgment in a parking case.

personal injury, death, and property damage All actions for damages in excess of \$25,000 for physical injury to persons and property and all actions for wrongful death.

probate and guardianship All probate proceedings, will contests, guardianship and conservatorship proceedings (including conservatorship proceedings under the Lanterman-Petris-Short Act), and petitions to compromise minors' claims (when not part of a pending action or proceeding).

reduced to misdemeanor Cases in which a charge originally filed as a felony is disposed of as a misdemeanor.

referee A subordinate judicial officer employed by a county to handle matters assigned by the court, such as traffic law violations.

small claims All matters filed in small claims court (value of \$5,000 or less).

traffic infractions Traffic-related violations of state statutes or city or county ordinances specified as infractions, excluding parking violations.

traffic misdemeanors Violations of Vehicle Code sections 20002 (hit and run, property damage), 23104 (reckless driving, causing injury), and 23152 (driving under the influence of alcohol or drugs) and all other traffic misdemeanors.

unlimited civil All civil matters with a value of more than \$25,000.

APPENDIX E County Tables

Jury Trials by County and Type of Proceeding Fiscal Year 2006–07

Superior Courts Table 3a

| | | | | PI/PD/WD | Other | | Probate |
|-----------------|------------|--------|-------------|-----------|-----------|---------|---------------|
| | | | | Unlimited | Unlimited | Limited | and |
| COUNTY | Total | Felony | Misdemeanor | Civil | Civil | Civil | Mental Health |
| | (A) | (B) | (C) | (D) | (E) | (F) | (G) |
| STATEWIDE | 11,549 | 5,908 | 3,910 | 767 | 566 | 359 | 39 |
| ALAMEDA | 223 | 111 | 41 | 30 | 32 | 9 | 0 |
| ALPINE | 3 | 0 | 1 | 0 | 2 | 0 | 0 |
| AMADOR | | | _ | _ | | | |
| BUTTE | 44 | 28 | 13 | 1 | 2 | 0 | 0 |
| CALAVERAS | 13 | 2 | 5 | 3 | 2 | 1 | 0 |
| COLUSA | (i) 3 | 2 | 1 | 0 | 0 | 0 | 0 |
| CONTRA COSTA | 305 | 113 | 170 | 10 | 5 | 7 | 0 |
| DEL NORTE | (i) 12 | 5 | 7 | 0 | 0 | 0 | 0 |
| EL DORADO | 112 | 31 | 40 | 4 | 5 | 28 | 4 |
| FRESNO | (i) 253 | 127 | 78 | 26 | 14 | 7 | 1 |
| GLENN | 5 | 2 | 2 | 1 | 0 | 0 | 0 |
| HUMBOLDT | 95 | 39 | 39 | 10 | 6 | 0 | 1 |
| IMPERIAL | 30 | 4 | 21 | 3 | 2 | 0 | 0 |
| INYO | 11 | 2 | 0 | 1 | 8 | 0 | 0 |
| KERN | 277 | 161 | 92 | 15 | 6 | 3 | 0 |
| KINGS | 41 | 38 | 3 | 0 | 0 | 0 | 0 |
| LAKE | 51 | 35 | 14 | 1 | 1 | 0 | 0 |
| LASSEN | 9 | 8 | 0 | 0 | 0 | 1 | 0 |
| LOS ANGELES | 3,677 | 2,098 | 1,055 | 236 | 122 | 164 | 2 |
| MADERA | 50 | 26 | 18 | 2 | 3 | 1 | 0 |
| MARIN | 105 | 32 | 63 | 4 | 6 | 0 | 0 |
| MARIPOSA | _ | | _ | _ | _ | | _ |
| MENDOCINO | 80 | 28 | 42 | 1 | 5 | 3 | 1 |
| MERCED | 22 | 7 | 7 | 1 | 6 | 1 | 0 |
| MODOC | 6 | 3 | 3 | 0 | 0 | 0 | 0 |
| MONO | 3 | 0 | 0 | 1 | 0 | 2 | 0 |
| MONTEREY | 72 | 33 | 25 | 9 | 5 | 0 | 0 |
| NAPA | 44 | 20 | 15 | 2 | 5 | 1 | 1 |
| NEVADA | 26 | 9 | 14 | 1 | 2 | 0 | 0 |
| ORANGE | (i) 123 | | | 45 | 59 | 19 | 0 |
| PLACER | 81 | 30 | 36 | 7 | 4 | 4 | 0 |
| PLUMAS | 6 | 4 | 1 | 0 | 0 | 1 | 0 |
| RIVERSIDE | 877 | 583 | 280 | 6 | 7 | 1 | 0 |
| SACRAMENTO | 892 | 600 | 254 | 22 | 8 | 8 | 0 |
| SAN BENITO | 6 | 2 | 3 | 0 | 1 | 0 | 0 |
| SAN BERNARDINO | 292 | 151 | 108 | 8 | 12 | 13 | 0 |
| SAN DIEGO | 956 | 380 | 390 | 62 | 78 | 46 | 0 |
| SAN FRANCISCO | 509 | 254 | 65 | 136 | 45 | 9 | 0 |
| SAN JOAQUIN | 118 | 77 | 14 | 13 | 9 | 4 | 1 |
| SAN LUIS OBISPO | 36 | 14 | 8 | 7 | 7 | 0 | 0 |
| SAN MATEO | 139 | 52 | 72 | 6 | 8 | 1 | 0 |
| SANTA BARBARA | 73 | 29 | 27 | 7 | 10 | 0 | 0 |
| SANTA CLARA | 291 | 136 | 103 | 16 | 10 | 3 | 23 |
| SANTA CRUZ | 59 | 10 | 35 | 4 | 7 | 1 | 23 |
| SHASTA | 133 | 79 | 37 | 8 | 6 | 3 | 0 |
| SIERRA | | 19 | 3/ | ٥ | О | 3 | 0 |
| SISKIYOU | | 6 | 5 | 0 | 2 | 1 | |
| SOLANO | | 96 | | 9 | | | |
| SONOMA | 199 107 | 38 | 87 39 | 17 | 8 | 2 | 1 |

| | | | | PI/PD/WD | Other | | Probate |
|------------|--------|--------|-------------|-----------|-----------|---------|---------------|
| | | | | Unlimited | Unlimited | Limited | and |
| COUNTY | Total | Felony | Misdemeanor | Civil | Civil | Civil | Mental Health |
| | (A) | (B) | (C) | (D) | (E) | (F) | (G) |
| STATEWIDE | 11,549 | 5,908 | 3,910 | 767 | 566 | 359 | 39 |
| STANISLAUS | 275 | 133 | 114 | 11 | 13 | 4 | 0 |
| SUTTER | 23 | 12 | 6 | 4 | 1 | 0 | 0 |
| TEHAMA | 16 | 14 | 2 | 0 | 0 | 0 | 0 |
| TRINITY | _ | _ | _ | _ | _ | _ | _ |
| TULARE | 154 | 64 | 78 | 4 | 7 | 1 | 0 |
| TUOLUMNE | 40 | 18 | 18 | 3 | 1 | 0 | 0 |
| VENTURA | 236 | 81 | 122 | 9 | 18 | 6 | 0 |
| YOLO | 301 | 69 | 232 | 0 | 0 | 0 | 0 |
| YUBA | 20 | 12 | 5 | 1 | 2 | 0 | 0 |

Column Key:

Includes trials for defendants whose felony charges were reduced to misdemeanors before the start of trial.

Notes:

(i) 0 or — Incomplete data; reports were submitted for less than a full year.

The court reported that no cases occurred or the court did not submit a report in this category.

Total Civil Filings by County and Case Type Fiscal Year 2006–07

| | | | 1 | | | | | | | | |
|-----------------|-------------|-----------|----------|--------|-------------|---------|-----------|-----------|----------|---------------|---------|
| | | Total | Motor | | Other Civil | 0 | | - | | | |
| | | | | 0.11 | | Small | Family | Family | | I See Stee of | 0 |
| OOLINITY/ | T . 10: " | Unlimited | Vehicle | | Complaints | Claims | Law | Law | 5 | Limited | Small |
| COUNTY | Total Civil | | PI/PD/WD | | & Petitions | Appeals | (Marital) | Petitions | Probate | Civil | Claims |
| | (A) | (B) | (C) | (D) | (E) | (F) | (G) | (H) | (1) | (J) | (K) |
| STATEWIDE | 1,461,111 | 168,158 | 29,818 | 22,231 | 107,411 | 8,698 | 154,480 | 305,976 | 48,195 | 560,050 | 224,252 |
| ALAMEDA | 51,179 | 8,731 | 1,160 | 867 | 6,287 | 417 | 5,399 | 9,249 | 2,043 | 17,944 | 7,813 |
| ALPINE | 124 | 43 | 17 | 0 | 26 | 0 | 4 | 33 | 3 | 30 | 11 |
| AMADOR | 1,195 | 173 | 32 | 23 | 118 | 0 | 224 | 212 | 88 | 344 | 154 |
| BUTTE | 8,511 | 704 | 146 | 85 | 432 | 41 | 1,155 | 2,415 | 550 | 2,643 | 1,044 |
| CALAVERAS | 1,652 | 281 | 36 | 16 | 229 | 0 | 229 | 431 | 88 | 432 | 191 |
| COLUSA | 607 | 66 | 13 | 6 | 46 | 1 | 95 | 195 | 45 | 163 | 43 |
| CONTRA COSTA | 33,966 | 4,822 | 587 | 488 | 3,485 | 262 | 3,839 | 6,888 | 1,410 | 11,738 | 5,269 |
| DEL NORTE | (i) 1,337 | 426 | 14 | 31 | 380 | 1 | 166 | 341 | 70 | 184 | 150 |
| EL DORADO | 5,912 | 631 | 158 | 116 | 318 | 39 | 1,004 | 1,479 | 137 | 1,771 | 890 |
| FRESNO | 37,730 | 3,064 | 790 | 337 | 1,813 | 124 | 4,158 | 11,363 | 1,097 | 13,952 | 4,096 |
| GLENN | 1,106 | 105 | 1 | 2 | 102 | 0 | 155 | 438 | 61 | 273 | 74 |
| HUMBOLDT | 5,466 | 678 | 43 | 37 | 580 | 18 | 489 | 1,736 | 371 | 1,351 | 841 |
| IMPERIAL | 4,100 | 413 | 69 | 51 | 276 | 17 | 622 | 243 | 266 | 1,765 | 791 |
| INYO | 657 | 91 | 5 | 10 | 73 | 3 | 100 | 148 | 33 | 178 | 107 |
| KERN | 30,336 | 1,840 | 494 | 396 | 911 | 39 | 3,497 | 9,285 | 1,255 | 10,892 | 3,567 |
| KINGS | 5,344 | 377 | 68 | 59 | 236 | 14 | 691 | 1,902 | 274 | 1,744 | 356 |
| LAKE | 2,990 | 493 | 31 | 32 | 430 | 0 | 313 | 906 | 205 | 775 | 298 |
| LASSEN | 1,862 | 305 | 16 | 14 | 270 | 5 | 170 | 385 | 75 | 763 | 164 |
| LOS ANGELES | 415,292 | 45,907 | 9,661 | 7,646 | 25,204 | 3396 | 38,687 | 85,099 | 12,177 | 156,514 | 76,908 |
| MADERA | 6,841 | 712 | 61 | 55 | 584 | 12 | 601 | 2,147 | 199 | 2,628 | 554 |
| MARIN | 6,967 | 1,210 | 256 | 232 | 631 | 91 | 1,022 | 1,149 | 463 | 1,913 | 1,210 |
| MARIPOSA | | | | | _ | | | -, | | | |
| MENDOCINO | 3,073 | 250 | 1 | 2 | 223 | 24 | 303 | 1,164 | 101 | 971 | 284 |
| MERCED | 9,843 | 545 | 72 | 57 | 397 | 19 | 941 | 3,209 | 399 | 3,264 | 1,485 |
| MODOC | 559 | 90 | | 0 | 84 | 0 | 62 | 209 | 74 | 73 | 51 |
| MONO | 377 | 127 | 12 | 15 | 100 | 0 | 48 | 66 | 10 | 66 | 60 |
| MONTEREY | 11,540 | 1,523 | 222 | 188 | 1,069 | 44 | 1,322 | 2,911 | 489 | 4,104 | 1,191 |
| NAPA | 4,114 | 770 | 79 | 57 | 608 | 26 | 569 | 985 | 238 | 1,074 | 478 |
| NEVADA | 3,046 | 431 | 70 | 42 | 306 | 13 | 395 | 647 | 190 | 888 | 495 |
| ORANGE | 105,341 | 14,328 | 2,578 | 1,958 | 9,014 | 778 | 11,438 | 16,897 | 1,730 | 39,030 | 21,918 |
| PLACER | 11,767 | 1,637 | 302 | 218 | 1,078 | 39 | 1,592 | 2,938 | 394 | 3,374 | 1,832 |
| PLUMAS | 856 | 74 | | 7 | 57 | 3 | 113 | 312 | 64 | 205 | 88 |
| RIVERSIDE | 87,780 | 11,548 | 1,242 | 498 | 9,434 | 374 | 9,414 | 21,317 | 3,218 | 29,331 | 12,952 |
| SACRAMENTO | 129.804 | 7,544 | | 892 | 4,378 | 330 | 7,078 | 18,591 | 1,813 | 85,908 | 8,870 |
| SAN BENITO | 1,830 | 186 | 30 | 12 | 136 | 8 | 223 | 484 | 53 | 577 | 307 |
| SAN BERNARDINO | 87,879 | 6,099 | 1,401 | 676 | 3,813 | 209 | 9,414 | 24,044 | 2,741 | 32,116 | 13,465 |
| SAN DIEGO | 108,972 | 12,626 | 2,339 | 1,351 | 7,972 | 964 | 14,496 | 21,398 | 3,946 | 37,081 | 19,425 |
| SAN FRANCISCO | 30,454 | 5,661 | 1,092 | 1,242 | 3,101 | 226 | 3,089 | 5,926 | 1,292 | 10,433 | 4,053 |
| SAN JOAQUIN | 28,004 | 3,179 | 486 | 307 | 2,279 | 107 | 2,762 | 7,506 | 958 | 9,770 | 3,829 |
| SAN LUIS OBISPO | 7,496 | 908 | | 132 | 575 | 58 | 1,051 | 1,480 | 388 | 2,411 | 1,258 |
| SAN MATEO | 20,402 | 2,018 | | 228 | 1,258 | 96 | 2,634 | 3,662 | 1,070 | 8,063 | 2,955 |
| SANTA BARBARA | 11,772 | 1,873 | | 217 | 1,298 | 73 | 1,552 | 2,190 | 548 | 3,810 | 1,799 |
| SANTA CLARA | 46,125 | 7,031 | | 643 | 5,170 | 302 | 6,499 | 7,395 | 1,911 | 16,898 | 6,391 |
| SANTA CRUZ | 7,109 | 1,169 | | 116 | 879 | 48 | 988 | 1,279 | 321 | 2,141 | 1,211 |
| SHASTA | 8,115 | 1,109 | | 132 | 707 | 43 | 1,167 | 2,039 | 417 | 2,432 | 1,037 |
| SIERRA | 0,115 | 1,023 | 141 | 132 | 707 | 43 | 1,107 | ۷,039 | 417 | ۷,432 | 1,037 |
| SISKIYOU | 1,736 | 206 | 15 | 14 | 176 | 1 | 227 | 591 | 116 | 445 | 151 |
| SOLANO | 17,450 | | | | | 77 | 2,121 | 3,223 | 696 | 6,541 | 1,763 |
| JOLAINO | 17,430 | 3,100 | 200 | 1,376 | 1,100 | 11 | ۷,۱۷۱ | 3,223 | บษิต | 0,541 | 1,703 |

Total Civil Filings by County and Case Type Fiscal Year 2006-07

| | | Total | Motor | | Other Civil | Small | Family | Family | | | |
|------------|-------------|-----------|----------|----------|-------------|---------|-----------|-----------|---------|---------|---------|
| | | Unlimited | Vehicle | Other | Complaints | Claims | Law | Law | | Limited | Small |
| COUNTY | Total Civil | Civil | PI/PD/WD | PI/PD/WD | & Petitions | Appeals | (Marital) | Petitions | Probate | Civil | Claims |
| | (A) | (B) | (C) | (D) | (E) | (F) | (G) | (H) | (1) | (J) | (K) |
| STATEWIDE | 1,461,111 | 168,158 | 29,818 | 22,231 | 107,411 | 8,698 | 154,480 | 305,976 | 48,195 | 560,050 | 224,252 |
| SONOMA | 14,539 | 2,591 | 445 | 258 | 1,826 | 62 | 2,021 | 2,675 | 875 | 4,577 | 1,800 |
| STANISLAUS | 19,168 | 1,936 | 356 | 188 | 1,315 | 77 | 2,327 | 4,757 | 814 | 7,088 | 2,246 |
| SUTTER | 3,723 | 443 | 82 | 41 | 300 | 20 | 502 | 1,158 | 162 | 1,087 | 371 |
| TEHAMA | 2,594 | 301 | 19 | 14 | 260 | 8 | 389 | 717 | 145 | 697 | 345 |
| TRINITY | _ | _ | _ | _ | _ | _ | _ | _ | _ | _ | _ |
| TULARE | 16,665 | 3,798 | 241 | 114 | 3,417 | 26 | 1,985 | 3,044 | 541 | 5,781 | 1,516 |
| TUOLUMNE | 2,545 | 263 | 35 | 27 | 189 | 12 | 297 | 613 | 168 | 535 | 669 |
| VENTURA | 24,591 | 2,814 | 602 | 430 | 1,641 | 141 | 3,721 | 4,117 | 974 | 8,477 | 4,488 |
| YOLO | 5,577 | 701 | 102 | 57 | 542 | 0 | 743 | 1,412 | 280 | 1,788 | 653 |
| YUBA | 3,091 | 287 | 48 | 19 | 210 | 10 | 377 | 976 | 149 | 1,017 | 285 |

Column Key:

"Total unlimited civil" includes columns C-F. "Civil" includes small claims appeals, which were previously included on Table 11 with civil appeals. (A) (A) and (B) (E) Prior to the 2004 Court Statistics Report, this case type included miscellaneous family law petitions

that are now reported in column H.

(G) Includes dissolutions, legal separations, and nullities.

Includes DCSS (Department of Child Support Services), domestic violence prevention, and other miscellaneous (H)

family law petitions.

Notes:

Incomplete data; reports were submitted for less than a full year.

(i) 0 or — The court reported that no cases occurred or the court did not submit a report in this category.

Family Law (Marital) Filings by County and Case Type Fiscal Year 2006-07

| COUNTY | | Tatal | Dissolution of | Lored Concretion | Nullity of |
|-----------------------|---|--------------|-----------------|----------------------|--------------|
| COUNTY | | Total (A) | Marriage (B) | Legal Separation (C) | Marriage (D) |
| STATEWIDE | | 154,480 | 147,368 | 5,044 | 2,068 |
| ALAMEDA | | 5,399 | 5,152 | 173 | 74 |
| ALPINE | | 4 | 4 | 0 | 0 |
| AMADOR | * | 224 | 199 | 18 | 7 |
| BUTTE | * | 1,155 | 1,092 | 44 | 19 |
| CALAVERAS | | 229 | 215 | 13 | 1 |
| COLUSA | | 95 | 93 | 2 | 0 |
| CONTRA COSTA | | 3,839 | 3,640 | 143 | 56 |
| DEL NORTE | * | 166 | 163 | 1 | 2 |
| EL DORADO | * | 1,004 | 1,004 | 0 | 0 |
| FRESNO | * | 4,158 | 3,952 | 150 | 56 |
| GLENN | * | 155 | 148 | 5 | 2 |
| HUMBOLDT | | 489 | 462 | 22 | 5 |
| IMPERIAL | * | 622 | 607 | 12 | 3 |
| INYO | | 100 | 91 | 7 | 2 |
| KERN | * | 3,497 | 3,266 | 137 | 94 |
| KINGS | * | 691 | 666 | 16 | 9 |
| LAKE | | 313 | 289 | 20 | 4 |
| LASSEN | | 170 | 156 | 10 | 4 |
| LOS ANGELES | * | 38,687 | 37,497 | 822 | 368 |
| MADERA | | | | | |
| | * | 601 | 572 | 23 | 6 |
| MARIN | | 1,022 | 971 | 40 | 11 |
| MARIPOSA MENDOCINO | * | 202 | | | 5 |
| MERCED | * | 303 941 | 285 | 13 | 9 |
| MODOC | | | 919 | 13 | 1 |
| | * | 62 | | 0 | |
| MONO | | 48 | 44 | 4 | 0 |
| MONTEREY | _ | 1,322 | 1,299 | 19 | 4 |
| NAPA | * | 569 | 533 | 28 | 8 |
| NEVADA | * | 395 | 368 | 24 | 3 |
| ORANGE | * | 11,438 | 11,438 | 0 | 0 |
| PLACER | * | 1,592 | 1,438 | 127 | 27 |
| PLUMAS | • | 113 | 96 | 16 | 1 |
| RIVERSIDE | | 9,414 | 8,885 | 393 | 136 |
| SACRAMENTO | * | 7,078 | 6,387 | 454 | 237 |
| SAN BENITO | | 223 | 208 | 13 | 2 |
| SAN BERNARDINO | * | 9,414 | 8,961 | 299 | 154 |
| SAN DIEGO | * | 14,496 | 13,670 | 568 | 258 |
| SAN FRANCISCO | * | 3,089 | 2,998 | 63 | |
| SAN JOAQUIN | | 2,762 | 2,662 | 58 | |
| SAN LUIS OBISPO | | 1,051 | 984 | 52 | |
| SAN MATEO | * | 2,634 | 2,447 | 134 | 53 |
| SANTA BARBARA | | 1,552 | 1,468 | 59 | |
| SANTA CLARA | | 6,499 | 6,221 | 208 | |
| SANTA CRUZ | | 988 | 931 | 46 | |
| SHASTA | | 1,167 | 1,085 | 48 | 34 |
| SIERRA | * | _ | _ | _ | _ |
| SISKIYOU | | 227 | 218 | 8 | |
| SOLANO | * | 2,121 | 1,957 | 123 | 41 |

| COUNTY | Total (A) | Dissolution of Marriage <i>(B)</i> | Legal Separation (C) | Nullity of Marriage (D) |
|------------|--------------|--|----------------------|-------------------------------|
| STATEWIDE | 154,480 | 147,368 | 5,044 | 2,068 |
| SONOMA | 2,021 | 1,889 | 107 | 25 |
| STANISLAUS | 2,327 | 2,190 | 102 | 35 |
| SUTTER | 502 | 465 | 25 | 12 |
| TEHAMA | 389 | 367 | 17 | 5 |
| TRINITY | _ | _ | _ | _ |
| TULARE * | 1,985 | 1,892 | 66 | 27 |
| TUOLUMNE | 297 | 277 | 13 | 7 |
| VENTURA * | 3,721 | 3,449 | 218 | 54 |
| YOLO | 743 | 681 | 49 | 13 |
| YUBA | 377 | 356 | 19 | 2 |

Column Key:

Represents the family law combined marital cases where the case types were reported by non-Judicial Branch Statistical Information System (JBSIS) courts.

Notes:

(i) 0 or — Incomplete data; reports were submitted for less than a full year.

The court reported that no cases occurred or the court did not submit a report in this category.

Total Civil Dispositions by County and Case Type Fiscal Year 2006–07

| | | Total | Motor | | Other Civil | Small | Family | Family | | | |
|-----------------|-------------|-----------|----------|---------|-------------|---------|------------------|-----------|---------|---------|---------|
| | | Unlimited | Vehicle | Other | Complaints | Claims | Law | Law | | Limited | Small |
| COUNTY | Total Civil | | PI/PD/WD | | & Petitions | Appeals | (Marital) | Petitions | Probate | Civil | Claims |
| COUNTI | (A) | (B) | (C) | (D) | (E) | (F) | (Warital) (G) | (H) | (I) | (J) | (K) |
| OT A TEMEDE | | | | · · · / | | | | | | | |
| STATEWIDE | 1,286,517 | 142,227 | 26,502 | 18,180 | 91,204 | 6,341 | 130,213 | 245,931 | 39,123 | 510,907 | 218,116 |
| ALDINE | 48,323 | 8,083 | 1,171 | 956 | 5,876 | 80 | 4,513 | 8,501 | 1,338 | 19,680 | |
| ALPINE | 73 | 38 | 0 | 8 | 30 | 0 | 4 | 8 | 0 | 17 | 6 |
| AMADOR | 7.405 | | 455 | | | | 4 404 | 4.704 | _ | 0.400 | 4.042 |
| BUTTE | 7,405 | 559 | 155 | | 302 | 17 | 1,181 | 1,761 | 393 | 2,498 | |
| CALAVERAS | 1,491 | 257 | 36 | | 208 | 1 | 229 | 383 | 77 | 401 | 144 |
| COLUSA | 468 | 35 | 8 | | 25 | 0 | 96 | 133 | 39 | 129 | |
| CONTRA COSTA | 23,234 | 3,447 | 601 | 496 | 2,176 | 174 | 504 | 1,633 | 106 | 11,661 | 5,883 |
| DEL NORTE | (i) 1,654 | 511 | 3 | | 498 | 2 | 133 | 288 | 81 | 301 | |
| EL DORADO | 6,727 | 969 | 168 | | 630 | 43 | 1,066 | 966 | 298 | 1,689 | , |
| FRESNO | (i) 13,027 | 40 | 16 | | 14 | 0 | | _ | 1,121 | 9,653 | |
| GLENN | 928 | 60 | | | 52 | 0 | 147 | 388 | 38 | 224 | |
| HUMBOLDT | 4,986 | 473 | 53 | | 363 | 14 | 411 | 1,793 | 308 | 1,145 | |
| IMPERIAL | 4,955 | 570 | | | 377 | 29 | 1,121 | 304 | 288 | 1,557 | 1,115 |
| INYO | 431 | 44 | | | 29 | 1 | 61 | 98 | 21 | 126 | |
| KERN | 28,070 | 1,963 | 563 | | 1,006 | 44 | 3,778 | 8,047 | 1,007 | 10,191 | |
| KINGS | 2,843 | 272 | | | 101 | 16 | 90 | 451 | 149 | 1,595 | |
| LAKE | 2,254 | 276 | 31 | 29 | 216 | 0 | 241 | 600 | 143 | 705 | |
| LASSEN | 1,696 | 279 | 21 | | 240 | 1 | 159 | 392 | 57 | 636 | |
| LOS ANGELES | 399,026 | 41,946 | 9,134 | , | 23,385 | 2,618 | 34,254 | 80,299 | 9,394 | 155,766 | |
| MADERA | 4,546 | 626 | 72 | | 499 | 11 | 475 | 1,453 | 192 | 1,297 | |
| MARIN | 6,881 | 1,226 | 264 | 201 | 662 | 99 | 1,141 | 1,117 | 551 | 1,915 | 931 |
| MARIPOSA | | | _ | _ | | | | | | | |
| MENDOCINO | 3,469 | 149 | 32 | | 117 | 0 | 346 | 1,605 | 4 | 1,112 | |
| MERCED | 9,224 | 678 | 113 | | 362 | 32 | 662 | 2,648 | 1,096 | 2,783 | |
| MODOC | 484 | 71 | 2 | | 68 | 0 | 57 | 204 | 48 | 66 | |
| MONO | 208 | 54 | 7 | | 39 | 0 | 31 | 22 | 1 | 49 | |
| MONTEREY | 9,780 | 1,339 | 228 | | 915 | 20 | 1,101 | 2,137 | 458 | 3,624 | |
| NAPA | 4,013 | 814 | | | 661 | 21 | 559 | 1,053 | 210 | 941 | |
| NEVADA | 2,455 | 381 | 71 | 42 | 254 | 14 | 315 | 500 | 171 | 669 | _ |
| ORANGE | 83,691 | 7,324 | 506 | | 5,114 | 780 | 9,791 | 11,082 | 1,571 | 33,992 | |
| PLACER | 9,152 | 1,389 | 310 | | 877 | 3 | 1,280 | 1,342 | 438 | 2,959 | |
| PLUMAS | 645 | 45 | 4 | - | 32 | 3 | 109 | 189 | 29 | 207 | |
| RIVERSIDE | 72,292 | 10,119 | 1,031 | | 8,372 | 273 | 7,024 | 14,854 | 2,342 | 24,537 | , |
| SACRAMENTO | 119,650 | 5,606 | 2,061 | | 2,492 | 316 | 5,460 | 16,454 | 308 | 82,759 | |
| SAN BENITO | 1,002 | 127 | 23 | | 88 | 2 | 72 | 84 | 24 | 428 | |
| SAN BERNARDINO | 77,152 | 5,491 | 1,358 | | 3,429 | 116 | 9,555 | 19,352 | 1,823 | 28,713 | |
| SAN DIEGO | 102,379 | 11,346 | | | 7,317 | 581 | 14,402 | 20,994 | 2,574 | 33,789 | |
| SAN FRANCISCO | 17,155 | 5,208 | 1,116 | | 3,489 | 26 | 2,815 | 4,288 | 824 | 41 | -, |
| SAN JOAQUIN | 24,699 | 3,772 | 659 | | 2,699 | 97 | 2,258 | 6,917 | 781 | 8,173 | |
| SAN LUIS OBISPO | 6,305 | 772 | 117 | | 438 | 91 | 807 | 1,272 | 265 | 2,163 | |
| SAN MATEO | 14,390 | 2,068 | | | | 62 | 2,067 | 1,640 | 458 | 5,724 | |
| SANTA BARBARA | 10,801 | 1,718 | | | | 63 | 1,284 | 1,816 | | 3,678 | |
| SANTA CLARA | 44,645 | 5,828 | | | 4,139 | 220 | 4,936 | 8,013 | | 12,690 | , |
| SANTA CRUZ | 6,685 | | | | 823 | 37 | 972 | 902 | 308 | 2,134 | |
| SHASTA | 7,161 | 846 | 143 | 133 | 524 | 46 | 953 | 1,647 | 132 | 2,361 | 1,222 |
| SIERRA | _ | _ | _ | _ | _ | | | | | _ | _ |
| SISKIYOU | 1,508 | | | | 172 | 1 | 205 | 492 | 88 | 388 | |
| SOLANO | 16,730 | 2,068 | 375 | 747 | 862 | 84 | 1,491 | 2,507 | 389 | 7,456 | 2,819 |

Total Civil Dispositions by County and Case Type Fiscal Year 2006-07

| | | | | | 0.1 0. 1 | 0 11 | | | | | |
|------------|-------------|-----------|----------|----------|-------------|---------|-----------|-----------|---------|---------|---------|
| | | Total | | | Other Civil | Small | Family | Family | | | |
| | | Unlimited | Vehicle | Other | Complaints | Claims | Law | Law | | Limited | Small |
| COUNTY | Total Civil | Civil | PI/PD/WD | PI/PD/WD | & Petitions | Appeals | (Marital) | Petitions | Probate | Civil | Claims |
| | (A) | (B) | (C) | (D) | (E) | (F) | (G) | (H) | (1) | (J) | (K) |
| STATEWIDE | 1,286,517 | 142,227 | 26,502 | 18,180 | 91,204 | 6,341 | 130,213 | 245,931 | 39,123 | 510,907 | 218,116 |
| SONOMA | 14,330 | 2,540 | 416 | 298 | 1,760 | 66 | 1,920 | 2,706 | 825 | 4,415 | 1,924 |
| STANISLAUS | 16,802 | 1,567 | 446 | 198 | 856 | 67 | 2,241 | 4,381 | 510 | 6,381 | 1,722 |
| SUTTER | 3,380 | 434 | 94 | 45 | 275 | 20 | 466 | 957 | 169 | 963 | 391 |
| TEHAMA | 2,154 | 189 | 25 | 20 | 136 | 8 | 326 | 524 | 124 | 725 | 266 |
| TRINITY | _ | _ | _ | _ | _ | _ | _ | _ | _ | _ | _ |
| TULARE | 14,573 | 3,616 | 202 | 99 | 3,293 | 22 | 2,459 | 1,370 | 449 | 5,289 | 1,390 |
| TUOLUMNE | 2,707 | 311 | 43 | 33 | 221 | 14 | 336 | 732 | 177 | 529 | 622 |
| VENTURA | 20,446 | 2,535 | 591 | 380 | 1,468 | 96 | 3,346 | 2,693 | 697 | 7,386 | 3,789 |
| YOLO | 4,355 | 534 | 95 | 46 | 393 | 0 | 605 | 887 | 200 | 1,648 | 481 |
| YUBA | 3,077 | 282 | 47 | 26 | 199 | 10 | 358 | 1,052 | 150 | 949 | 286 |

Column Key:

(G) (H) Includes dissolutions, legal separations, and nullities.

Includes DCSS (Department of Child Support Services), domestic violence prevention, and other miscellaneous family law.

Notes:

Incomplete data; reports were submitted for less than a full year. (i) 0 or —

The court reported that no cases occurred or the court did not submit a report in this category.

Family Law (Marital) Dispositions by County and Case Type Fiscal Year 2006-07

| | | | Dissolution of | | Nullity | Combined |
|-------------------------|---|------------|----------------|------------------|-------------|----------|
| COUNTY | | Total | Marriage | Legal Separation | of Marriage | Marital |
| | | (A) | (B) | (C) | (D) | (E) |
| STATEWIDE | | 130,213 | 123,965 | 4,433 | 1,427 | 388 |
| ALAMEDA | | 4,513 | 4,341 | 106 | 66 | 0 |
| ALPINE | | 4 | 4 | 0 | 0 | 0 |
| AMADOR | | _ | - | - | _ | |
| BUTTE | * | 1,181 | 1,139 | 28 | 14 | |
| CALAVERAS | | 229 | 205 | 14 | 2 | 8 |
| COLUSA | | 96 | 92 | 3 | 0 | 1 |
| CONTRA COSTA | | 504 | 288 | 105 | 4 | 107 |
| DEL NORTE | * | 133 | 133 | 0 | 0 | |
| EL DORADO | * | 1,066 | 1,044 | 13 | 9 | |
| FRESNO | * | | · — | _ | _ | |
| GLENN | * | 147 | 138 | 7 | 2 | |
| HUMBOLDT | | 411 | 395 | 11 | 3 | 2 |
| IMPERIAL | * | 1,121 | 1,094 | 19 | 8 | |
| INYO | | 61 | 56 | 2 | 2 | 1 |
| KERN | * | 3,778 | 3,622 | 60 | 96 | |
| KINGS | * | 90 | 89 | 1 | 0 | |
| LAKE | | 241 | 216 | 10 | 8 | 7 |
| LASSEN | | 159 | 148 | 7 | 4 | 0 |
| LOS ANGELES | * | 34,254 | 33,568 | 427 | 259 | |
| MADERA | | 475 | 452 | 15 | 8 | 0 |
| MARIN | * | 1,141 | 1,107 | 25 | 9 | 0 |
| MARIPOSA | | 1,141 | 1,107 | | | |
| MENDOCINO | * | 346 | 331 | 12 | 3 | |
| MERCED | * | 662 | 633 | 10 | 19 | |
| MODOC | _ | 57 | 53 | 2 | 0 | 2 |
| MONO | * | 31 | 28 | 3 | 0 | |
| MONTEREY | | 1,101 | 1,081 | 19 | 1 | 0 |
| NAPA | | · | 454 | 12 | 5 | 88 |
| NEVADA | * | 559 315 | 299 | 14 | 2 | 00 |
| ORANGE | * | | | 0 | 0 | |
| PLACER | * | 9,791 | 9,791 1,211 | 48 | 21 | |
| PLUMAS | * | 1,280 | 96 | | | |
| | | 109 | | 11 | 2 | 440 |
| RIVERSIDE SACRAMENTO | * | 7,024 | 6,672 | 167 | 72 | 113 |
| | | 5,460 | 5,315 | 65 | 80 | 0 |
| SAN BENITO | * | 72 | 71 | 1 | 0 | 0 |
| SAN BERNARDINO | * | 9,555 | 9,224 | 218 | 113 | |
| SAN DIEGO | * | 14,402 | 13,613 | 529 | 260 | |
| SAN FRANCISCO | * | 2,815 | 2,813 | 2 | 0 | |
| SAN JOAQUIN | | 2,258 | 2,158 | 49 | 51 | 0 |
| SAN LUIS OBISPO | * | 807 | 775 | 12 | 9 | 11 |
| SAN MATEO | * | 2,067 | 345 | 1,722 | 0 | |
| SANTA BARBARA | | 1,284 | 1,189 | 38 | 25 | 32 |
| SANTA CLARA | | 4,936 | 4,756 | 127 | 53 | 0 |
| SANTA CRUZ | | 972 | 915 | 48 | 9 | 0 |
| SHASTA | | 953 | 918 | 13 | 18 | 4 |
| SIERRA | * | | _ | _ | | |
| SISKIYOU | | 205 | 194 | 6 | 4 | 1 |
| SOLANO | * | 1,491 | 1,377 | 84 | 30 | |

| | | Dissolution of | | Nullity | Combined |
|------------|---------|----------------|------------------|-------------|----------|
| COUNTY | Total | Marriage | Legal Separation | of Marriage | Marital |
| | (A) | (B) | (C) | (D) | (E) |
| STATEWIDE | 130,213 | 123,965 | 4,433 | 1,427 | 388 |
| SONOMA | 1,920 | 1,813 | 72 | 35 | 0 |
| STANISLAUS | 2,241 | 2,159 | 57 | 25 | 0 |
| SUTTER | 466 | 441 | 17 | 8 | 0 |
| TEHAMA | 326 | 312 | 10 | 1 | 3 |
| TRINITY | _ | _ | -1 | _ | |
| TULARE * | 2,459 | 2,398 | 35 | 26 | |
| TUOLUMNE | 336 | 319 | 13 | 4 | 0 |
| VENTURA * | 3,346 | 3,184 | 117 | 45 | |
| YOLO | 605 | 555 | 31 | 11 | 8 |
| YUBA | 358 | 341 | 16 | 1 | 0 |

Column Key: *(E)* "Combined marital" represents the JBSIS courts family law cases where the case types were not distinguishable.

Notes:

0 or — The court reported that no cases occurred or the court did not submit a report in this category.

Total Civil—Method of Disposition by County Fiscal Year 2006–07

| | | Dispositions | Before Hearing | Dismissal for Delay in | Other Before | | After Trial | |
|------------------------|-----------|--------------|-------------------|------------------------|--------------|----------------|-------------|---------------|
| COUNTY | Filings | Total (B) | Total (C) | Prosecution (D) | Trial (E) | By Jury (F) | By Court | Trial de Novo |
| STATEWIDE | 1.461.111 | 1,286,517 | 109 | 76.422 | 993.007 | 1,717 | 209.030 | 6.232 |
| ALAMEDA | 51,179 | 48,323 | 0 | 1,091 | 40,112 | 71 | 6,969 | 80 |
| ALPINE | 124 | 73 | 0 | 2 | 65 | 2 | 4 | 0 |
| AMADOR | 1,195 | | _ | | _ | | | |
| BUTTE | 8,511 | 7.405 | 0 | 21 | 5,968 | 3 | 1,396 | 17 |
| CALAVERAS | 1,652 | 1,491 | 0 | 52 | 1,162 | 6 | 270 | 1 |
| COLUSA | 607 | 468 | 0 | 1 | 385 | 0 | 82 | 0 |
| CONTRA COSTA | 33.966 | 23,234 | 12 | 1,153 | 17,126 | 22 | 4.759 | 162 |
| DEL NORTE | (i) 1,337 | (i) 1,654 | 0 | 117 | 1,039 | 0 | 496 | 2 |
| EL DORADO | 5,912 | 6,727 | 0 | 152 | 5,522 | 41 | 969 | 43 |
| FRESNO | 37,730 | (i) 13,027 | 0 | 340 | 10,338 | 48 | 2,301 | 0 |
| GLENN | 1,106 | 928 | 0 | 1 | 770 | 1 | 156 | 0 |
| HUMBOLDT | 5,466 | 4,986 | 2 | 137 | 3,624 | 16 | 1,195 | 12 |
| IMPERIAL | 4,100 | 4,955 | 0 | 655 | 3,432 | 5 | 834 | 29 |
| INYO | 657 | 431 | 1 | 1 | 324 | 9 | 96 | 0 |
| KERN | 30,336 | 28,070 | 0 | 2,678 | 18,848 | 24 | 6,476 | 44 |
| KINGS | 5.344 | 2.843 | 0 | 305 | 2,520 | 0 | 2 | 16 |
| LAKE | 2,990 | 2,254 | 0 | 48 | 1,740 | 2 | 464 | 0 |
| LASSEN | 1,862 | 1.696 | 0 | 9 | 1,481 | 1 | 204 | 1 |
| LOS ANGELES | 415,292 | 399,026 | 0 | 30,432 | 299,217 | 524 | 66,235 | 2618 |
| MADERA | 6,841 | 4,546 | 3 | 30,432 | 3,699 | 6 | 790 | 8 |
| MARIN | 6,967 | 6.881 | 0 | 268 | 5,099 | 10 | 566 | 99 |
| MARIPOSA | 0,907 | 0,001 | U | 200 | 5,936 | 10 | 300 | 99 |
| MENDOCINO | 3,073 | 3,469 | 0 | 267 | 2,989 | 10 | 203 | |
| MERCED | 9,843 | 9,224 | 0 | 1,007 | 6,513 | 8 | 1,664 | 32 |
| MODOC | 559 | 484 | 0 | 1,007 | 316 | 0 | 153 | 0 |
| MONO | 377 | 208 | 0 | 50 | 127 | 3 | 28 | 0 |
| MONTEREY | 11,540 | 9,780 | 4 | 307 | 8,235 | 14 | 1,204 | 16 |
| NAPA | 4.114 | 4,013 | 6 | 75 | 3.186 | 8 | 723 | 15 |
| NEVADA | 3,046 | 2,455 | 0 | 106 | 1,899 | 3 | 433 | 13 |
| ORANGE | 105,341 | 83,691 | 0 | 6,169 | 57,709 | 123 | 18,910 | 780 |
| PLACER | 11,767 | 9,152 | 0 | 144 | 7,688 | 15 | 1,302 | 3 |
| PLUMAS | 856 | 645 | 0 | 7 | 590 | 1 | 44 | 3 |
| RIVERSIDE | 87.780 | 72.292 | 0 | 4.548 | 51.491 | 14 | 15.966 | 273 |
| SACRAMENTO | 129,804 | 119,650 | 0 | 2,267 | 108,613 | 38 | 8,416 | 316 |
| SAN BENITO | 1,830 | 1.002 | 1 | 2,207 | 755 | 1 | 236 | 1 |
| SAN BERNARDINO | 87,879 | 77,152 | 0 | 7,839 | 63,595 | 33 | 5,569 | 116 |
| SAN DIEGO | 108.972 | 102,379 | 0 | 5.377 | 81,638 | 186 | 14.597 | 581 |
| SAN FRANCISCO | 30,454 | 17,155 | 0 | 5,164 | 7,051 | 190 | 4,724 | 26 |
| SAN JOAQUIN | 28.004 | 24.699 | 1 | 1,456 | 17,970 | 27 | 5,149 | 96 |
| SAN LUIS OBISPO | 7,496 | 6,305 | 0 | 73 | 4.607 | 14 | 1,520 | 91 |
| SAN MATEO | 20,402 | 14,390 | 0 | 64 | 11,896 | 15 | 2,353 | 62 |
| SANTA BARBARA | 11,772 | 10,801 | 1 | 54 | 8,948 | 17 | 1,719 | 62 |
| SANTA CLARA | 46,125 | 44,645 | 38 | 246 | 32,392 | 44 | 11,743 | 182 |
| SANTA CLARA SANTA CRUZ | 7,109 | 6,685 | 9 | 41 | 5,516 | 12 | 1,079 | 28 |
| SHASTA | 8.115 | 7,161 | 0 | 311 | 5,577 | 17 | 1,079 | 46 |
| SIERRA | 0,113 | 7,101 | U | 311 | 5,577 | 17 | 1,410 | 40 |
| SISKIYOU | 4 720 | 4 500 | | 36 | 4 244 | 3 | 157 | |
| | 1,736 | 1,508 | | 171 | 1,311 | - | - | |
| SOLANO | 17,450 | 16,730 | 0 | 171 | 13,919 | 16 | 2,540 | 84 |

Total Civil—Method of Disposition by County Fiscal Year 2006–07

| | | | Before | Dismissal for | | | After Tria | I |
|------------|-----------|--------------|---------|---------------|--------------|---------|------------|---------------|
| | | Dispositions | Hearing | Delay in | Other Before | | | |
| COUNTY | Filings | Total | Total | Prosecution | Trial | By Jury | By Court | Trial de Novo |
| | (A) | (B) | (C) | (D) | (E) | (F) | (G) | (H) |
| STATEWIDE | 1,461,111 | 1,286,517 | 109 | 76,422 | 993,007 | 1,717 | 209,030 | 6,232 |
| SONOMA | 14,539 | 14,330 | 4 | 915 | 11,361 | 29 | 1,959 | 62 |
| STANISLAUS | 19,168 | 16,802 | 1 | 665 | 14,144 | 28 | 1,898 | 66 |
| SUTTER | 3,723 | 3,380 | 20 | 28 | 2,313 | 5 | 1,014 | 0 |
| TEHAMA | 2,594 | 2,154 | 0 | 1 | 1,883 | 0 | 262 | 8 |
| TRINITY | _ | -1 | _ | _ | - | _ | _ | _ |
| TULARE | 16,665 | 14,573 | 0 | 960 | 11,553 | 12 | 2,026 | 22 |
| TUOLUMNE | 2,545 | 2,707 | 2 | 98 | 1,806 | 4 | 785 | 12 |
| VENTURA | 24,591 | 20,446 | 3 | 275 | 15,946 | 33 | 4,096 | 93 |
| YOLO | 5,577 | 4,355 | 0 | 153 | 3,652 | 0 | 550 | 0 |
| YUBA | 3,091 | 3,077 | 0 | 22 | 2,508 | 3 | 534 | 10 |

Column Key:

(C) Data are derived from courts reporting via the Judicial Branch Statistical Information System (JBSIS)

and apply only to small claims appeals.

(D, (E), and (G) Includes JBSIS courts family law cases where the case types were not distinguishable.

(E) Includes transfers, dismissals, and judgments.
(H) Data apply only to small claims appeals.

Notes:

(i) Incomplete data; reports were submitted for less than a full year.

O or — The court reported that no cases occurred or the court did not submit a report in this category.

Unlimited Civil—Method of Disposition by County Fiscal Year 2006–07

| | | | Before | Dismissal for | Other | | After Trial | |
|-------------------|-------------------------|----------------------|---------|---------------|----------------------|---------|---------------------|---------------|
| | | Dispositions | Hearing | Delay in | Before | | | |
| COUNTY | Filings | Total | Total | Prosecution | Trial | By Jury | By Court | Trial de Novo |
| 0001111 | (A) | (B) | (C) | (D) | (E) | (F) | (G) | (H) |
| STATEWIDE | | , , | 109 | 9,123 | | , , | | . , |
| STATEWIDE | 168,158 8,731 | 142,227 8,083 | | , | 110,121 5,394 | 1,333 | 15,309 2,547 | 6,232 |
| ALAMEDA ALPINE | | , | 0 | 0 | | 62 | | 80 |
| AMADOR | 43 173 | 38 | 0 | 2 | 34 | 2 | 0 | 0 |
| BUTTE | 704 | | _ | _ | 426 | | 102 | <u></u> 17 |
| CALAVERAS | 281 | 559 257 | 0 | 0 | 436 204 | 5 | 103 35 | 17 |
| COLUSA | 66 | 35 | 0 | 12 | 35 | 0 | 0 | 0 |
| CONTRA COSTA | | | 12 | - | | 15 | 227 | |
| DEL NORTE | 4,822 426 | 3,447 511 | | 77 17 | 2,954 | | | 162 |
| EL DORADO | 631 | 969 | 0 | 17 | 445 796 | 9 | 47 104 | 43 |
| FRESNO | | 40 | 0 | | 0 | 40 | 0 | 0 |
| | 3,064 | | | 0 | - | | - | 0 |
| GLENN HUMBOLDT | 105 678 | 60 473 | 0 | 1 12 | 255 | 1 16 | 13 176 | 12 |
| IMPERIAL | 413 | 570 | 0 | 37 | 389 | 5 | 176 | 29 |
| | 91 | | | | | | | |
| INYO KERN | - | 44 | 1 | 0 | 23 | 9 | 11 | 0 |
| KINGS | 1,840 377 | 1,963 | 0 | 3 | 1,827 254 | 21 | 68 | 44 |
| LAKE | 493 | 272 276 | 0 | 9 | 171 | 2 | 94 | 16 0 |
| LASSEN | | | | | 220 | | - | |
| LOS ANGELES | 305 | 279 | 0 | 0 | - | 0 | 58 | 1 |
| MADERA | 45,907 712 | 41,946 626 | 0 | 1,673 | 35,714 452 | 358 | 1,583 | 2618 |
| MARIN | | | 3 | 2 | | 5 | 156 38 | 8 99 |
| MARIPOSA | 1,210 | 1,226 | 0 | 19 | 1,060 | 10 | 30 | 99 |
| MENDOCINO | 250 | 149 | _ | _ | 124 | 6 | 9 | |
| MERCED | 545 | 678 | 0 | 0 45 | 134 531 | 7 | 63 | 32 |
| MODOC | 90 | | | | 21 | 0 | | 0 |
| MONO | 127 | 71 54 | 0 | 2 | 51 | 1 | 50 | 0 |
| MONTEREY | 1,523 | 1,339 | 4 | 28 | 966 | 14 | 311 | 16 |
| NAPA | 770 | 814 | 6 | 18 | 509 | 7 | 259 | 15 |
| NEVADA | 431 | 381 | 0 | 23 | 307 | 3 | 34 | 13 |
| ORANGE | - | | - | | | - | | |
| PLACER | 14,328 1,637 | 7,324 1,389 | 0 | 6 | 5,923 1,332 | 104 | 511 42 | 780 3 |
| PLUMAS | 74 | 45 | - | 0 | 40 | 0 | 2 | 3 |
| RIVERSIDE | 11,548 | 10,119 | 0 | 661 | 6,353 | 13 | 2,819 | 273 |
| SACRAMENTO | 7,544 | 5,606 | 0 | 1 | 4,885 | 30 | 374 | 316 |
| SAN BENITO | 186 | 127 | 1 | 0 | 96 | 1 | 28 | 1 |
| SAN BERNARDINO | 6,099 | 5,491 | 0 | 323 | 4,975 | 20 | 57 | 116 |
| SAN DIEGO | 12,626 | 11,346 | 0 | 325 | 10,091 | 140 | 209 | 581 |
| SAN FRANCISCO | 5,661 | 5,208 | 0 | 4,329 | 166 | 181 | 506 | 26 |
| SAN JOAQUIN | 3,179 | 3,772 | 1 | 1,046 | 1,815 | 22 | 792 | 96 |
| SAN LUIS OBISPO | 908 | 772 | 0 | 1,046 | 507 | 14 | 159 | 90 |
| SAN MATEO | 2,018 | 2,068 | 0 | 8 | 1,931 | 14 | 53 | 62 |
| SANTA BARBARA | 1,873 | 1,718 | 1 | 4 | 1,931 | 17 | 169 | 62 |
| SANTA CLARA | 7,031 | 5,828 | 38 | 12 | 4,314 | 26 | 1,256 | 182 |
| SANTA CRUZ | 1,169 | 1,132 | 9 | 3 | 841 | 11 | 240 | 28 |
| SHASTA | 1,109 | 846 | 0 | 4 | 638 | 14 | 144 | 46 |
| SIERRA | 1,023 | 040 | U | 4 | 030 | | 144 | 40 |
| SISKIYOU | 206 | 200 | | _ | 157 | 2 | - 24 | |
| | 206 | 200 | 1 | 6 | 157 | | 34 407 | |
| SOLANO | 3,106 | 2,068 | 0 | 115 | 1,449 | 13 | 407 | 84 |

| | | | Before | Dismissal for | Other | | After Trial | |
|------------|---------|--------------|---------|---------------|---------|---------|-------------|---------------|
| | | Dispositions | Hearing | Delay in | Before | | | |
| COUNTY | Filings | Total | Total | Prosecution | Trial | By Jury | By Court | Trial de Novo |
| | (A) | (B) | (C) | (D) | (E) | (F) | (G) | (H) |
| STATEWIDE | 168,158 | 142,227 | 109 | 9,123 | 110,121 | 1,333 | 15,309 | 6,232 |
| SONOMA | 2,591 | 2,540 | 4 | 25 | 1,800 | 25 | 624 | 62 |
| STANISLAUS | 1,936 | 1,567 | 1 | 215 | 1,246 | 24 | 15 | 66 |
| SUTTER | 443 | 434 | 20 | 5 | 226 | 5 | 178 | 0 |
| TEHAMA | 301 | 189 | 0 | 0 | 179 | 0 | 2 | 8 |
| TRINITY | _ | _ | _ | _ | -1 | - | _ | _ |
| TULARE | 3,798 | 3,616 | 0 | 2 | 3,518 | 11 | 63 | 22 |
| TUOLUMNE | 263 | 311 | 2 | 4 | 175 | 4 | 114 | 12 |
| VENTURA | 2,814 | 2,535 | 3 | 0 | 2,141 | 27 | 271 | 93 |
| YOLO | 701 | 534 | 0 | 30 | 431 | 0 | 73 | 0 |
| YUBA | 287 | 282 | 0 | 0 | 200 | 3 | 69 | 10 |

Column Key:

- Data are derived from courts reporting via JBSIS and apply only to small claims appeals. (C)
- (E) (H) Includes transfers, dismissals, and judgments.
- Data apply only to small claims appeals.

Notes:

The court reported that no cases occurred or the court did not submit a report in this category. 0 or —

Motor Vehicle Personal Injury, Property Damage, and Wrongful Death—Method of Disposition by County Fiscal Year 2006–07

| | | | Dismissal for | | After Trial | | |
|-----------------|---------|--------------|---------------|--------------|-------------|----------|--|
| | | Dispositions | Delay in | Other Before | | | |
| COUNTY | Filings | Total | Prosecution | Trial | By Jury | By Court | |
| | (A) | (B) | (C) | (D) | (E) | (F) | |
| STATEWIDE | 29,818 | 26,502 | 1,714 | 24,054 | 347 | 387 | |
| ALAMEDA | 1,160 | 1,171 | 0 | 1,145 | 21 | 5 | |
| ALPINE | 17 | 0 | 0 | 0 | 0 | 0 | |
| AMADOR | 32 | _ | _ | - | _ | _ | |
| BUTTE | 146 | 155 | 0 | 139 | 0 | 16 | |
| CALAVERAS | 36 | 36 | 1 | 31 | 2 | 2 | |
| COLUSA | 13 | 8 | 0 | 8 | 0 | 0 | |
| CONTRA COSTA | 587 | 601 | 16 | 581 | 4 | 0 | |
| DEL NORTE | 14 | 3 | 1 | 2 | 0 | 0 | |
| EL DORADO | 158 | 168 | 3 | 155 | 3 | 7 | |
| FRESNO | 790 | 16 | 0 | 0 | 16 | 0 | |
| GLENN | 1 | 6 | 0 | 4 | 1 | 1 | |
| HUMBOLDT | 43 | 53 | 0 | 47 | 4 | 2 | |
| IMPERIAL | 69 | 107 | 4 | 100 | 2 | 1 | |
| INYO | 5 | 3 | 0 | 2 | 1 | 0 | |
| KERN | 494 | 563 | 0 | 521 | 8 | 34 | |
| KINGS | 68 | 89 | 0 | 88 | 0 | 1 | |
| LAKE | 31 | 31 | 0 | 28 | 1 | 2 | |
| LASSEN | 16 | 21 | 0 | 21 | 0 | 0 | |
| LOS ANGELES | 9,661 | 9.134 | 311 | 8,683 | 99 | 41 | |
| MADERA | 61 | 72 | 1 | 66 | 2 | 3 | |
| MARIN | 256 | 264 | 5 | 255 | 2 | 2 | |
| MARIPOSA | | | | | | | |
| MENDOCINO | 1 | 32 | 0 | 31 | 1 | 0 | |
| MERCED | 72 | 113 | 3 | 100 | 1 | 9 | |
| MODOC | 6 | 2 | 0 | 2 | 0 | 0 | |
| MONO | 12 | 7 | 0 | 6 | 1 | 0 | |
| MONTEREY | 222 | 228 | 1 | 215 | 3 | 9 | |
| NAPA | 79 | 85 | 2 | 80 | 1 | 2 | |
| NEVADA | 70 | 71 | 0 | 69 | 1 | 1 | |
| ORANGE | 2,578 | 506 | 0 | 490 | 13 | 3 | |
| PLACER | 302 | 310 | 1 | 302 | 4 | 3 | |
| PLUMAS | 7 | 4 | 0 | 4 | 0 | 0 | |
| RIVERSIDE | 1,242 | 1,031 | 13 | 976 | 3 | 39 | |
| SACRAMENTO | 1,944 | 2,061 | 0 | 2,028 | 14 | 19 | |
| SAN BENITO | 30 | 23 | 0 | 23 | 0 | 0 | |
| SAN BERNARDINO | 1,401 | 1,358 | 102 | 1,250 | 5 | 1 | |
| SAN DIEGO | 2,339 | 2,134 | 2 | 2,085 | 35 | 12 | |
| SAN FRANCISCO | 1,092 | 1,116 | 977 | 15 | 31 | 93 | |
| SAN JOAQUIN | 486 | 659 | 178 | 456 | 6 | 19 | |
| SAN LUIS OBISPO | 143 | 117 | 0 | 106 | 2 | 9 | |
| SAN MATEO | 436 | 359 | 2 | 348 | 4 | 5 | |
| SANTA BARBARA | 285 | 255 | 1 | 249 | 3 | 2 | |
| SANTA CLARA | 916 | 897 | 1 | 882 | 12 | 2 | |
| SANTA CRUZ | 126 | 140 | 0 | 136 | 2 | 2 | |
| SHASTA | 141 | 143 | 0 | 139 | 4 | 0 | |
| SIERRA | 141 | 143 | - | 100 | _ | | |
| SISKIYOU | 15 | 16 | 0 | 16 | 0 | 0 | |
| SOLANO | 285 | 375 | 23 | 348 | 3 | 1 | |

Motor Vehicle Personal Injury, Property Damage, and Wrongful Death—Method of Disposition by County Fiscal Year 2006–07

| | | | Dismissal for | | After | Trial |
|------------|---------|--------------|---------------|--------------|---------|----------|
| | | Dispositions | Delay in | Other Before | | |
| COUNTY | Filings | Total | Prosecution | Trial | By Jury | By Court |
| | (A) | (B) | (C) | (D) | (E) | (F) |
| STATEWIDE | 29,818 | 26,502 | 1,714 | 24,054 | 347 | 387 |
| SONOMA | 445 | 416 | 4 | 401 | 8 | 3 |
| STANISLAUS | 356 | 446 | 53 | 382 | 9 | 2 |
| SUTTER | 82 | 94 | 1 | 87 | 4 | 2 |
| TEHAMA | 19 | 25 | 0 | 25 | 0 | 0 |
| TRINITY | _ | _ | _ | _ | _ | _ |
| TULARE | 241 | 202 | 1 | 190 | 2 | 9 |
| TUOLUMNE | 35 | 43 | 0 | 40 | 2 | 1 |
| VENTURA | 602 | 591 | 0 | 562 | 7 | 22 |
| YOLO | 102 | 95 | 7 | 88 | 0 | 0 |
| YUBA | 48 | 47 | 0 | 47 | 0 | 0 |

Column Key:

(D) Includes transfers, dismissals, and judgments.

Notes:

0 or — The court reported that no cases occurred or the court did not submit a report in this category.

Other Personal Injury, Property Damage, and Wrongful Death—Method of Disposition by County Fiscal Year 2006–07

| | | | Dismissal for | | After T | rial |
|-----------------|---------|--------------|---------------|--------------|---------|----------|
| | | Dispositions | Delay in | Other Before | | |
| COUNTY | Filings | Total | Prosecution | Trial | By Jury | By Court |
| | (A) | (B) | (C) | (D) | (E) | (F) |
| STATEWIDE | 22,231 | 18,180 | 929 | 16,004 | 420 | 827 |
| ALAMEDA | 867 | 956 | 0 | 860 | 9 | 87 |
| ALPINE | 0 | 8 | 2 | 6 | 0 | 0 |
| AMADOR | 23 | _ | _ | _ | _ | |
| BUTTE | 85 | 85 | 0 | 72 | 1 | 12 |
| CALAVERAS | 16 | 12 | 0 | 11 | 1 | 0 |
| COLUSA | 6 | 2 | 0 | 2 | 0 | 0 |
| CONTRA COSTA | 488 | 496 | 20 | 470 | 6 | 0 |
| DEL NORTE | 31 | 8 | 2 | 6 | 0 | 0 |
| EL DORADO | 116 | 128 | 1 | 125 | 1 | 1 |
| FRESNO | 337 | 10 | 0 | 0 | 10 | 0 |
| GLENN | 2 | 2 | 0 | 1 | 0 | 1 |
| HUMBOLDT | 37 | 43 | 1 | 34 | 6 | 2 |
| IMPERIAL | | | 6 | 50 | 1 | 0 |
| | 51 | 57 | | | | |
| INYO | 10 | 11 | 0 | 11 | 0 | 0 |
| KERN | 396 | 350 | 1 | 325 | 7 | 17 |
| KINGS | 59 | 66 | 0 | 65 | 0 | 1 |
| LAKE | 32 | 29 | 2 | 26 | 0 | 1 |
| LASSEN | 14 | 17 | 0 | 16 | 0 | 1 |
| LOS ANGELES | 7,646 | 6,809 | 258 | 6,346 | 137 | 68 |
| MADERA | 55 | 44 | 0 | 40 | 0 | 4 |
| MARIN | 232 | 201 | 6 | 190 | 2 | 3 |
| MARIPOSA | _ | _ | _ | _ | _ | 0 |
| MENDOCINO | 2 | 0 | 0 | 0 | 0 | 0 |
| MERCED | 57 | 171 | 0 | 148 | 0 | 23 |
| MODOC | 0 | 1 | 0 | 1 | 0 | 0 |
| Modoc | 15 | 8 | 2 | 6 | 0 | 0 |
| MONTEREY | 188 | 176 | 7 | 152 | 6 | 11 |
| NAPA | 57 | 47 | 0 | 45 | 1 | 1 |
| NEVADA | 42 | 42 | 0 | 42 | 0 | 0 |
| ORANGE | 1,958 | 924 | 2 | 881 | 32 | 9 |
| PLACER | 218 | 199 | 0 | 193 | 3 | 3 |
| PLUMAS | 7 | 6 | 0 | 6 | 0 | 0 |
| RIVERSIDE | 498 | 443 | 9 | 402 | 3 | 29 |
| SACRAMENTO | 892 | 737 | 0 | 724 | 8 | 5 |
| SAN BENITO | 12 | 14 | 0 | 13 | 0 | 1 |
| SAN BERNARDINO | 676 | 588 | 55 | 526 | 3 | 4 |
| SAN DIEGO | 1,351 | 1,314 | 8 | 1,260 | 27 | 19 |
| SAN FRANCISCO | 1,242 | 577 | 374 | 42 | 105 | 56 |
| SAN JOAQUIN | 307 | 317 | 58 | 232 | 7 | 20 |
| SAN LUIS OBISPO | 132 | 126 | 0 | 111 | 5 | 10 |
| SAN MATEO | 228 | 220 | 2 | 211 | 2 | 5 |
| SANTA BARBARA | 217 | 196 | 1 | 188 | 4 | 3 |
| SANTA CLARA | 643 | 572 | 2 | 562 | 4 | 4 |
| SANTA CRUZ | 116 | 132 | 0 | 123 | 2 | 7 |
| SHASTA | 132 | 133 | 0 | 128 | 4 | 1 |
| SIERRA | 102 | 100 | _ | 120 | | <u>'</u> |
| SISKIYOU | 14 | 11 | 0 | 10 | 0 | 1 |
| SOLANO | 1,576 | 747 | 54 | 305 | 6 | 382 |

Other Personal Injury, Property Damage, and Wrongful Death—Method of Disposition by County Fiscal Year 2006–07

| | | | Dismissal for | | After Trial | |
|------------|---------|--------------|---------------|--------------|-------------|----------|
| | | Dispositions | Delay in | Other Before | | |
| COUNTY | Filings | Total | Prosecution | Trial | By Jury | By Court |
| | (A) | (B) | (C) | (D) | (E) | (F) |
| STATEWIDE | 22,231 | 18,180 | 929 | 16,004 | 420 | 827 |
| SONOMA | 258 | 298 | 6 | 279 | 9 | 4 |
| STANISLAUS | 188 | 198 | 46 | 149 | 2 | 1 |
| SUTTER | 41 | 45 | 1 | 38 | 0 | 6 |
| TEHAMA | 14 | 20 | 0 | 20 | 0 | 0 |
| TRINITY | _ | _ | _ | _ | _ | _ |
| TULARE | 114 | 99 | 0 | 92 | 2 | 5 |
| TUOLUMNE | 27 | 33 | 0 | 30 | 1 | 2 |
| VENTURA | 430 | 380 | 0 | 362 | 2 | 16 |
| YOLO | 57 | 46 | 3 | 43 | 0 | 0 |
| YUBA | 19 | 26 | 0 | 24 | 1 | 1 |

Column Key:

(D) Includes transfers, dismissals, and judgments.

Notes:

0 or — The court reported that no cases occurred or the court did not submit a report in this category.

Other Civil Complaints and Petitions—Method of Disposition by County Fiscal Year 2006–07

| | | | Dismissal for | | After Tr | ial |
|-----------------|---------|--------------|---------------|--------------|----------|----------|
| | | Dispositions | Delay in | Other Before | | |
| COUNTY | Filings | Total | Prosecution | Trial | By Jury | By Court |
| | (A) | (B) | (C) | (D) | (E) | (F) |
| STATEWIDE | 107,411 | 91,204 | 6,480 | 70,063 | 566 | 14,095 |
| ALAMEDA | 6,287 | 5,876 | 0 | 3,389 | 32 | 2,455 |
| ALPINE | 26 | 30 | 0 | 28 | 2 | 0 |
| AMADOR | 118 | _ | _ | | | _ |
| BUTTE | 432 | 302 | 0 | 225 | 2 | 75 |
| CALAVERAS | 229 | 208 | 11 | 162 | 2 | 33 |
| COLUSA | 46 | 25 | 0 | 25 | 0 | 0 |
| CONTRA COSTA | 3,485 | 2,176 | 41 | 1,903 | 5 | 227 |
| DEL NORTE | 380 | 498 | 14 | 437 | 0 | 47 |
| EL DORADO | 318 | 630 | 13 | 516 | 5 | 96 |
| FRESNO | 1,813 | 14 | 0 | 0 | 14 | 0 |
| GLENN | 102 | 52 | 1 | 40 | 0 | 11 |
| HUMBOLDT | 580 | 363 | 11 | 174 | 6 | 172 |
| IMPERIAL | 276 | 377 | 27 | 239 | 2 | 109 |
| INYO | | 29 | | | | |
| | 73 | | 0 | 10 981 | 8 | 11 |
| KERN | 911 | 1,006 | | | 6 | 17 |
| KINGS | 236 | 101 | 0 | 101 | 0 | 0 |
| LAKE | 430 | 216 | 7 | 117 | 1 | 91 |
| LASSEN | 270 | 240 | 0 | 183 | 0 | 57 |
| LOS ANGELES | 25,204 | 23,385 | 1,104 | 20,685 | 122 | 1,474 |
| MADERA | 584 | 499 | 1 | 346 | 3 | 149 |
| MARIN | 631 | 662 | 8 | 615 | 6 | 33 |
| MARIPOSA | | | _ | _ | | |
| MENDOCINO | 223 | 117 | 0 | 103 | 5 | 9 |
| MERCED | 397 | 362 | 42 | 283 | 6 | 31 |
| MODOC | 84 | 68 | 0 | 18 | 0 | 50 |
| Modoc | 100 | 39 | 0 | 39 | 0 | 0 |
| MONTEREY | 1,069 | 915 | 20 | 599 | 5 | 291 |
| NAPA | 608 | 661 | 16 | 384 | 5 | 256 |
| NEVADA | 306 | 254 | 23 | 196 | 2 | 33 |
| ORANGE | 9,014 | 5,114 | 4 | 4,552 | 59 | 499 |
| PLACER | 1,078 | 877 | 0 | 837 | 4 | 36 |
| PLUMAS | 57 | 32 | 0 | 30 | 0 | 2 |
| RIVERSIDE | 9,434 | 8,372 | 639 | 4,975 | 7 | 2,751 |
| SACRAMENTO | 4,378 | 2,492 | 1 | 2,133 | 8 | 350 |
| SAN BENITO | 136 | 88 | 0 | 60 | 1 | 27 |
| SAN BERNARDINO | 3,813 | 3,429 | 166 | 3,199 | 12 | 52 |
| SAN DIEGO | 7,972 | 7,317 | 315 | 6,746 | 78 | 178 |
| SAN FRANCISCO | 3,101 | 3,489 | 2,978 | 109 | 45 | 357 |
| SAN JOAQUIN | 2,279 | 2,699 | 810 | 1,127 | 9 | 753 |
| SAN LUIS OBISPO | 575 | 438 | 1 | 290 | 7 | 140 |
| SAN MATEO | 1,258 | 1,427 | 4 | 1,372 | 8 | 43 |
| SANTA BARBARA | 1,298 | 1,204 | 2 | 1,028 | 10 | 164 |
| SANTA CLARA | 5,170 | 4,139 | 9 | 2,870 | 10 | 1,250 |
| SANTA CRUZ | 879 | 823 | 3 | 582 | 7 | 231 |
| SHASTA | 707 | 524 | 4 | 371 | 6 | 143 |
| SIERRA | | | | _ | _ | |
| SISKIYOU | 176 | 172 | 6 | 131 | 2 | 33 |
| SOLANO | 1,168 | 862 | 38 | 796 | 4 | 24 |

Other Civil Complaints and Petitions—Method of Disposition by County Fiscal Year 2006–07

| | | | Dismissal for | | After Trial | |
|------------|---------|--------------|---------------|--------------|-------------|----------|
| | | Dispositions | Delay in | Other Before | | |
| COUNTY | Filings | Total | Prosecution | Trial | By Jury | By Court |
| | (A) | (B) | (C) | (D) | (E) | (F) |
| STATEWIDE | 107,411 | 91,204 | 6,480 | 70,063 | 566 | 14,095 |
| SONOMA | 1,826 | 1,760 | 15 | 1,120 | 8 | 617 |
| STANISLAUS | 1,315 | 856 | 116 | 715 | 13 | 12 |
| SUTTER | 300 | 275 | 3 | 101 | 1 | 170 |
| TEHAMA | 260 | 136 | 0 | 134 | 0 | 2 |
| TRINITY | _ | _ | _ | _ | _ | _ |
| TULARE | 3,417 | 3,293 | 1 | 3,236 | 7 | 49 |
| TUOLUMNE | 189 | 221 | 4 | 105 | 1 | 111 |
| VENTURA | 1,641 | 1,468 | 0 | 1,217 | 18 | 233 |
| YOLO | 542 | 393 | 20 | 300 | 0 | 73 |
| YUBA | 210 | 199 | 0 | 129 | 2 | 68 |

Column Key:

(D) Includes transfers, dismissals, and judgments.

Notes:

0 or — The court reported that no cases occurred or the court did not submit a report in this category.

Small Claims Appeals—Method of Disposition by County Fiscal Year 2006–07

| | | | Stage of Case at Disposition | | |
|-----------------|---------|--------------|------------------------------|---------------------|--|
| | | Dispositions | 5 | | |
| COUNTY | Filings | Total | Before Hearing | After Trial de Novo | |
| 0747514055 | (A) | (B) | (C) | (D) | |
| STATEWIDE | 8,698 | 6,341 | 109 | 6,232 | |
| ALAMEDA | 417 | 80 | 0 | 80 | |
| ALPINE | 0 | 0 | 0 | 0 | |
| AMADOR | 0 | | | | |
| BUTTE | 41 | 17 | | 17 | |
| CALAVERAS | 0 | 1 | 0 | 1 | |
| COLUSA | 1 | 0 | 0 | 0 | |
| CONTRA COSTA | 262 | 174 | 12 | 162 | |
| DEL NORTE | 1 | 2 | _ | 2 | |
| EL DORADO | 39 | 43 | | 43 | |
| FRESNO | 124 | 0 | | 0 | |
| GLENN | 0 | 0 | _ | 0 | |
| HUMBOLDT | 18 | 14 | 2 | 12 | |
| IMPERIAL | 17 | 29 | _ | 29 | |
| INYO | 3 | 1 | 1 | 0 | |
| KERN | 39 | 44 | _ | 44 | |
| KINGS | 14 | 16 | _ | 16 | |
| LAKE | 0 | 0 | 0 | 0 | |
| LASSEN | 5 | 1 | 0 | 1 | |
| LOS ANGELES | 3,396 | 2,618 | _ | 2,618 | |
| MADERA | 12 | 11 | 3 | 8 | |
| MARIN | 91 | 99 | _ | 99 | |
| MARIPOSA | _ | _ | _ | _ | |
| MENDOCINO | 24 | 0 | _ | 0 | |
| MERCED | 19 | 32 | _ | 32 | |
| MODOC | 0 | 0 | 0 | 0 | |
| Modoc | 0 | 0 | _ | 0 | |
| MONTEREY | 44 | 20 | 4 | 16 | |
| NAPA | 26 | 21 | 6 | 15 | |
| NEVADA | 13 | 14 | _ | 14 | |
| ORANGE | 778 | 780 | _ | 780 | |
| PLACER | 39 | 3 | _ | 3 | |
| PLUMAS | 3 | 3 | _ | 3 | |
| RIVERSIDE | 374 | 273 | _ | 273 | |
| SACRAMENTO | 330 | 316 | _ | 316 | |
| SAN BENITO | 8 | 2 | 1 | 1 | |
| SAN BERNARDINO | 209 | 116 | _ | 116 | |
| SAN DIEGO | 964 | 581 | _ | 581 | |
| SAN FRANCISCO | 226 | 26 | _ | 26 | |
| SAN JOAQUIN | 107 | 97 | 1 | 96 | |
| SAN LUIS OBISPO | 58 | 91 | <u>'</u> | 91 | |
| SAN MATEO | 96 | 62 | _ | 62 | |
| SANTA BARBARA | 73 | 63 | 1 | 62 | |
| SANTA CLARA | 302 | 220 | 38 | 182 | |
| SANTA CRUZ | 48 | 37 | 9 | 28 | |
| SHASTA | 43 | 46 | 0 | 46 | |
| SIERRA | 40 | 40 | U | 40 | |
| SISKIYOU | 1 | 1 | 1 | 0 | |
| SOLANO | 77 | 84 | 1 | 84 | |

Small Claims Appeals—Method of Disposition by County Fiscal Year 2006–07

| | | | Stage of Case at Disposition | |
|------------|---------|--------------|------------------------------|---------------------|
| | | Dispositions | | |
| COUNTY | Filings | Total | Before Hearing | After Trial de Novo |
| | (A) | (B) | (C) | (D) |
| STATEWIDE | 8,698 | 6,341 | 109 | 6,232 |
| SONOMA | 62 | 66 | 4 | 62 |
| STANISLAUS | 77 | 67 | 1 | 66 |
| SUTTER | 20 | 20 | 20 | 0 |
| TEHAMA | 8 | 8 | 0 | 8 |
| TRINITY | _ | _ | _ | _ |
| TULARE | 26 | 22 | _ | 22 |
| TUOLUMNE | 12 | 14 | 2 | 12 |
| VENTURA | 141 | 96 | 3 | 93 |
| YOLO | 0 | 0 | 0 | 0 |
| YUBA | 10 | 10 | 0 | 10 |

Column Key:

(C) Data are available only for courts reporting data via JBSIS.

Notes:

0 or — The court reported that no cases occurred or the court did not submit a report in this category.

Probate (Estates, Guardianships, and Conservatorships)— Method of Disposition by County Fiscal Year 2006–07

| | | | | | After | Trial |
|-----------------|-----------|--------------|----------------|--------------|---------|----------|
| | | Dispositions | Dismissals and | Other Before | | |
| COUNTY | Filings | Total | Transfers | Trial | By Jury | By Court |
| | (Å) | (B) | (C) | (D) | (E) | (F) |
| STATEWIDE | 48,195 | 39,123 | 2,711 | 14,951 | 25 | 21,436 |
| ALAMEDA | 2,043 | 1,338 | 143 | 1,174 | 0 | 21 |
| ALPINE | 3 | 0 | 0 | 0 | 0 | 0 |
| AMADOR | 88 | _ | _ | _ | _ | _ |
| BUTTE | 550 | 393 | 21 | 5 | 0 | 367 |
| CALAVERAS | 88 | 77 | 3 | 73 | 0 | 1 |
| COLUSA | 45 | 39 | 1 | 0 | 0 | 38 |
| CONTRA COSTA | 1,410 | 106 | 85 | 15 | 0 | 6 |
| DEL NORTE | 70 | 81 | 6 | 48 | 0 | 27 |
| EL DORADO | 137 | 298 | 27 | 28 | 4 | 239 |
| FRESNO | 1,097 | 1,121 | 330 | 678 | 1 | 112 |
| GLENN | 61 | 38 | 0 | 3 | 0 | 35 |
| HUMBOLDT | 371 | 308 | 9 | 21 | 0 | 278 |
| IMPERIAL | 266 | 288 | 2 | 238 | 0 | 48 |
| INYO | 33 | 21 | 1 | 20 | 0 | 0 |
| KERN | 1,255 | 1,007 | 11 | 103 | 0 | 893 |
| KINGS | 274 | 1,007 | 4 | 145 | 0 | 033 |
| LAKE | 205 | 143 | 15 | 58 | 0 | 70 |
| LASSEN | 75 | 57 | 9 | 48 | 0 | 0 |
| LOS ANGELES | 12,177 | 9,394 | 333 | 467 | 2 | 8,592 |
| MADERA | 199 | 192 | 8 | 26 | 0 | 158 |
| MARIN | 463 | 551 | 81 | 455 | 0 | 156 |
| MARIPOSA | 403 | 331 | 01 | 400 | U | 10 |
| MENDOCINO | 101 | 4 | 2 | 0 | 1 | |
| MERCED | | • | 329 | 306 | 0 | |
| Modoc | 399 74 | 1,096 | 2 | | 0 | 461 |
| MONO | | 48 | 0 | 13 | 0 | 33 |
| | 10 | | - | 1 | - | 0 |
| MONTEREY | 489 | 458 | 19 | 404 | 0 | 35 |
| NAPA | 238 | 210 | 14 | 168 | 0 | 28 |
| NEVADA | 190 | 171 | 12 | 123 | 0 | 36 |
| ORANGE | 1,730 | 1,571 | 2 | 1,562 | 0 | 7 |
| PLACER | 394 | 438 | 20 | 417 | 0 | 1 |
| PLUMAS | 64 | 29 | 0 | 29 | 0 | 0 |
| RIVERSIDE | 3,218 | 2,342 | 377 | 1,605 | 0 | 360 |
| SACRAMENTO | 1,813 | 308 | 11 | 126 | 0 | 171 |
| SAN BENITO | 53 | 24 | 3 | 17 | 0 | 4 |
| SAN BERNARDINO | 2,741 | 1,823 | 268 | 1,492 | 0 | 63 |
| SAN DIEGO | 3,946 | 2,574 | 148 | 1,883 | 0 | 543 |
| SAN FRANCISCO | 1,292 | 824 | 19 | 0 | 0 | 805 |
| SAN JOAQUIN | 958 | 781 | 21 | 12 | 1 | 747 |
| SAN LUIS OBISPO | 388 | 265 | 13 | 10 | 0 | 242 |
| SAN MATEO | 1,070 | 458 | 32 | 29 | 0 | 397 |
| SANTA BARBARA | 548 | 493 | 37 | 442 | 0 | 14 |
| SANTA CLARA | 1,911 | 5,386 | 34 | 395 | 15 | 4,942 |
| SANTA CRUZ | 321 | 308 | 17 | 265 | 0 | 26 |
| SHASTA | 417 | 132 | 34 | 98 | 0 | 0 |
| SIERRA | | | _ | | | |
| SISKIYOU | 116 | 88 | 6 | 82 | 0 | 0 |
| SOLANO | 696 | 389 | 38 | 0 | 1 | 350 |

Probate (Estates, Guardianships, and Conservatorships)— Method of Disposition by County Fiscal Year 2006–07

| | | | | | After | Trial |
|------------|---------|--------------|----------------|--------------|---------|----------|
| | | Dispositions | Dismissals and | Other Before | | |
| COUNTY | Filings | Total | Transfers | Trial | By Jury | By Court |
| | (A) | (B) | (C) | (D) | (E) | (F) |
| STATEWIDE | 48,195 | 39,123 | 2,711 | 14,951 | 25 | 21,436 |
| SONOMA | 875 | 825 | 60 | 761 | 0 | 4 |
| STANISLAUS | 814 | 510 | 9 | 497 | 0 | 4 |
| SUTTER | 162 | 169 | 10 | 159 | 0 | 0 |
| TEHAMA | 145 | 124 | 1 | 123 | 0 | 0 |
| TRINITY | _ | _ | _ | _ | _ | _ |
| TULARE | 541 | 449 | 20 | 10 | 0 | 419 |
| TUOLUMNE | 168 | 177 | 9 | 3 | 0 | 165 |
| VENTURA | 974 | 697 | 12 | 12 | 0 | 673 |
| YOLO | 280 | 200 | 21 | 176 | 0 | 3 |
| YUBA | 149 | 150 | 22 | 126 | 0 | 2 |

Column Key:

(C) Includes other dismissals and transfers and dismissed for lack of prosecution.

(D) Includes summary judgments and all other judgments before trial.

Notes:

| | | | Dismissal for Delay in | | |
|------------------|----------------|------------------------|------------------------|---------------------|--------------------|
| COUNTY | Filings (A) | Dispositions Total (B) | Prosecution (C) | Before Trial (D) | After Trial (E) |
| STATEWIDE | 154,480 | 130,213 | 5,770 | 122,892 | 1,551 |
| ALAMEDA | 5,399 | 4,513 | 2 | 4,056 | 455 |
| ALPINE | 4 | 4 | 0 | 4 | 0 |
| AMADOR * | 224 | _ | _ | _ | |
| BUTTE * | 1,155 | 1,181 | 0 | 1,181 | 0 |
| CALAVERAS | 229 | 229 | 23 | 190 | 16 |
| COLUSA | 95 | 96 | 0 | 93 | 3 |
| CONTRA COSTA | 3,839 | 504 | 30 | 474 | 0 |
| DEL NORTE * | 166 | 133 | 3 | 130 | 0 |
| EL DORADO * | 1,004 | 1,066 | 14 | 1,052 | 0 |
| FRESNO * | 4,158 | 1,000 | | 1,002 | |
| GLENN * | 155 | 147 | 0 | 147 | 0 |
| HUMBOLDT | 489 | 411 | 4 | 405 | 2 |
| IMPERIAL * | 622 | 1,121 | 223 | 898 | 0 |
| INYO | 100 | 61 | 0 | 56 | 5 |
| KERN * | 3,497 | 3,778 | 4 | 3,774 | 0 |
| KINGS * | 691 | 90 | 0 | 90 | 0 |
| LAKE | 313 | 241 | - | 230 | 11 |
| | | | 0 | | |
| LASSEN | 170 | 159 | 0 | 158 | 1 |
| LOS ANGELES * | 38,687 | 34,254 | 2,014 | 32,240 | 0 |
| MADIN | 601 | 475 | 1 | 463 | 11 |
| MARIN * | 1,022 | 1,141 | 14 | 1,127 | 0 |
| MARIPOSA * | _ | _ | _ | | |
| MENDOCINO | 303 | 346 | 0 | 346 | 0 |
| WILKOLD | 941 | 662 | 2 | 660 | 0 |
| MODOC * | 62 | 57 | 2 | 53 | 2 |
| IVIONO | 48 | 31 | 0 | 31 | 0 |
| MONTEREY | 1,322 | 1,101 | 0 | 1,100 | 1 |
| NAPA | 569 | 559 | 2 | 542 | 15 |
| NEVADA * | 395 | 315 | 0 | 315 | 0 |
| ORANGE * | 11,438 | 9,791 | 0 | 9,791 | 0 |
| PLACER * | 1,592 | 1,280 | 0 | 1,280 | 0 |
| PLUMAS * | 113 | 109 | 2 | 107 | 0 |
| RIVERSIDE | 9,414 | 7,024 | 6 | 7,018 | 0 |
| SACRAMENTO * | 7,078 | 5,460 | 0 | 5,460 | 0 |
| SAN BENITO | 223 | 72 | 0 | 71 | 1 |
| SAN BERNARDINO * | 9,414 | 9,555 | 1,469 | 8,086 | 0 |
| SAN DIEGO * | 14,496 | 14,402 | 1,108 | 13,294 | 0 |
| SAN FRANCISCO * | 3,089 | 2,815 | 18 | 2,797 | 0 |
| SAN JOAQUIN | 2,762 | 2,258 | 0 | 1,949 | 309 |
| SAN LUIS OBISPO | 1,051 | 807 | 0 | 724 | 83 |
| SAN MATEO * | 2,634 | 2,067 | 0 | 2,067 | 0 |
| SANTA BARBARA | 1,552 | 1,284 | 0 | 1,257 | 27 |
| SANTA CLARA | 6,499 | 4,936 | 3 | 4,877 | 56 |
| SANTA CRUZ | 988 | 972 | 15 | 957 | 0 |
| SHASTA | 1,167 | 953 | 14 | 868 | 71 |
| SIERRA * | | _ | | | |
| SISKIYOU | 227 | 205 | 0 | 202 | 3 |
| SOLANO * | 2,121 | 1,491 | 8 | 1,483 | 0 |

| | | | Dismissal for Delay in | | |
|------------|---------|--------------------|------------------------|--------------|-------------|
| COUNTY | Filings | Dispositions Total | Prosecution | Before Trial | After Trial |
| | (A) | (B) | (C) | (D) | (E) |
| STATEWIDE | 154,480 | 130,213 | 5,770 | 122,892 | 1,551 |
| SONOMA | 2,021 | 1,920 | 221 | 1,699 | 0 |
| STANISLAUS | 2,327 | 2,241 | 6 | 1,990 | 245 |
| SUTTER | 502 | 466 | 1 | 366 | 99 |
| TEHAMA | 389 | 326 | 0 | 321 | 5 |
| TRINITY | _ | _ | _ | _ | _ |
| TULARE * | 1,985 | 2,459 | 527 | 1,932 | 0 |
| TUOLUMNE | 297 | 336 | 32 | 256 | 48 |
| VENTURA * | 3,721 | 3,346 | 2 | 3,344 | 0 |
| YOLO | 743 | 605 | 0 | 571 | 34 |
| YUBA | 377 | 358 | 0 | 310 | 48 |

Column Key:

* Columns *C*–*E* do not equal the sum of column *B* of Tables 5h.fl1 through 5h.fl3 because JBSIS combined marital case types details were not distinguishable.

(D) Includes before- and after-hearing dismissals, transfers, and judgments.

Notes:

"Family law (marital)" represents family law cases where the case types are not distinguishable.

Dissolution of Marriage—Method of Disposition by County Fiscal Year 2006–07

| | | | Dismissal for Delay | | |
|--------------------------------|--------------|--------------------|---------------------|--------------------|-------------|
| COUNTY | Filings | Dispositions Total | in Prosecution | Other Before Trial | After Trial |
| | (A) | · (B) | (C) | (D) | (E) |
| STATEWIDE | 147,368 | 123,965 | 5,455 | 117,075 | 1,435 |
| ALAMEDA | 5,152 | 4,341 | 2 | 3,931 | 408 |
| ALPINE | 4 | 4 | 0 | 4 | 0 |
| AMADOR | 199 | _ | _ | _ | _ |
| BUTTE | 1,092 | 1,139 | 0 | 1,139 | 0 |
| CALAVERAS | 215 | 205 | 17 | 174 | 14 |
| COLUSA | 93 | 92 | 0 | 89 | 3 |
| CONTRA COSTA | 3,640 | 288 | 1 | 287 | 0 |
| DEL NORTE | 163 | 133 | 3 | 130 | 0 |
| EL DORADO | 1,004 | 1,044 | 14 | 1,030 | 0 |
| FRESNO | 3,952 | | _ | | |
| GLENN | 148 | 138 | 0 | 138 | _ |
| HUMBOLDT | 462 | 395 | 4 | 389 | |
| IMPERIAL | 607 | 1,094 | 215 | 879 | |
| INYO | 91 | 56 | 0 | 52 | 4 |
| KERN | 3,266 | 3,622 | 3 | 3,619 | |
| KINGS | 666 | 89 | 0 | 89 | _ |
| LAKE | 289 | 216 | 0 | 207 | 9 |
| LASSEN | 156 | 148 | 0 | 147 | 1 |
| LOS ANGELES | 37,497 | 33,568 | 1,991 | 31,577 | |
| MADERA | 572 | 452 | 1,331 | 441 | 10 |
| MARIN | 971 | 1,107 | 14 | 1,093 | |
| MARIPOSA | 571 | 1,107 | 17 | 1,000 | |
| MENDOCINO | 285 | 331 | 0 | 331 | |
| MERCED | 919 | 633 | 2 | 631 | |
| MODOC | 61 | 53 | 2 | 49 | 2 |
| MONO | 44 | 28 | 0 | 28 | |
| MONTEREY | 1,299 | 1,081 | 0 | 1,080 | 1 |
| NAPA | 533 | 454 | 2 | 442 | 10 |
| NEVADA | 368 | 299 | 0 | 299 | 10 |
| ORANGE | 11,438 | 9,791 | 0 | 9,791 | |
| PLACER | 1,438 | 1,211 | 0 | 1,211 | |
| PLUMAS | 96 | 96 | 2 | 94 | _ |
| RIVERSIDE | 8,885 | 6,672 | 5 | 6,667 | 0 |
| SACRAMENTO | 6,387 | 5,315 | 0 | 5,315 | U |
| SAN BENITO | 208 | 71 | 0 | 70 | 1 |
| SAN BERNARDINO | 8,961 | 9,224 | 1,379 | 7,845 | I |
| SAN DIEGO | 13,670 | 13,613 | 1,009 | 12,604 | |
| SAN FRANCISCO | 2,998 | 2,813 | 1,009 | 2,797 | |
| | | | 0 | | 207 |
| SAN JOAQUIN SAN LUIS OBISPO | 2,662 984 | 2,158 | | 1,871 | 287 81 |
| | | 775 | 0 | 694 | 01 |
| SAN MATEO | 2,447 | 345 | 0 | 345 | |
| SANTA BARBARA SANTA CLARA | 1,468 | 1,189 | 0 | 1,165 | 24 50 |
| | 6,221 | 4,756 | 2 | 4,704 | |
| SANTA CRUZ | 931 | 915 | 14 | 901 | 0 |
| SHASTA | 1,085 | 918 | 13 | 836 | 69 |
| SIERRA | - 040 | 404 | | 404 | |
| SISKIYOU | 218 | 194 | 0 | 191 | 3 |
| SOLANO | 1,957 | 1,377 | 7 | 1,370 | _ |

Dissolution of Marriage—Method of Disposition by County Fiscal Year 2006–07

| | | | Dismissal for Delay | | |
|------------|---------|--------------------|---------------------|--------------------|-------------|
| COUNTY | Filings | Dispositions Total | in Prosecution | Other Before Trial | After Trial |
| | (A) | (B) | (C) | (D) | (E) |
| STATEWIDE | 147,368 | 123,965 | 5,455 | 117,075 | 1,435 |
| SONOMA | 1,889 | 1,813 | 183 | 1,630 | 0 |
| STANISLAUS | 2,190 | 2,159 | 6 | 1,912 | 241 |
| SUTTER | 465 | 441 | 1 | 349 | 91 |
| TEHAMA | 367 | 312 | 0 | 307 | 5 |
| TRINITY | _ | - | _ | _ | _ |
| TULARE | 1,892 | 2,398 | 516 | 1,882 | _ |
| TUOLUMNE | 277 | 319 | 29 | 244 | 46 |
| VENTURA | 3,449 | 3,184 | 2 | 3,182 | _ |
| YOLO | 681 | 555 | 0 | 528 | 27 |
| YUBA | 356 | 341 | 0 | 295 | 46 |

Column Key:

(D) Includes before- and after-hearing dismissals, transfers, and judgments.

Notes:

Legal Separation—Method of Disposition by County Fiscal Year 2006–07

| | | | Dismissal for Delay | | |
|-----------------|-------------|--------------------|---------------------|--------------------|--------------|
| COUNTY | Filings | Dispositions Total | in Prosecution | Other Before Trial | After Trial |
| | (A) | (B) | (C) | (D) | (E) |
| STATEWIDE | 5,044 | 4,433 | 235 | 4,150 | 48 |
| ALAMEDA | 173 | 106 | 0 | 96 | 10 |
| ALPINE | 0 | 0 | 0 | 0 | 0 |
| AMADOR | 18 | _ | _ | _ | _ |
| BUTTE | 44 | 28 | 0 | 28 | 0 |
| CALAVERAS | 13 | 14 | 3 | 11 | 0 |
| COLUSA | 2 | 3 | 0 | 3 | 0 |
| CONTRA COSTA | 143 | 105 | 28 | 77 | 0 |
| DEL NORTE | 1 | 0 | 0 | 0 | 0 |
| EL DORADO | 0 | 13 | 0 | 13 | 0 |
| FRESNO | 150 | _ | _ | _ | _ |
| GLENN | 5 | 7 | 0 | 7 | _ |
| HUMBOLDT | 22 | 11 | 0 | 11 | 0 |
| IMPERIAL | 12 | 19 | 7 | 12 | _ |
| INYO | 7 | 2 | 0 | 2 | 0 |
| KERN | 137 | 60 | 1 | 59 | _ |
| KINGS | 16 | 1 | 0 | 1 | _ |
| LAKE | 20 | 10 | 0 | 8 | 2 |
| LASSEN | 10 | 7 | 0 | 7 | 0 |
| LOS ANGELES | 822 | 427 | 12 | 415 | _ |
| MADERA | 23 | 15 | 0 | 14 | 1 |
| MARIN | 40 | 25 | 0 | 25 | <u> </u> |
| MARIPOSA | | 20 | | | _ |
| MENDOCINO | 13 | 12 | 0 | 12 | |
| MERCED | 13 | 10 | 0 | 10 | |
| MODOC | 0 | 2 | 0 | 2 | 0 |
| MONO | 4 | 3 | 0 | 3 | U |
| MONTEREY | 19 | 19 | 0 | 19 | 0 |
| NAPA | 28 | 19 | 0 | 12 | 0 |
| NEVADA | 24 | 14 | 0 | 14 | U |
| ORANGE | 0 | 0 | 0 | 0 | _ |
| PLACER | 127 | 48 | 0 | 48 | _ |
| PLUMAS | 16 | 11 | | 11 | _ |
| RIVERSIDE | 393 | 167 | 0 | 167 | 0 |
| | | | - | | U |
| SACRAMENTO | 454 | 65 | 0 | 65 | _ |
| SAN BENITO | 13 | 1 | 0 | 1 | 0 |
| SAN BERNARDINO | 299 | 218 | 62 | 156 | _ |
| SAN DIEGO | 568 | 529 | 71 | 458 | _ |
| SAN FRANCISCO | 63 | 2 | 2 | 2.1 | |
| SAN JOAQUIN | 58 | 49 | 0 | 34 | 15 |
| SAN LUIS OBISPO | 52 | 12 | 0 | 12 | 0 |
| SAN MATEO | 134 | 1,722 | 0 | 1,722 | _ |
| SANTA CLARA | 59 | 38 | 0 | 36 | 2 |
| SANTA CRUZ | 208 | 127 | 1 | 120 | 6 |
| SANTA CRUZ | 46 | 48 | 1 | 47 | 0 |
| SHASTA | 48 | 13 | 1 | 12 | 0 |
| SIERRA | _ | _ | _ | _ | - |
| SISKIYOU | 8 | 6 | 0 | 6 | 0 |
| SOLANO | 123 | 84 | 1 | 83 | _ |

Legal Separation—Method of Disposition by County Fiscal Year 2006–07

| COLINITY | File | Diagraphica Tatal | Dismissal for Delay | | After Trial |
|------------|---------|--------------------|---------------------|-------|-------------|
| COUNTY | Filings | Dispositions Total | | | |
| | (A) | (B) | (C) | (D) | (E) |
| STATEWIDE | 5,044 | 4,433 | 235 | 4,150 | 48 |
| SONOMA | 107 | 72 | 32 | 40 | 0 |
| STANISLAUS | 102 | 57 | 0 | 55 | 2 |
| SUTTER | 25 | 17 | 0 | 14 | 3 |
| TEHAMA | 17 | 10 | 0 | 10 | 0 |
| TRINITY | _ | _ | _ | _ | _ |
| TULARE | 66 | 35 | 10 | 25 | _ |
| TUOLUMNE | 13 | 13 | 3 | 9 | 1 |
| VENTURA | 218 | 117 | 0 | 117 | _ |
| YOLO | 49 | 31 | 0 | 27 | 4 |
| YUBA | 19 | 16 | 0 | 14 | 2 |

Column Key:

(D) Includes before- and after-hearing dismissals, transfers, and judgments.

Notes:

Nullity of Marriage—Method of Disposition by County Fiscal Year 2006–07

| | | | Dismissal for Delay | | |
|-----------------|---------|--------------------|---------------------|--------------------|-------------|
| COUNTY | Filings | Dispositions Total | in Prosecution | Other Before Trial | After Trial |
| | (A) | (B) | (C) | (D) | (E) |
| STATEWIDE | 2,068 | 1,427 | 75 | 1,293 | 59 |
| ALAMEDA | 74 | 66 | 0 | 29 | 37 |
| ALPINE | 0 | 0 | 0 | 0 | 0 |
| AMADOR | 7 | _ | _ | _ | _ |
| BUTTE | 19 | 14 | 0 | 14 | _ |
| CALAVERAS | 1 | 2 | 0 | 1 | 1 |
| COLUSA | 0 | 0 | 0 | 0 | 0 |
| CONTRA COSTA | 56 | 4 | 0 | 4 | 0 |
| DEL NORTE | 2 | 0 | 0 | 0 | _ |
| EL DORADO | 0 | 9 | 0 | 9 | _ |
| FRESNO | 56 | _ | _ | _ | _ |
| GLENN | 2 | 2 | 0 | 2 | _ |
| HUMBOLDT | 5 | 3 | 0 | 3 | 0 |
| IMPERIAL | 3 | 8 | 1 | 7 | |
| INYO | 2 | 2 | 0 | 1 | 1 |
| KERN | 94 | 96 | 0 | 96 | <u> </u> |
| KINGS | | | | | _ |
| | 9 | 0 | 0 | 0 | 0 |
| LAKE | 4 | 8 | 0 | 8 | 0 |
| LASSEN | 4 | 4 | 0 | 4 | 0 |
| LOS ANGELES | 368 | 259 | 11 | 248 | |
| MADERA | 6 | 8 | 0 | 8 | 0 |
| MARIN | 11 | 9 | 0 | 9 | _ |
| MARIPOSA | _ | _ | _ | _ | _ |
| MENDOCINO | 5 | 3 | 0 | 3 | |
| MERCED | 9 | 19 | 0 | 19 | 0 |
| MODOC | 1 | 0 | 0 | 0 | 0 |
| MONO | 0 | 0 | 0 | 0 | _ |
| MONTEREY | 4 | 1 | 0 | 1 | 0 |
| NAPA | 8 | 5 | 0 | 5 | 0 |
| NEVADA | 3 | 2 | 0 | 2 | |
| ORANGE | 0 | 0 | 0 | 0 | |
| PLACER | 27 | 21 | 0 | 21 | |
| PLUMAS | 1 | 2 | 0 | 2 | |
| RIVERSIDE | 136 | 72 | 0 | 72 | 0 |
| SACRAMENTO | 237 | 80 | 0 | 80 | _ |
| SAN BENITO | 2 | 0 | 0 | 0 | 0 |
| SAN BERNARDINO | 154 | 113 | 28 | 85 | _ |
| SAN DIEGO | 258 | 260 | 28 | 232 | _ |
| SAN FRANCISCO | 28 | 0 | 0 | 0 | _ |
| SAN JOAQUIN | 42 | 51 | 0 | 44 | 7 |
| SAN LUIS OBISPO | 15 | 9 | 0 | 8 | 1 |
| SAN MATEO | 53 | 0 | 0 | 0 | _ |
| SANTA BARBARA | 25 | 25 | 0 | 24 | 1 |
| SANTA CLARA | 70 | 53 | 0 | 53 | 0 |
| SANTA CRUZ | 11 | 9 | 0 | 9 | 0 |
| SHASTA | 34 | 18 | 0 | 16 | 2 |
| SIERRA | _ | _ | _ | _ | _ |
| SISKIYOU | 1 | 4 | 0 | 4 | 0 |
| SOLANO | 41 | 30 | 0 | 30 | _ |

Nullity of Marriage—Method of Disposition by County Fiscal Year 2006–07

| | | | Dismissal for Delay | | |
|------------|---------|--------------------|---------------------|--------------------|-------------|
| COUNTY | Filings | Dispositions Total | in Prosecution | Other Before Trial | After Trial |
| | (A) | (B) | (C) | (D) | (E) |
| STATEWIDE | 2,068 | 1,427 | 75 | 1,293 | 59 |
| SONOMA | 25 | 35 | 6 | 29 | 0 |
| STANISLAUS | 35 | 25 | 0 | 23 | 2 |
| SUTTER | 12 | 8 | 0 | 3 | 5 |
| TEHAMA | 5 | 1 | 0 | 1 | 0 |
| TRINITY | _ | _ | _ | _ | _ |
| TULARE | 27 | 26 | 1 | 25 | _ |
| TUOLUMNE | 7 | 4 | 0 | 3 | 1 |
| VENTURA | 54 | 45 | 0 | 45 | _ |
| YOLO | 13 | 11 | 0 | 10 | 1 |
| YUBA | 2 | 1 | 0 | 1 | 0 |

Column Key:

(D) Includes before- and after-hearing dismissals, transfers, and judgments.

Notes:

Family Law Petitions—Method of Disposition by County Fiscal Year 2006–07

| | | | Dismissal for | | | |
|-----------------|---------|--------------------|---------------|--------------|---------------|-------------|
| | | | Delay in | Other Before | | |
| COUNTY | Filings | Dispositions Total | Prosecution | Hearing | After Hearing | After Trial |
| | (A) | (B) | (C) | (D) | (E) | (F) |
| STATEWIDE | 305,976 | 245,931 | 17,665 | 138,938 | 88,779 | 549 |
| ALAMEDA | 9,249 | 8,501 | 946 | 5,901 | 1,633 | 21 |
| ALPINE | 33 | 8 | 0 | 4 | 4 | 0 |
| AMADOR | 212 | _ | _ | _ | _ | _ |
| BUTTE | 2,415 | 1,761 | 0 | 1,021 | 740 | 0 |
| CALAVERAS | 431 | 383 | 12 | 271 | 81 | 19 |
| COLUSA | 195 | 133 | 0 | 116 | 17 | 0 |
| CONTRA COSTA | 6,888 | 1,633 | 371 | 457 | 803 | 2 |
| DEL NORTE | 341 | 288 | 33 | 224 | 31 | 0 |
| EL DORADO | 1,479 | 966 | 10 | 786 | 170 | 0 |
| FRESNO | 11,363 | _ | _ | _ | _ | _ |
| GLENN | 438 | 388 | 0 | 264 | 124 | 0 |
| HUMBOLDT | 1,736 | 1,793 | 107 | 941 | 745 | 0 |
| IMPERIAL | 243 | 304 | 92 | 66 | 146 | 0 |
| INYO | 148 | 98 | 0 | 84 | 12 | 2 |
| KERN | 9,285 | 8,047 | 55 | 5,739 | 2,253 | 0 |
| KINGS | 1,902 | 451 | 0 | 424 | 27 | 0 |
| LAKE | 906 | 600 | 9 | 472 | 104 | 15 |
| LASSEN | 385 | 392 | 0 | 291 | 100 | 1 |
| LOS ANGELES | 85,099 | 80,299 | 10,953 | 23,710 | 45,636 | 0 |
| MADERA | 2,147 | 1,453 | 8 | 786 | 647 | 12 |
| MARIN | 1,149 | 1,117 | 57 | 844 | 216 | 0 |
| MARIPOSA | 1,145 | 1,117 | 31 | 044 | 210 | 0 |
| MENDOCINO | 1,164 | 1,605 | 0 | 944 | 661 | |
| MERCED | 3,209 | 2,648 | 138 | 1,832 | 678 | 0 |
| MODOC | 209 | 2,040 | 6 | 109 | 67 | 22 |
| | | 204 | 0 | 21 | 1 | 0 |
| MONO | 66 | | | | | |
| MONTEREY | 2,911 | 2,137 | 1 | 1,652 | 484 | 0 |
| NAPA | 985 | 1,053 | 21 | 767 | 247 | 18 |
| NEVADA | 647 | 500 | 22 | 369 | 109 | 0 |
| ORANGE | 16,897 | 11,082 | 0 | 5,861 | 5,221 | 0 |
| PLACER | 2,938 | 1,342 | 7 | 1,129 | 206 | 0 |
| PLUMAS | 312 | 189 | 4 | 135 | 50 | 0 |
| RIVERSIDE | 21,317 | 14,854 | 90 | 11,777 | 2,987 | 0 |
| SACRAMENTO | 18,591 | 16,454 | 48 | 4,795 | 11,611 | 0 |
| SAN BENITO | 484 | 84 | 5 | 58 | 21 | 0 |
| SAN BERNARDINO | 24,044 | 19,352 | 2,949 | 15,639 | 764 | 0 |
| SAN DIEGO | 21,398 | 20,994 | 595 | 18,723 | 1,676 | 0 |
| SAN FRANCISCO | 5,926 | 4,288 | 798 | 2,831 | 659 | 0 |
| SAN JOAQUIN | 7,506 | 6,917 | 0 | 5,532 | 1,368 | 17 |
| SAN LUIS OBISPO | 1,480 | 1,272 | 0 | 950 | 317 | 5 |
| SAN MATEO | 3,662 | 1,640 | 23 | 1,419 | 198 | 0 |
| SANTA BARBARA | 2,190 | 1,816 | 6 | 1,370 | 425 | 15 |
| SANTA CLARA | 7,395 | 8,013 | 0 | 5,430 | 2,575 | 8 |
| SANTA CRUZ | 1,279 | 902 | 4 | 433 | 461 | 4 |
| SHASTA | 2,039 | 1,647 | 5 | 1,301 | 321 | 20 |
| SIERRA | _ | _ | _ | _ | _ | |
| SISKIYOU | 591 | 492 | 1 | 459 | 32 | 0 |
| SOLANO | 3,223 | 2,507 | 8 | 2,255 | 244 | 0 |

Family Law Petitions—Method of Disposition by County Fiscal Year 2006-07

| | | | Dismissal for | | | |
|------------|---------|--------------------|---------------|--------------|---------------|-------------|
| | | | Delay in | Other Before | | |
| COUNTY | Filings | Dispositions Total | Prosecution | Hearing | After Hearing | After Trial |
| | (A) | (B) | (C) | (D) | (E) | (F) |
| STATEWIDE | 305,976 | 245,931 | 17,665 | 138,938 | 88,779 | 549 |
| SONOMA | 2,675 | 2,706 | 119 | 2,020 | 567 | 0 |
| STANISLAUS | 4,757 | 4,381 | 10 | 2,932 | 1,345 | 94 |
| SUTTER | 1,158 | 957 | 3 | 631 | 80 | 243 |
| TEHAMA | 717 | 524 | 0 | 433 | 91 | 0 |
| TRINITY | _ | _ | _ | _ | _ | _ |
| TULARE | 3,044 | 1,370 | 14 | 1,146 | 210 | 0 |
| TUOLUMNE | 613 | 732 | 20 | 531 | 160 | 21 |
| VENTURA | 4,117 | 2,693 | 115 | 1,732 | 846 | 0 |
| YOLO | 1,412 | 887 | 0 | 566 | 311 | 10 |
| YUBA | 976 | 1,052 | 0 | 755 | 297 | 0 |

Column Key:

(A) and (D) (D) Includes juvenile dependency adoption cases reported on JBSIS. Includes transfers, dismissals, and judgments.

Notes:

"Family law petitions" include Department of Child Support Services (DCSS), domestic violence prevention, and other family law cases.

Limited Civil—Method of Disposition by County Fiscal Year 2006–07

| | | | Dismissal for | | After | Trial |
|-----------------|---------|--------------|---------------|--------------|---------|----------|
| | | Dispositions | Delay in | Other Before | | |
| COUNTY | Filings | Total | Prosecution | Trial | By Jury | By Court |
| | (A) | (B) | (C) | (D) | (E) | (F) |
| STATEWIDE | 560,050 | 510,907 | 22,323 | 443,095 | 359 | 45,130 |
| ALAMEDA | 17,944 | 19,680 | 0 | 18,928 | 9 | 743 |
| ALPINE | 30 | 17 | 0 | 17 | 0 | 0 |
| AMADOR | 344 | | | | _ | _ |
| BUTTE | 2,643 | 2,498 | 0 | 2,231 | 0 | 267 |
| CALAVERAS | 432 | 401 | 2 | 290 | 1 | 108 |
| COLUSA | 163 | 129 | 0 | 123 | 0 | 6 |
| CONTRA COSTA | 11,738 | 11,661 | 87 | 10,719 | 7 | 848 |
| DEL NORTE | (i) 184 | (i) 301 | 18 | 136 | 0 | 147 |
| EL DORADO | 1,771 | 1,689 | 84 | 1,452 | 28 | 125 |
| FRESNO | 13,952 | 9,653 | 10 | 8,995 | 7 | 641 |
| GLENN | 273 | 224 | 0 | 172 | 0 | 52 |
| HUMBOLDT | 1,351 | 1,145 | 5 | 945 | 0 | 195 |
| IMPERIAL | 1,765 | 1,557 | 58 | 1,374 | 0 | 125 |
| INYO | 178 | 126 | 0 | 124 | 0 | 2 |
| KERN | 10,892 | 10,191 | 2,052 | 4,866 | 3 | 3,270 |
| KINGS | 1,744 | 1,595 | 156 | 1,439 | 0 | 0 |
| LAKE | 775 | 705 | 1 | 610 | 0 | 94 |
| LASSEN | 763 | 636 | 0 | 604 | 1 | 31 |
| LOS ANGELES | 156,514 | 155,766 | 14,208 | 131,317 | 164 | 10,077 |
| MADERA | 2,628 | 1,297 | 1 1 1 1 | 1,170 | 1 | 125 |
| MARIN | 1,913 | 1,915 | 74 | 1,771 | 0 | 70 |
| MARIPOSA | 1,515 | 1,515 | - 14 | 1,771 | | 70 |
| MENDOCINO | 971 | 1,112 | 237 | 863 | 3 | 9 |
| MERCED | 3,264 | 2,783 | 63 | 2,235 | 1 | 484 |
| MODOC | 73 | 66 | 03 | 45 | 0 | 21 |
| MONO | 66 | 49 | 24 | 22 | 2 | 1 |
| MONTEREY | 4,104 | 3,624 | 46 | 3,435 | 0 | 143 |
| NAPA | 1,074 | 941 | 6 | 824 | 1 | |
| | , | - | - | - | | 110 |
| NEVADA | 888 | 669 | 43 | 563 | 0 | 63 |
| ORANGE | 39,030 | 33,992 | 1,621 | 24,917 | 19 | 7,435 |
| PLACER | 3,374 | 2,959 | 5 | 2,728 | 4 | 222 |
| PLUMAS | 205 | 207 | 1 | 183 | 1 | 22 |
| RIVERSIDE | 29,331 | 24,537 | 942 | 17,428 | 1 | 6,166 |
| SACRAMENTO | 85,908 | 82,759 | 1 | 79,923 | 8 | 2,827 |
| SAN BENITO | 577 | 428 | 0 | 394 | 0 | 34 |
| SAN BERNARDINO | 32,116 | 28,713 | 1,086 | 25,443 | 13 | 2,171 |
| SAN DIEGO | 37,081 | 33,789 | 209 | 30,526 | 46 | 3,008 |
| SAN FRANCISCO | 10,433 | 41 | 0 | 10 | 9 | 22 |
| SAN JOAQUIN | 9,770 | 8,173 | 384 | 6,843 | 4 | 942 |
| SAN LUIS OBISPO | 2,411 | 2,163 | 59 | 1,659 | 0 | 445 |
| SAN MATEO | 8,063 | 5,724 | 1 | 5,461 | 1 | 261 |
| SANTA BARBARA | 3,810 | 3,678 | 5 | 3,470 | 0 | 203 |
| SANTA CLARA | 16,898 | 12,690 | 4 | 12,017 | 3 | 666 |
| SANTA CRUZ | 2,141 | 2,134 | 2 | 1,969 | 1 | 162 |
| SHASTA | 2,432 | 2,361 | 3 | 2,096 | 3 | 259 |
| SIERRA | | | _ | | | |
| SISKIYOU | 445 | 388 | 20 | 336 | 1 | 31 |
| SOLANO | 6,541 | 7,456 | 2 | 6,803 | 2 | 649 |

Limited Civil—Method of Disposition by County Fiscal Year 2006–07

| | | | Dismissal for | | After | Trial |
|------------|---------|--------------|---------------|--------------|---------|----------|
| | | Dispositions | Delay in | Other Before | | |
| COUNTY | Filings | Total | Prosecution | Trial | By Jury | By Court |
| | (A) | (B) | (C) | (D) | (E) | (F) |
| STATEWIDE | 560,050 | 510,907 | 22,323 | 443,095 | 359 | 45,130 |
| SONOMA | 4,577 | 4,415 | 64 | 4,068 | 4 | 279 |
| STANISLAUS | 7,088 | 6,381 | 425 | 5,921 | 4 | 31 |
| SUTTER | 1,087 | 963 | 9 | 839 | 0 | 115 |
| TEHAMA | 697 | 725 | 0 | 694 | 0 | 31 |
| TRINITY | _ | _ | _ | _ | _ | _ |
| TULARE | 5,781 | 5,289 | 194 | 4,578 | 1 | 516 |
| TUOLUMNE | 535 | 529 | 9 | 440 | 0 | 80 |
| VENTURA | 8,477 | 7,386 | 0 | 6,798 | 6 | 582 |
| YOLO | 1,788 | 1,648 | 102 | 1,480 | 0 | 66 |
| YUBA | 1,017 | 949 | 0 | 801 | 0 | 148 |

Column Key:

(D) Includes before- and after-hearing dismissals, transfers, and judgments.

Notes:

(i) Incomplete data; reports were submitted for less than a full year.

Small Claims—Method of Disposition by County Fiscal Year 2006–07

| | | <u> </u> | Dismissal for Delay | 21 24 21 | |
|------------------------------|----------------|--------------------|---------------------|--------------------|----------------|
| COUNTY | Filings | Dispositions Total | in Prosecution | Other Before Trial | After Trial |
| STATEWIDE | (A) 224,252 | (B) 218,116 | (C) 18,830 | (D) 74,231 | (E) 125,055 |
| ALAMEDA | 7,813 | 6,208 | 0 | 3,026 | 3,182 |
| ALPINE | 11 | 6 | 0 | 3,020 | 3,102 |
| AMADOR | 154 | U | U | 2 | |
| BUTTE | 1,044 | 1,013 | 0 | 354 | 659 |
| CALAVERAS | 191 | 1,013 | 0 | 53 | 91 |
| COLUSA | 43 | 36 | 0 | 1 | 35 |
| CONTRA COSTA | 5,269 | 5,883 | 503 | 1,704 | 3,676 |
| DEL NORTE | 150 | 340 | 40 | 25 | 275 |
| EL DORADO | 890 | 1,739 | 0 | 1,238 | 501 |
| FRESNO | 4,096 | 2,213 | 0 | 665 | 1,548 |
| GLENN | | 71 | 0 | 15 | |
| HUMBOLDT | 74 841 | 856 | 0 | 312 | 56 544 |
| IMPERIAL | 791 | | 243 | 321 | |
| INYO | 107 | 1,115 | | 5 | 551 |
| KERN | 3,567 | | 553 | | 76 |
| KINGS | 3,567 | 3,084 | 145 | 286 141 | 2,245 |
| | | | 145 | | 0 |
| LAKE LASSEN | 298 | 289 | | 95 | 180 |
| | 164 | 173 | 0 | 60 | 113 |
| LOS ANGELES MADERA | 76,908 | 77,367 503 | 1,251 | 30,133 155 | 45,983 |
| | 554 | | 20 | | 328 |
| MARIN | 1,210 | 931 | 23 | 465 | 443 |
| MARIPOSA | - 204 | - | - | - 44 | 404 |
| MENDOCINO | 284 | 253 | 28 | 41 | 184 |
| MERCED | 1,485 | 1,357 | 430 | 271 | 656 |
| MODOC | 51 | 38 | 5 | 8 | 25 |
| MONO | 60 | 51 | 24 | 0 | 27 |
| MONTEREY | 1,191 | 1,121 | 213 | 194 | 714 |
| NAPA NEVADA | 478 | 436 | 14 | 129 | 293 |
| | 495 | 419 | 6 | 113 | 300 |
| ORANGE | 21,918 | 19,931 | 4,540 | 4,434 | 10,957 |
| PLACER | 1,832 | 1,744 | 111 | 596 | 1,037 |
| PLUMAS | 88 | 66 | 0 470 | 46 | 20 |
| RIVERSIDE | 12,952 | 13,416 | 2,472 | 4,323 | 6,621 |
| SACRAMENTO | 8,870 | 9,063 | 2,206 | 1,813 | 5,044 |
| SAN BENITO SAN BERNARDINO | 307 | 267 | 0 | 98 | 169 |
| - | 13,465 | 12,218 | 1,744 | 7,196 | 3,278 |
| SAN DIEGO | 19,425 | 19,274 | 2,992 | 5,445 | 10,837 |
| SAN FRANCISCO | 4,053 | 3,979 | 0 | 588 | 3,391 |
| SAN JOAQUIN | 3,829 | 2,798 | 5 | 451 | 2,342 |
| SAN LUIS OBISPO | 1,258 | 1,026 | 0 | 440 | 586 |
| SAN MATEO | 2,955 | 2,433 | 0 | 791 | 1,642 |
| SANTA BARBARA | 1,799 | 1,812 | 2 | 519 | 1,291 |
| SANTA CLARA | 6,391 | 7,792 | 193 | 2,784 | 4,815 |
| SANTA CRUZ | 1,211 | 1,237 | 0 | 590 | 647 |
| SHASTA | 1,037 | 1,222 | 251 | 255 | 716 |
| SIERRA | - | - | _ | _ | _ |
| SISKIYOU | 151 | 135 | 3 | 43 | 89 |
| SOLANO | 1,763 | 2,819 | 0 | 1,685 | 1,134 |

Small Claims—Method of Disposition by County Fiscal Year 2006–07

| COUNTY | Filings | Dispositions Total | Dismissal for Delay in Prosecution | Other Before Trial | After Trial |
|------------|---------|--------------------|------------------------------------|--------------------|-------------|
| COONTT | (A) | (B) | (C) | (D) | (E) |
| STATEWIDE | 224,252 | 218,116 | 18,830 | 74,231 | 125,055 |
| SONOMA | 1,800 | 1,924 | 426 | 446 | 1,052 |
| STANISLAUS | 2,246 | 1,722 | 0 | 213 | 1,509 |
| SUTTER | 371 | 391 | 0 | 12 | 379 |
| TEHAMA | 345 | 266 | 0 | 42 | 224 |
| TRINITY | _ | _ | _ | _ | _ |
| TULARE | 1,516 | 1,390 | 203 | 159 | 1,028 |
| TUOLUMNE | 669 | 622 | 24 | 241 | 357 |
| VENTURA | 4,488 | 3,789 | 146 | 1,073 | 2,570 |
| YOLO | 653 | 481 | 0 | 117 | 364 |
| YUBA | 285 | 286 | 0 | 19 | 267 |

Column Key:

(D) Includes before- and after-hearing dismissals, transfers, and judgments.

Notes:

| | | al Unlimited | - | | imited Civi | | Unlawful I | | Small (| |
|------------------|---------------------|--------------|---------------|---------------------|-------------|------|-------------|------|-------------|--------|
| | Disposed of in Less | | | Disposed of in Less | | | Disposed of | | Disposed of | |
| | Than _ Months | | Than _ Months | | Than _ | | Than _ | | | |
| COUNTY | 12 | 18 | 24 | 12 | 18 | 24 | 30 | 45 | 70 | |
| | (A) | (B) | (C) | (D) | (E) | (F) | (G) | (H) | (1) | (J) |
| STATEWIDE | 68% | 85% | 92% | 93% | 97% | 98% | 58% | 76% | 64% | 78% |
| ALAMEDA | 74% | 82% | 88% | 76% | 81% | 83% | 44% | 57% | 62% | 75% |
| ALPINE | | _ | _ | _ | _ | _ | 3% | 3% | _ | _ |
| AMADOR | | _ | _ | _ | _ | _ | _ | _ | _ | _ |
| BUTTE | 63% | 83% | 90% | 95% | 98% | 99% | 57% | 74% | 66% | 76% |
| CALAVERAS | 68% | 80% | 86% | 90% | 94% | 95% | 41% | 60% | 66% | 80% |
| COLUSA | 79% | 88% | 91% | 98% | 100% | 100% | 50% | 62% | 82% | 91% |
| CONTRA COSTA | 76% | 89% | 95% | 95% | 98% | 99% | 49% | 68% | 61% | 76% |
| DEL NORTE | _ | _ | _ | _ | _ | _ | _ | _ | _ | _ |
| EL DORADO | 65% | 79% | 88% | 89% | 93% | 94% | 52% | 62% | 18% | 27% |
| FRESNO | _ | _ | _ | _ | _ | _ | _ | _ | _ | _ |
| GLENN | 61% | 79% | 94% | 92% | 97% | 99% | 31% | 43% | 78% | 85% |
| HUMBOLDT | 88% | 95% | 96% | 97% | 99% | 100% | 62% | 84% | 75% | 83% |
| IMPERIAL | _ | _ | _ | _ | _ | _ | _ | _ | _ | _ |
| INYO | 82% | 93% | 96% | 93% | 98% | 98% | 50% | 68% | 73% | 78% |
| KERN | 87% | 95% | 98% | _ | _ | _ | _ | _ | _ | _ |
| KINGS | 72% | 88% | 93% | 94% | 98% | 98% | 25% | 56% | 34% | 57% |
| LAKE | 73% | 85% | 89% | 88% | 95% | 98% | 45% | 60% | 77% | 87% |
| LASSEN | 94% | 95% | 96% | 96% | 98% | 99% | 47% | 67% | 72% | 82% |
| LOS ANGELES | 65% | 86% | 94% | 93% | 97% | 99% | 56% | 75% | 74% | 85% |
| MADERA | 85% | 92% | 96% | 95% | 98% | 99% | 67% | 84% | 79% | 89% |
| MARIN | 59% | 79% | 89% | 93% | 97% | 98% | 48% | 64% | 66% | 80% |
| MARIPOSA | | | | _ | | _ | - | | | _ |
| MENDOCINO | 53% | 71% | 80% | _ | _ | _ | _ | _ | _ | _ |
| MERCED | 52% | 72% | 83% | 94% | 99% | 100% | 65% | 87% | 43% | 62% |
| MODOC | 87% | 90% | 91% | 91% | 91% | 94% | 53% | 84% | 61% | 63% |
| MONO | 58% | 69% | 85% | 98% | 100% | 100% | 60% | 80% | 33% | 58% |
| MONTEREY | 76% | 88% | 93% | 90% | 96% | 98% | 67% | 84% | 69% | 84% |
| NAPA | 78% | 88% | 92% | 97% | 99% | 100% | 78% | 89% | 49% | 82% |
| NEVADA | 76% | 90% | 95% | 98% | 99% | 100% | 69% | 76% | 49% | 73% |
| ORANGE | 60% | 83% | 91% | 94% | 98% | 99% | 59% | 78% | 72% | 82% |
| PLACER | | _ | - | | _ | _ | - | | | - 0270 |
| PLUMAS | 69% | 87% | 91% | 99% | 99% | 99% | 63% | 90% | 91% | 95% |
| RIVERSIDE | 56% | 74% | 84% | 92% | 97% | 99% | 66% | 80% | 54% | 72% |
| SACRAMENTO | 43% | 65% | 80% | 96% | 99% | 99% | - | | 55% | 61% |
| SAN BENITO | 78% | 92% | 94% | 87% | 93% | 96% | 56% | 74% | 72% | 78% |
| SAN BERNARDINO | 60% | 80% | 90% | 96% | 99% | 100% | 72% | 88% | 39% | 66% |
| SAN DIEGO | 79% | 93% | 97% | 97% | 99% | 100% | 68% | 86% | 73% | 86% |
| SAN FRANCISCO | 77% | 87% | 92% | 90% | 94% | 95% | 51% | 68% | 15% | 50% |
| SAN JOAQUIN | 57% | 62% | 65% | 81% | 88% | 90% | 54% | 76% | 43% | 65% |
| SAN LUIS OBISPO | 66% | 83% | 91% | 95% | 98% | 99% | 60% | 76% | 58% | 70% |
| SAN MATEO | 72% | 88% | 93% | 88% | 94% | 96% | 69% | 84% | 71% | |
| SANTA BARBARA | 82% | 91% | 94% | 97% | 99% | 100% | 47% | 61% | 71% | 85% |
| SANTA CLARA | 74% | 84% | 91% | 93% | 98% | 98% | 46% | 62% | 43% | 54% |
| SANTA CRUZ | 74% | 86% | 91% | 97% | 99% | 99% | 63% | 81% | 61% | 74% |
| | | | | | | | | | | |
| SHASTA SIERRA | 74% | 87% | 91% | 96% | 98% | 99% | 62% | 83% | 55% | 66% |
| SISKIYOU | 740/ | 920/ | 000/ | OF9/ | | 070/ | 250/ | E40/ | 770/ | 920/ |
| | 74% | 83% | 90% | 95% | 96% | 97% | 35% | 51% | 77% | |
| SOLANO | | | | 88% | 92% | 94% | 44% | 58% | 39% | 45% |

Civil Case Processing Time by County Fiscal Year 2006–07

| | General Unlimited Civil | | | l | _imited Civi | I | Unlawful | Detainers | Small C | Claims |
|------------|-------------------------|-----|-----|---------------------|--------------|------|---------------------|-----------|---------------------|--------|
| | Disposed of in Less | | | Disposed of in Less | | | Disposed of in Less | | Disposed of in Less | |
| | Than _ Months | | Th | Than _ Months | | | Than _ Days | | Days | |
| COUNTY | 12 | 18 | 24 | 12 | 18 | 24 | 30 | 45 | 70 | 90 |
| | (A) | (B) | (C) | (D) | (E) | (F) | (G) | (H) | (1) | (J) |
| STATEWIDE | 68% | 85% | 92% | 93% | 97% | 98% | 58% | 76% | 64% | 78% |
| SONOMA | 82% | 90% | 94% | 96% | 99% | 99% | 66% | 77% | 73% | 84% |
| STANISLAUS | 73% | 85% | 92% | 92% | 95% | 96% | 15% | 43% | 70% | 81% |
| SUTTER | 80% | 91% | 96% | 89% | 97% | 99% | 61% | 83% | 69% | 74% |
| TEHAMA | 74% | 86% | 95% | 88% | 94% | 98% | 56% | 78% | 82% | 91% |
| TRINITY | _ | _ | _ | _ | _ | _ | _ | _ | _ | _ |
| TULARE | 72% | 89% | 93% | 83% | 89% | 91% | 60% | 77% | 69% | 77% |
| TUOLUMNE | 77% | 92% | 95% | 98% | 100% | 100% | 46% | 69% | 52% | 67% |
| VENTURA | 76% | 91% | 96% | 98% | 99% | 100% | 65% | 78% | 76% | 85% |
| YOLO | 74% | 79% | 84% | 86% | 90% | 91% | 57% | 71% | 74% | 84% |
| YUBA | 78% | 88% | 93% | 97% | 99% | 100% | 64% | 85% | 76% | 82% |

Note:

The court did not submit a report in this category.

Total Criminal Filings by County and Case Type Fiscal Year 2006–07

| | | | Nontraff | fic | Traffic | ; | |
|-----------------|-----------|--------------|------------------|-----------------|------------------|-----------------|---------------------------|
| COUNTY | Total (A) | Felonies (B) | Misdemeanors (C) | Infractions (D) | Misdemeanors (E) | Infractions (F) | Parking Appeals (G) |
| STATEWIDE | 7,817,052 | 288,932 | 640,282 | 347,951 | 812,630 | 5,727,229 | 28 |
| ALAMEDA | 349,524 | 8,269 | 18,225 | 12,000 | 39,145 | 271,885 | |
| ALPINE | 948 | 15 | 82 | 42 | 62 | 747 | |
| AMADOR | 9,678 | 396 | 506 | 107 | 879 | 7,790 | |
| BUTTE | 31,834 | 1,951 | 3,165 | 2,107 | 2,644 | 21,967 | |
| CALAVERAS | 10,514 | 255 | 604 | 350 | 790 | 8,515 | |
| COLUSA | (i) 9,600 | 238 | 494 | 9 | 491 | 8,368 | |
| CONTRA COSTA | 142,543 | 4,368 | 7,902 | 6,660 | 10,226 | 113,387 | |
| DEL NORTE | 9,836 | 503 | 579 | 127 | 901 | 7,726 | |
| EL DORADO | 24,233 | 1,306 | 2,468 | 9,790 | 3,302 | 7,367 | |
| FRESNO | 215,969 | 11,897 | 22,174 | 0 | 50,088 | 131,810 | |
| GLENN | 12,893 | 293 | 560 | 142 | 1,102 | 10,796 | |
| HUMBOLDT | 26,952 | 1,135 | 2,496 | 512 | 1,771 | 21,038 | |
| IMPERIAL | 69,458 | 1,133 | 2,901 | 486 | 2,090 | 61,994 | |
| INYO | 13.694 | 218 | 582 | 78 | 671 | 12,145 | |
| KERN | 189,533 | 8,322 | 21,107 | 2,353 | 15,734 | 142,017 | |
| KINGS | 29,174 | 1,931 | 2,421 | 135 | 2,429 | 22.258 | |
| LAKE | 11,347 | 749 | 1,421 | 226 | 808 | 8,143 | |
| LASSEN | 10,942 | 537 | 335 | 104 | 762 | 9,204 | |
| LOS ANGELES | , | | | 76,999 | | 1,746,862 | |
| | 2,419,825 | 69,071 | 228,512 | | 298,381 | | |
| MADERA | 29,513 | 2,198 | 1,891 | 519 | 3,284 | 21,621 | |
| MARIN | 49,508 | 1,121 | 2,193 | 1,306 | 5,577 | 39,311 | |
| MARIPOSA | | - 4.070 | | - | | - | |
| MENDOCINO | 23,754 | 1,278 | 2,498 | 675 | 3,099 | 16,204 | |
| MERCED | 64,071 | 3,542 | 4,760 | 4 | 7,112 | 48,653 | |
| MODOC | 2,126 | 141 | 229 | 16 | 179 | 1,561 | |
| MONO | 6,358 | 161 | 416 | 284 | 602 | 4,895 | |
| MONTEREY | 83,200 | 3,568 | 6,695 | 1,760 | 6,398 | 64,779 | |
| NAPA | 24,875 | 1,225 | 1,547 | 490 | 2,917 | 18,696 | |
| NEVADA | 24,909 | 673 | 1,851 | 504 | 2,475 | 19,406 | |
| ORANGE | 571,492 | 16,138 | 46,410 | 12,192 | 30,395 | 466,357 | |
| PLACER | 78,329 | 4,191 | 5,889 | 886 | 6,308 | 61,055 | |
| PLUMAS | 6,105 | 225 | 440 | 369 | 346 | 4,725 | |
| RIVERSIDE | 401,012 | 18,437 | 21,667 | 12,210 | 50,510 | 298,188 | |
| SACRAMENTO | 268,375 | 12,365 | 20,057 | 24,034 | 40,612 | 171,307 | |
| SAN BENITO | 9,383 | 490 | 729 | 203 | 755 | 7,206 | |
| SAN BERNARDINO | 420,750 | 19,936 | 45,881 | 57,937 | 60,175 | 236,821 | |
| SAN DIEGO | 546,117 | 18,182 | 32,983 | 34,366 | 35,145 | 425,441 | |
| SAN FRANCISCO | 170,420 | 6,312 | 4,443 | 41,846 | 3,626 | 114,193 | |
| SAN JOAQUIN | 137,924 | 7,136 | 13,323 | 7,164 | 21,989 | 88,312 | |
| SAN LUIS OBISPO | 55,548 | 1,773 | 7,560 | 1,464 | 6,076 | 38,675 | |
| SAN MATEO | 134,354 | 3,389 | 7,401 | 1,563 | 5,265 | 116,736 | |
| SANTA BARBARA | 89,676 | 3,160 | 10,274 | 8,730 | 7,350 | 60,162 | |
| SANTA CLARA | 274,085 | 10,811 | 24,214 | 9,599 | 16,342 | 213,092 | 27 |
| SANTA CRUZ | 42,419 | 1,942 | 3,936 | 4,952 | 4,595 | 26,994 | |
| SHASTA | 46,566 | 2,780 | 4,638 | 1,969 | 4,462 | 32,717 | |
| SIERRA | _ | | _ | | _ | _ | |
| SISKIYOU | 23,393 | 588 | 936 | 150 | 922 | 20,797 | |
| SOLANO | 94,567 | 5,011 | 7,830 | 1,603 | 12,548 | 67,575 | |

| | | | Nontra | ffic | Traff | ic | |
|------------|-----------|----------|--------------|-------------|--------------|-------------|---------|
| | | | | | | | Parking |
| COUNTY | Total | Felonies | Misdemeanors | Infractions | Misdemeanors | Infractions | Appeals |
| | (A) | (B) | (C) | (D) | (E) | (F) | (G) |
| STATEWIDE | 7,817,052 | 288,932 | 640,282 | 347,951 | 812,630 | 5,727,229 | 28 |
| SONOMA | 101,545 | 3,257 | 9,991 | 3,475 | 9,952 | 74,870 | |
| STANISLAUS | 97,435 | 8,479 | 7,281 | 823 | 4,216 | 76,636 | |
| SUTTER | 22,635 | 1,459 | 1,450 | 431 | 2,308 | 16,987 | |
| TEHAMA | 18,122 | 825 | 1,545 | 419 | 2,109 | 13,224 | |
| TRINITY | _ | _ | _ | _ | _ | _ | |
| TULARE | 79,188 | 5,692 | 7,552 | 1,060 | 6,442 | 58,442 | |
| TUOLUMNE | 9,679 | 562 | 972 | 298 | 1,282 | 6,565 | |
| VENTURA | 165,013 | 4,687 | 9,237 | 2,098 | 9,941 | 139,049 | 1 |
| YOLO | 31,249 | 2,825 | 3,165 | 49 | 3,891 | 21,319 | |
| YUBA | 24,860 | 932 | 1,864 | 276 | 1,149 | 20,639 | |

Column Key:

(B) Since 2001, a felony is counted as one filing and one disposition for each defendant throughout all stages of criminal proceedings. This change eliminated double-counting of defendants who were held to answer, certified on guilty pleas, or waived preliminary hearings, and it reduced the numbers of filings and dispositions reported.

Notes:

Incomplete data; reports were submitted for less than a full year.

Total Criminal Dispositions by County and Case Type Fiscal Year 2006–07

| | | | Nontraff | ic | Traffic | | |
|-----------------|------------|----------|--------------|-------------|--------------|-------------|--------------------|
| COUNTY | Total | Felonies | Misdemeanors | Infractions | Misdemeanors | Infractions | Parking Appeals |
| | (A) | (B) | (C) | (D) | (E) | (F) | (G) |
| STATEWIDE | 6,446,615 | 214,833 | 531,937 | 343,187 | 556,811 | 4,799,820 | 27 |
| ALAMEDA | 314,603 | 8,259 | 18,228 | 11,914 | 18,265 | 257,937 | |
| ALPINE | 957 | 11 | 80 | 37 | 54 | 775 | |
| AMADOR | _ | | _ | | _ | _ | |
| BUTTE | 30,825 | 1,965 | 3,177 | 1,983 | 2,566 | 21,134 | |
| CALAVERAS | 11,060 | 176 | 629 | 301 | 731 | 9,223 | |
| COLUSA | (i) 10,563 | 115 | 540 | 18 | 939 | 8,951 | |
| CONTRA COSTA | 134,642 | 4,414 | 6,859 | 5,336 | 27,523 | 90,510 | |
| DEL NORTE | 12,903 | 467 | 2,256 | 112 | 3,516 | 6,552 | |
| EL DORADO | 25,591 | 967 | 2,502 | 11,082 | 3,262 | 7,778 | |
| FRESNO | (i) 216 | 138 | 48 | | 30 | | |
| GLENN | 12,959 | 190 | 562 | 156 | 885 | 11,166 | |
| HUMBOLDT | 19,774 | 353 | 2,356 | 441 | 1,626 | 14,998 | |
| IMPERIAL | 75,229 | 2,061 | 3,042 | 298 | 2,132 | 67,696 | |
| INYO | 17,976 | 177 | 516 | 61 | 951 | 16,271 | |
| KERN | 175,901 | 7,865 | 19,093 | 2,431 | 15,831 | 130,681 | |
| KINGS | 29,087 | 1,472 | 2,023 | 431 | 2,374 | 22,787 | |
| LAKE | 12,069 | 760 | 1,673 | 259 | 1,195 | 8,182 | |
| LASSEN | 10,744 | 403 | 323 | 128 | 646 | 9,244 | |
| LOS ANGELES | 2,230,523 | 46,064 | 214,863 | 54,886 | 185,523 | 1,729,187 | |
| MADERA | 22,953 | 2,088 | 1,644 | 675 | 2,617 | 15,929 | |
| MARIN | 48,923 | 1,120 | 1,906 | 1,097 | 6,472 | 38,328 | |
| MARIPOSA | | | _ | | _ | _ | |
| MENDOCINO | 21,722 | 608 | 2,115 | 616 | 3,568 | 14,815 | |
| MERCED | 55,267 | 3,547 | 3,499 | 93 | 4,996 | 43,132 | |
| MODOC | 2,126 | 116 | 208 | 16 | 240 | 1,546 | |
| MONO | 6,228 | 182 | 424 | 253 | 722 | 4,647 | |
| MONTEREY | 78,035 | 3,491 | 6,082 | 1,569 | 5,760 | 61,133 | |
| NAPA | 25,110 | 1,083 | 1,490 | 237 | 2,744 | 19,556 | |
| NEVADA | 19,323 | 437 | 1,937 | 251 | 3,658 | 13,040 | |
| ORANGE | | | | | | | |
| PLACER | 66,449 | 905 | 4,856 | 327 | 5,257 | 55,104 | |
| PLUMAS | 5,986 | 177 | 430 | 325 | 368 | 4,686 | |
| RIVERSIDE | 332,699 | 15,773 | 23,038 | 37,815 | 34,209 | 221,864 | |
| SACRAMENTO | 219,987 | 11,469 | 16,180 | 6,548 | 28,402 | 157,388 | |
| SAN BENITO | 9,543 | 472 | 638 | 201 | 635 | 7,597 | |
| SAN BERNARDINO | 407,868 | 20,038 | 41,215 | 82,919 | 38,650 | 225,046 | |
| SAN DIEGO | 536,858 | 16,983 | 29,887 | 49,800 | 33,932 | 406,256 | |
| SAN FRANCISCO | 113,134 | 6,342 | 2,338 | 24,878 | 1,728 | 77,848 | |
| SAN JOAQUIN | 131,951 | 5,510 | 13,488 | 5,985 | 24,718 | 82,250 | |
| SAN LUIS OBISPO | 73,183 | 1,904 | 7,615 | 1,357 | 6,976 | 55,331 | |
| SAN MATEO | 130,248 | 3,131 | 7,814 | 2,351 | 5,784 | 111,168 | |
| SANTA BARBARA | 89,861 | 2,722 | 8,341 | 9,499 | 7,663 | 61,636 | |
| SANTA CLARA | 228,422 | 10,721 | 23,956 | 7,963 | 16,809 | 168,946 | 27 |
| SANTA CRUZ | 47,286 | 885 | 4,093 | 8,605 | 3,512 | 30,191 | 21 |
| SHASTA | 43,622 | 2,588 | 4,059 | 1,822 | 3,512 | 32,006 | |
| SIERRA | 43,022 | 2,000 | 4,059 | 1,022 | 3,147 | 32,000 | |
| | 22 072 | 262 | 711 | 107 | 0/11 | 20,819 | |
| SISKIYOU | 22,873 | 362 | 744 | 107 | 841 | | |
| SOLANO | 97,715 | 3,355 | 6,925 | 653 | 9,392 | 77,390 | |

| | | | Nontra | ffic | Traff | ic | |
|------------|-----------|----------|--------------|-------------|--------------|-------------|---------|
| | | | | | | | Parking |
| COUNTY | Total | Felonies | Misdemeanors | Infractions | Misdemeanors | Infractions | Appeals |
| | (A) | (B) | (C) | (D) | (E) | (F) | (G) |
| STATEWIDE | 6,446,615 | 214,833 | 531,937 | 343,187 | 556,811 | 4,799,820 | 27 |
| SONOMA | 97,684 | 3,529 | 9,649 | 3,113 | 9,368 | 72,025 | |
| STANISLAUS | 74,512 | 7,885 | 5,204 | 448 | 3,436 | 57,539 | |
| SUTTER | 20,147 | 1,306 | 1,255 | 170 | 1,893 | 15,523 | |
| TEHAMA | 18,206 | 703 | 1,372 | 490 | 1,763 | 13,878 | |
| TRINITY | _ | _ | _ | _ | _ | _ | |
| TULARE | 67,669 | 1,455 | 6,919 | 760 | 5,845 | 52,690 | |
| TUOLUMNE | 9,604 | 609 | 957 | 265 | 1,377 | 6,396 | |
| VENTURA | 148,321 | 4,209 | 8,772 | 1,751 | 8,306 | 125,283 | 0 |
| YOLO | 23,351 | 2,360 | 2,284 | 24 | 2,874 | 15,809 | |
| YUBA | 24,127 | 911 | 1,833 | 330 | 1,100 | 19,953 | |

Column Key:

(B)

Since 2001, a felony is counted as one filing and one disposition for each defendant throughout all stages of criminal proceedings. This change eliminated double-counting of defendants who were held to answer, certified on guilty pleas, or waived preliminary hearings, and it reduced the numbers of filings and dispositions reported.

Notes:

(i) Incomplete data; reports were submitted for less than a full year.

Felonies—Filings and Stage of Case at Disposition by County Fiscal Year 2006–07

| | | | | Before Trial | | After | Trial |
|-----------------|---------|------------------------------|---|---|--|------------------------|-----------------------|
| COUNTY | Filings | Dispositions Total (B) | Pleas of Guilty Before Trial (C) | Other Before Preliminary Hearing (D) | Other After Preliminary Hearing (E) | By Court <i>(F)</i> | By Jury <i>(G)</i> |
| STATEWIDE | 288,932 | 214,833 | 162,748 | 29,753 | 15,796 | 628 | 5,908 |
| ALAMEDA | 8,269 | 8,259 | 6,344 | 1,297 | 505 | 2 | 111 |
| ALPINE | 15 | 11 | 5 | 2 | 1 | 3 | 0 |
| AMADOR | 396 | _ | _ | _ | | _ | _ |
| BUTTE | 1,951 | 1,965 | 1,590 | 224 | 121 | 2 | 28 |
| CALAVERAS | 255 | 176 | 137 | 25 | 7 | 5 | 2 |
| COLUSA | (i) 238 | 115 | 72 | 36 | 5 | 0 | 2 |
| CONTRA COSTA | 4,368 | 4,414 | 3,443 | 727 | 124 | 7 | 113 |
| DEL NORTE | 503 | 467 | 238 | 179 | 13 | 32 | 5 |
| EL DORADO | 1,306 | 967 | 443 | 308 | 142 | 43 | 31 |
| FRESNO | 11,897 | 138 | 9 | 0 | 1 | 1 | 127 |
| GLENN | 293 | 190 | 140 | 15 | 31 | 2 | 2 |
| HUMBOLDT | 1,135 | 353 | 190 | 88 | 36 | 0 | 39 |
| IMPERIAL | 1,987 | 2,061 | 1,303 | 0 | 751 | 3 | 4 |
| INYO | 218 | 177 | 144 | 18 | 12 | 1 | 2 |
| KERN | 8,322 | 7,865 | 6,090 | 1,100 | 513 | 1 | 161 |
| KINGS | 1,931 | 1,472 | 1,150 | 209 | 75 | 0 | 38 |
| LAKE | 749 | 760 | 553 | 143 | 24 | 5 | 35 |
| LASSEN | 537 | 403 | 275 | 83 | 36 | 1 | 8 |
| LOS ANGELES | 69,071 | 46,064 | 33,646 | 7,412 | 2,823 | 85 | 2,098 |
| MADERA | 2,198 | 2,088 | 1,332 | 578 | 151 | 1 | 26 |
| MARIN | 1,121 | 1,120 | 890 | 136 | 52 | 10 | 32 |
| MARIPOSA | ,.2. | - 1,120 | _ | | - | _ | |
| MENDOCINO | 1,278 | 608 | 191 | 311 | 72 | 6 | 28 |
| MERCED | 3,542 | 3,547 | 2,964 | 533 | 42 | 1 | 7 |
| MODOC | 141 | 116 | 79 | 22 | 11 | 1 | 3 |
| MONO | 161 | 182 | 160 | 19 | 3 | 0 | 0 |
| MONTEREY | 3,568 | 3,491 | 2,853 | 488 | 103 | 14 | 33 |
| NAPA | 1,225 | 1,083 | 859 | 162 | 33 | 9 | 20 |
| NEVADA | 673 | 437 | 271 | 123 | 34 | 0 | 9 |
| ORANGE | 16,138 | | | 0 | | _ | |
| PLACER | 4,191 | 905 | 255 | 562 | 49 | 9 | 30 |
| PLUMAS | 225 | 177 | 126 | 44 | 2 | 1 | 4 |
| RIVERSIDE | 18,437 | 15,773 | 13,533 | 568 | 1,078 | 11 | 583 |
| SACRAMENTO | 12,365 | 11,469 | 8,936 | 1,510 | 423 | 0 | 600 |
| SAN BENITO | 490 | 472 | 349 | 114 | 7 | 0 | 2 |
| SAN BERNARDINO | 19,936 | 20,038 | 14,643 | 2,268 | 2,868 | 108 | 151 |
| SAN DIEGO | 18,182 | 16,983 | 14,877 | 902 | 774 | 50 | 380 |
| SAN FRANCISCO | 6,312 | 6,342 | 4,196 | 937 | 879 | 76 | 254 |
| SAN JOAQUIN | 7,136 | 5,510 | 3,674 | 1,570 | 189 | 0 | 77 |
| SAN LUIS OBISPO | 1,773 | 1,904 | 1,558 | 251 | 81 | 0 | 14 |
| SAN MATEO | 3,389 | 3,131 | 2,331 | 513 | 215 | 20 | 52 |
| SANTA BARBARA | 3,160 | 2,722 | 2,063 | 312 | 309 | 9 | 29 |
| SANTA CLARA | 10,811 | 10,721 | 8,963 | 1,312 | 283 | 27 | 136 |
| SANTA CLARA | 1,942 | 885 | 438 | 374 | 62 | 1 | 10 |
| SHASTA | 2,780 | 2,588 | 1,955 | 380 | 159 | 15 | 79 |
| SIERRA | 2,100 | 2,300 | 1,905 | 300 | 109 | 19 | |
| SISKIYOU | 588 | 362 | 260 | 75 | 21 | 0 | 6 |
| SOLANO | 5,011 | 3,355 | 1,587 | 1,130 | 525 | 17 | 96 |

Felonies—Filings and Stage of Case at Disposition by County Fiscal Year 2006–07

| | | | | Before Trial | | After | Trial |
|------------|---------|--------------|--------------|--------------|-------------|----------|---------|
| | | | Pleas of | Other Before | Other After | | |
| | | Dispositions | Guilty | Preliminary | Preliminary | | |
| COUNTY | Filings | Total | Before Trial | Hearing | Hearing | By Court | By Jury |
| | (A) | (B) | (C) | (D) | (E) | (F) | (G) |
| STATEWIDE | 288,932 | 214,833 | 162,748 | 29,753 | 15,796 | 628 | 5,908 |
| SONOMA | 3,257 | 3,529 | 2,440 | 611 | 427 | 13 | 38 |
| STANISLAUS | 8,479 | 7,885 | 6,273 | 795 | 684 | 0 | 133 |
| SUTTER | 1,459 | 1,306 | 1,084 | 87 | 119 | 4 | 12 |
| TEHAMA | 825 | 703 | 525 | 98 | 65 | 1 | 14 |
| TRINITY | _ | - | _ | _ | _ | - | _ |
| TULARE | 5,692 | 1,455 | 880 | 441 | 64 | 6 | 64 |
| TUOLUMNE | 562 | 609 | 448 | 81 | 61 | 1 | 18 |
| VENTURA | 4,687 | 4,209 | 3,446 | 192 | 483 | 7 | 81 |
| YOLO | 2,825 | 2,360 | 1,871 | 311 | 108 | 1 | 69 |
| YUBA | 932 | 911 | 666 | 77 | 140 | 16 | 12 |

Column Key:

(B) Since 2001, a felony is counted as one filing and one disposition for each defendant throughout all stages

of criminal proceedings. This change eliminated double-counting of defendants who were held to answer, certified on guilty pleas, or waived preliminary hearings, and it reduced the numbers of filings and dispositions reported.

This column also includes miscellaneous felony petitions disposed before trial in columns D and E.

(C) Pleas of guilty before the start of trial. Includes felonies reduced to misdemeanors that subsequently went to trial.

(D)-(E) Includes dismissals and transfers.

(F) Includes trials for defendants whose felony charges were reduced to misdemeanors before the start of trial.

Notes:

(i) Incomplete data; reports were submitted for less than a full year.

Felonies—Filings and Dispositions by Outcome and County Fiscal Year 2006–07

| COUNTY | Eilingo | Dispositions Total | Felony Convictions | Misdemeanor Convictions | Acquittals and Dismissals | Transfers |
|-----------------|----------------|-----------------------|-----------------------|----------------------------|---------------------------|-----------|
| JOONTT | Filings (A) | (B) | (C) | (D) | (E) | (F) |
| STATEWIDE | 288,932 | 212,773 | 140,120 | 28,105 | 43,405 | 1,143 |
| ALAMEDA | 8,269 | 8,259 | 4,884 | 1,560 | 1,649 | 166 |
| ALPINE | 15 | 9 | 8 | 0 | 1 | 0 |
| AMADOR | 396 | _ | | | _ | _ |
| BUTTE | 1,951 | 1,965 | 1,199 | 415 | 347 | 4 |
| CALAVERAS | 255 | 176 | 103 | 37 | 36 | 0 |
| COLUSA | (i) 238 | 115 | 50 | 24 | 41 | 0 |
| CONTRA COSTA | 4,368 | 4,175 | 2,924 | 626 | 606 | 19 |
| DEL NORTE | 503 | 467 | 175 | 88 | 197 | 7 |
| EL DORADO | 1,306 | 967 | 339 | 162 | 444 | 22 |
| FRESNO | 11,897 | 138 | 104 | 9 | 25 | 0 |
| GLENN | 293 | 190 | 134 | 9 | 39 | 8 |
| HUMBOLDT | 1,135 | 353 | 132 | 85 | 136 | 0 |
| MPERIAL | 1,987 | 2,061 | 948 | 360 | 753 | 0 |
| NYO | 218 | 177 | 146 | 0 | 31 | 0 |
| KERN | 8,322 | 7,831 | 4,844 | 1,375 | 1,575 | 37 |
| KINGS | 1,931 | 1,472 | 902 | 283 | 284 | 3 |
| AKE | 749 | 760 | 404 | 180 | 170 | 6 |
| ASSEN | 537 | 403 | 180 | 103 | 120 | 0 |
| LOS ANGELES | 69,071 | 46,064 | 32,370 | 3,046 | 10,631 | 17 |
| MADERA | 2,198 | 2,065 | 947 | 407 | 698 | 13 |
| MARIN | 1,121 | 1,120 | 652 | 269 | 199 | 0 |
| MARIPOSA | 1,121 | 1,120 | 032 | 209 | 199 | U |
| MENDOCINO | 1,278 | 608 | 161 | 56 | 387 | 4 |
| MERCED | 3,542 | 3,547 | 2,304 | 665 | 556 | 22 |
| MODOC | | | 74 | 7 | | |
| MONO | 141 161 | 116 182 | 131 | 29 | 35 22 | 0 |
| MONTEREY | | | | | | 0 |
| - | 3,568 | 3,491 | 2,112 | 778 | 594 | 7 |
| NAPA | 1,225 | 1,080 | 737 | 142 | 201 | 0 |
| NEVADA | 673 | 437 | 244 | 33 | 151 | 9 |
| DRANGE DIA OFF | 16,138 | | | | | |
| PLACER | 4,191 | 905 | 213 | 67 | 625 | 0 |
| PLUMAS | 225 | 177 | 81 | 50 | 46 | 0 |
| RIVERSIDE | 18,437 | 15,773 | 11,500 | 2,571 | 1,693 | 9 |
| SACRAMENTO | 12,365 | 11,469 | 6,964 | 2,508 | 1,997 | 0 |
| SAN BENITO | 490 | 468 | 201 | 150 | 117 | 0 |
| SAN BERNARDINO | 19,936 | 20,038 | 12,792 | 2,071 | 4,792 | 383 |
| SAN DIEGO | 18,182 | 16,983 | 13,431 | 1,844 | 1,685 | 23 |
| SAN FRANCISCO | 6,312 | 6,342 | 2,942 | 1,555 | 1,834 | 11 |
| SAN JOAQUIN | 7,136 | 5,510 | 3,672 | 63 | 1,736 | 39 |
| SAN LUIS OBISPO | 1,773 | 1,904 | 1,102 | 469 | 320 | 13 |
| SAN MATEO | 3,389 | 2,866 | 2,369 | 25 | 472 | 0 |
| SANTA BARBARA | 3,160 | 2,722 | 2,101 | 0 | 621 | 0 |
| SANTA CLARA | 10,811 | 10,575 | 7,360 | 1,753 | 1,419 | 43 |
| SANTA CRUZ | 1,942 | 885 | 268 | 178 | 439 | 0 |
| SHASTA | 2,780 | 2,535 | 1,493 | 535 | 487 | 20 |
| SIERRA | | _ | | | | |
| SISKIYOU | 588 | 359 | 220 | 43 | 89 | 7 |
| SOLANO | 5,011 | 3,355 | 1,101 | 575 | 1,580 | 99 |

Felonies—Filings and Dispositions by Outcome and County Fiscal Year 2006-07

| | | Dispositions | Felony | Misdemeanor | Acquittals and | |
|------------|---------|--------------|-------------|-------------|----------------|-----------|
| COUNTY | Filings | Total | Convictions | Convictions | Dismissals | Transfers |
| | (A) | (B) | (C) | (D) | (E) | (F) |
| STATEWIDE | 288,932 | 212,773 | 140,120 | 28,105 | 43,405 | 1,143 |
| SONOMA | 3,257 | 3,241 | 2,067 | 415 | 712 | 47 |
| STANISLAUS | 8,479 | 6,911 | 5,715 | 650 | 451 | 95 |
| SUTTER | 1,459 | 1,305 | 723 | 374 | 205 | 3 |
| TEHAMA | 825 | 703 | 359 | 176 | 168 | 0 |
| TRINITY | _ | _ | _ | _ | - | _ |
| TULARE | 5,692 | 1,455 | 579 | 352 | 524 | 0 |
| TUOLUMNE | 562 | 592 | 362 | 103 | 127 | 0 |
| VENTURA | 4,687 | 4,209 | 2,939 | 574 | 696 | 0 |
| YOLO | 2,825 | 2,352 | 1,873 | 54 | 421 | 4 |
| YUBA | 932 | 911 | 485 | 202 | 221 | 3 |

Column Key:

(B) Excludes dispositions of miscellaneous felony petitions.

(D) Defendants convicted of one or more misdemeanors but not convicted of a felony.

Notes:

Incomplete data; reports were submitted for less than a full year.

The court reported that no cases occurred or the court did not submit a report in this category. (i) 0 or —

| | | | | Before Trial | | After - | Trial |
|-----------------|---------|----------------|-------------|--------------|---------|---------|----------|
| | | Dispositions | Bail | | | | |
| COUNTY | Filings | Total | Forfeitures | Guilty Pleas | Other | By Jury | By Court |
| | (A) | (B) | (C) | (D) | (E) | (F) | (G) |
| STATEWIDE | 640,282 | 531,937 | 9,323 | 302,820 | 132,647 | 2,587 | 84,560 |
| ALAMEDA | 18,225 | 18,228 | 523 | 9,529 | 8,090 | 31 | 55 |
| ALPINE | 82 | 80 | 9 | 23 | 14 | 0 | 34 |
| AMADOR | 506 | _ | _ | _ | _ | | _ |
| BUTTE | 3,165 | 3,177 | 18 | 2,033 | 1,074 | 8 | 44 |
| CALAVERAS | 604 | 629 | 6 | 406 | 210 | 5 | 2 |
| COLUSA | 494 | 540 | 52 | 322 | 163 | 1 | 2 |
| CONTRA COSTA | 7,902 | 6,859 | 1,123 | 3,852 | 1,702 | 104 | 78 |
| DEL NORTE | 579 | 2,256 | 0 | 1,276 | 937 | 5 | 38 |
| EL DORADO | 2,468 | 2,502 | 2 | 1,495 | 969 | 24 | 12 |
| FRESNO | 22,174 | 48 | _ | | _ | 48 | _ |
| GLENN | 560 | 562 | 7 | 481 | 68 | 1 | 5 |
| HUMBOLDT | 2,496 | 2,356 | 0 | 1,504 | 768 | 31 | 53 |
| IMPERIAL | 2,901 | 3,042 | 27 | 1,687 | 1,310 | 6 | 12 |
| INYO | 582 | 516 | 10 | 444 | 59 | 0 | 3 |
| KERN | 21,107 | 19,093 | 69 | 13,166 | 5,782 | 63 | 13 |
| KINGS | 2,421 | 2,023 | 0 | 1,299 | 687 | 2 | 35 |
| LAKE | 1,421 | 1,673 | 15 | 1,041 | 587 | 11 | 19 |
| LASSEN | 335 | 323 | 13 | 223 | 98 | 0 | 1 |
| LOS ANGELES | 228,512 | 214,863 | 2,721 | 98,256 | 30.524 | 755 | 82.607 |
| MADERA | 1,891 | 1,644 | 2,721 | 893 | 736 | 11 | 2 |
| MARIN | 2,193 | 1,906 | 29 | 798 | 1,004 | 31 | 44 |
| MARIPOSA | 2,193 | 1,900 | 25 | 790 | 1,004 | - 31 | 44 |
| MENDOCINO | 2,498 | 2 115 | 31 | 828 | 1,214 | 31 | |
| MERCED | 4,760 | 2,115 3,499 | 33 | 2,141 | 1,313 | 5 | 7 |
| MODOC | 229 | 208 | 5 | 110 | 87 | 2 | 4 |
| MONO | 416 | 424 | 108 | 241 | 72 | 0 | 3 |
| MONTEREY | - | | | | | 17 | 13 |
| - | 6,695 | 6,082 | 1 | 4,290 | 1,761 | | |
| NAPA | 1,547 | 1,490 | 0 | 1,071 | 405 | 6 | 8 |
| NEVADA | 1,851 | 1,937 | 87 | 1,141 | 661 | 7 | 41 |
| ORANGE | 46,410 | 4.050 | _ | 0.070 | 4 454 | - 47 | |
| PLACER | 5,889 | 4,856 | 0 | 3,372 | 1,454 | 17 | 13 |
| PLUMAS | 440 | 430 | 8 | 304 | 105 | 1 | 12 |
| RIVERSIDE | 21,667 | 23,038 | 2,219 | 14,742 | 5,718 | 169 | 190 |
| SACRAMENTO | 20,057 | 16,180 | 67 | 8,717 | 7,174 | 189 | 33 |
| SAN BENITO | 729 | 638 | 0 | 468 | 165 | 0 | 5 |
| SAN BERNARDINO | 45,881 | 41,215 | 34 | 28,833 | 11,928 | 65 | 355 |
| SAN DIEGO | 32,983 | 29,887 | 688 | 19,857 | 8,981 | 222 | 139 |
| SAN FRANCISCO | 4,443 | 2,338 | 0 | 632 | 1,457 | 47 | 202 |
| SAN JOAQUIN | 13,323 | 13,488 | 103 | 8,154 | 5,111 | 6 | 114 |
| SAN LUIS OBISPO | 7,560 | 7,615 | 515 | 4,847 | 2,233 | 7 | 13 |
| SAN MATEO | 7,401 | 7,814 | 3 | 5,640 | 2,089 | 46 | 36 |
| SANTA BARBARA | 10,274 | 8,341 | 199 | 5,739 | 2,367 | 20 | 16 |
| SANTA CLARA | 24,214 | 23,956 | 0 | 18,207 | 5,675 | 74 | 0 |
| SANTA CRUZ | 3,936 | 4,093 | 2 | 2,487 | 1,561 | 20 | 23 |
| SHASTA | 4,638 | 4,059 | 0 | 2,401 | 1,624 | 22 | 12 |
| SIERRA | | _ | _ | _ | _ | | _ |
| SISKIYOU | 936 | 744 | 0 | 572 | 165 | 2 | 5 |
| SOLANO | 7,830 | 6,925 | 210 | 2,690 | 3,946 | 58 | 21 |

Nontraffic Misdemeanors—Filings and Method of **Disposition by County** Fiscal Year 2006-07

| | | | | Before Trial | | After | Trial |
|------------|---------|--------------|-------------|--------------|---------|---------|----------|
| | | Dispositions | Bail | | | | |
| COUNTY | Filings | Total | Forfeitures | Guilty Pleas | Other | By Jury | By Court |
| | (A) | (B) | (C) | (D) | (E) | (F) | (G) |
| STATEWIDE | 640,282 | 531,937 | 9,323 | 302,820 | 132,647 | 2,587 | 84,560 |
| SONOMA | 9,991 | 9,649 | 112 | 4,168 | 5,324 | 32 | 13 |
| STANISLAUS | 7,281 | 5,204 | 9 | 4,614 | 496 | 81 | 4 |
| SUTTER | 1,450 | 1,255 | 98 | 823 | 297 | 6 | 31 |
| TEHAMA | 1,545 | 1,372 | 12 | 935 | 396 | 1 | 28 |
| TRINITY | _ | _ | _ | _ | _ | _ | _ |
| TULARE | 7,552 | 6,919 | 30 | 5,754 | 1,036 | 52 | 47 |
| TUOLUMNE | 972 | 957 | 27 | 753 | 126 | 12 | 39 |
| VENTURA | 9,237 | 8,772 | 62 | 7,353 | 1,278 | 65 | 14 |
| YOLO | 3,165 | 2,284 | 38 | 1,333 | 713 | 165 | 35 |
| YUBA | 1,864 | 1,833 | 8 | 875 | 933 | 3 | 14 |

Notes:

| | | | | Before Trial | | After Trial |
|------------------------|----------------|------------------------------|----------------------------|--------------|-----------|-----------------|
| COUNTY | Filings (A) | Dispositions Total (B) | Bail Forfeitures (C) | Guilty Pleas | Other (E) | By Court (F) |
| STATEWIDE | 347,951 | 343,187 | 126,028 | 115,762 | 77,664 | 23,733 |
| ALAMEDA | 12,000 | 11,914 | 3,041 | 3,965 | 4,524 | 384 |
| ALPINE | 42 | 37 | 30 | 3 | 0 | 4 |
| AMADOR | 107 | _ | _ | _ | _ | _ |
| BUTTE | 2,107 | 1,983 | 484 | 713 | 573 | 213 |
| CALAVERAS | 350 | 301 | 124 | 110 | 31 | 36 |
| COLUSA | 9 | 18 | 5 | 10 | 3 | 0 |
| CONTRA COSTA | 6,660 | 5,336 | 2,560 | 2.206 | 246 | 324 |
| DEL NORTE | 127 | 112 | 0 | 66 | 41 | 5 |
| EL DORADO | 9,790 | 11,082 | 5,705 | 725 | 3,915 | 737 |
| FRESNO | 0,100 | 11,002 | 0,700 | - | 0,010 | - |
| GLENN | 142 | 156 | 56 | 50 | 47 | 3 |
| HUMBOLDT | 512 | 441 | 27 | 253 | 152 | 9 |
| IMPERIAL | 486 | 298 | 156 | 30 | 45 | 67 |
| INYO | 78 | 61 | 50 | 8 | 3 | 0 |
| KERN | - | | | - | - | |
| · · · · | 2,353 | 2,431 | 449 | 773 | 1,154 | 55 |
| KINGS | 135 | 431 | 0 | 339 | 41 | 51 |
| LAKE | 226 | 259 | 37 | 166 | 37 | 19 |
| LASSEN | 104 | 128 | 31 | 81 | 15 | 1 |
| LOS ANGELES | 76,999 | 54,886 | 16,539 | 24,598 | 12,710 | 1,039 |
| MADERA | 519 | 675 | 33 | 297 | 335 | 10 |
| MARIN | 1,306 | 1,097 | 669 | 325 | 75 | 28 |
| MARIPOSA | _ | | | | | |
| MENDOCINO | 675 | 616 | 298 | 142 | 116 | 60 |
| MERCED | 4 | 93 | 4 | 58 | 30 | 1 |
| MODOC | 16 | 16 | 8 | 4 | 4 | 0 |
| MONO | 284 | 253 | 188 | 29 | 21 | 15 |
| MONTEREY | 1,760 | 1,569 | 728 | 381 | 425 | 35 |
| NAPA | 490 | 237 | 174 | 12 | 33 | 18 |
| NEVADA | 504 | 251 | 109 | 101 | 24 | 17 |
| ORANGE | 12,192 | _ | _ | _ | _ | _ |
| PLACER | 886 | 327 | 0 | 151 | 176 | 0 |
| PLUMAS | 369 | 325 | 135 | 127 | 49 | 14 |
| RIVERSIDE | 12,210 | 37,815 | 21,240 | 11,159 | 4,612 | 804 |
| SACRAMENTO | 24,034 | 6,548 | 576 | 3,823 | 2,082 | 67 |
| SAN BENITO | 203 | 201 | 0 | 148 | 35 | 18 |
| SAN BERNARDINO | 57,937 | 82,919 | 28,359 | 32,779 | 17,399 | 4,382 |
| SAN DIEGO | 34,366 | 49,800 | 29,255 | 10,936 | 7,783 | 1,826 |
| SAN FRANCISCO | 41,846 | 24,878 | 1,103 | 5,672 | 6,452 | 11,651 |
| SAN JOAQUIN | 7,164 | 5,985 | 1,244 | 1,179 | 3,303 | 259 |
| SAN LUIS OBISPO | 1,464 | 1,357 | 510 | 626 | 194 | 27 |
| SAN MATEO | 1,563 | 2,351 | 602 | 1,562 | 104 | 83 |
| SANTA BARBARA | 8,730 | 9,499 | 2,045 | 4,049 | 3,252 | 153 |
| SANTA CLARA | 9,599 | 7,963 | 3,636 | 799 | 2,819 | 709 |
| SANTA CLARA SANTA CRUZ | , | , | , | | 2,819 | 309 |
| | 4,952 | 8,605 | 3,779 | 3,551 | | |
| SHASTA | 1,969 | 1,822 | 345 | 634 | 815 | 28 |
| SIERRA | _ | | | _ | _ | |
| SISKIYOU | 150 | 107 | 46 | 42 | 9 | 10 |
| SOLANO | 1,603 | 653 | 7 | 315 | 276 | 55 |

Nontraffic Infractions—Filings and Method of **Disposition by County** Fiscal Year 2006-07

| | | | | | After Trial | |
|------------|---------|--------------|-------------|--------------|-------------|----------|
| | | Dispositions | Bail | | | |
| COUNTY | Filings | Total | Forfeitures | Guilty Pleas | Other | By Court |
| | (A) | (B) | (C) | (D) | (E) | (F) |
| STATEWIDE | 347,951 | 343,187 | 126,028 | 115,762 | 77,664 | 23,733 |
| SONOMA | 3,475 | 3,113 | 640 | 465 | 1,992 | 16 |
| STANISLAUS | 823 | 448 | 91 | 300 | 53 | 4 |
| SUTTER | 431 | 170 | 59 | 53 | 44 | 14 |
| TEHAMA | 419 | 490 | 37 | 295 | 136 | 22 |
| TRINITY | _ | -1 | _ | _ | _ | _ |
| TULARE | 1,060 | 760 | 66 | 475 | 172 | 47 |
| TUOLUMNE | 298 | 265 | 92 | 111 | 18 | 44 |
| VENTURA | 2,098 | 1,751 | 603 | 929 | 180 | 39 |
| YOLO | 49 | 24 | 8 | 15 | 0 | 1 |
| YUBA | 276 | 330 | 45 | 122 | 143 | 20 |

Column Key:(E) "Before trial, other" includes transfers and dismissals.

Notes:

Traffic Misdemeanors—Filings and Method of Disposition by County Fiscal Year 2006–07

| | | | | Before Trial | | After | Trial |
|------------------------|----------|------------------------------|----------------------------|--------------|---------------------|---------|-----------------|
| COUNTY | Filings | Dispositions Total (B) | Bail Forfeitures (C) | Guilty Pleas | Other <i>(E)</i> | By Jury | By Court (G) |
| STATEWIDE | 812.630 | 556,811 | 31,313 | 420,282 | 89,641 | 1,323 | 14,252 |
| ALAMEDA | 39,145 | 18,265 | 2,238 | 11,198 | 4,627 | 1,323 | 192 |
| ALPINE | 62 | 54 | 2,238 | 26 | 4,027 | 10 | 23 |
| AMADOR | 879 | 34 | | 20 | U | - I | 23 |
| BUTTE | 2,644 | 2,566 | 3 | 2,178 | 361 | 5 | |
| CALAVERAS | 790 | 731 | 4 | 613 | 108 | 0 | 6 |
| | 491 | 939 | 519 | 345 | 75 | 0 | 0 |
| COLUSA CONTRA COSTA | 10,226 | | 1,084 | 22,814 | | 66 | |
| DEL NORTE | 901 | 27,523 | | | 2,365 | | 1,194 |
| | | 3,516 | 1 | 2,083 | 1,387 | 2 | 43 |
| EL DORADO | 3,302 | 3,262 | 367 | 2,273 | 580 | 16 | 26 |
| FRESNO | 50,088 | 30 | _ | - 044 | - 07 | 30 | |
| GLENN | 1,102 | 885 | 0 | 844 | 37 | 1 | 3 |
| HUMBOLDT | 1,771 | 1,626 | 1 | 1,323 | 279 | 8 | 15 |
| IMPERIAL | 2,090 | 2,132 | 4 | 1,642 | 464 | 15 | 7 |
| INYO | 671 | 951 | 255 | 637 | 57 | 0 | 2 |
| KERN | 15,734 | 15,831 | 189 | 11,802 | 3,778 | 29 | 33 |
| KINGS | 2,429 | 2,374 | 18 | 2,011 | 330 | 1 | 14 |
| LAKE | 808 | 1,195 | 0 | 888 | 298 | 3 | 6 |
| LASSEN | 762 | 646 | 0 | 552 | 89 | 0 | 5 |
| LOS ANGELES | 298,381 | 185,523 | 5,868 | 144,711 | 24,409 | 300 | 10,235 |
| MADERA | 3,284 | 2,617 | 4 | 2,165 | 433 | 7 | 8 |
| MARIN | 5,577 | 6,472 | 44 | 5,280 | 1,054 | 32 | 62 |
| MARIPOSA | | | | | | | |
| MENDOCINO | 3,099 | 3,568 | 343 | 2,017 | 1,180 | 11 | 17 |
| MERCED | 7,112 | 4,996 | 338 | 3,103 | 1,527 | 2 | 26 |
| MODOC | 179 | 240 | 1 | 141 | 96 | 1 | 1 |
| MONO | 602 | 722 | 229 | 347 | 144 | 0 | 2 |
| MONTEREY | 6,398 | 5,760 | 41 | 5,202 | 496 | 8 | 13 |
| NAPA | 2,917 | 2,744 | 0 | 2,606 | 127 | 9 | 2 |
| NEVADA | 2,475 | 3,658 | 1,196 | 1,787 | 581 | 7 | 87 |
| ORANGE | 30,395 | _ | _ | _ | _ | _ | _ |
| PLACER | 6,308 | 5,257 | 29 | 4,285 | 856 | 19 | 68 |
| PLUMAS | 346 | 368 | 0 | 347 | 20 | 0 | 1 |
| RIVERSIDE | 50,510 | 34,209 | 10,563 | 17,798 | 5,593 | 111 | 144 |
| SACRAMENTO | 40,612 | 28,402 | 0 | 24,006 | 4,319 | 65 | 12 |
| SAN BENITO | 755 | 635 | 0 | 584 | 46 | 3 | 2 |
| SAN BERNARDINO | 60,175 | 38,650 | 39 | 29,847 | 8,529 | 43 | 192 |
| SAN DIEGO | 35,145 | 33,932 | 2,355 | 26,578 | 4,679 | 168 | 152 |
| SAN FRANCISCO | 3,626 | 1,728 | 0 | 1,025 | 679 | 18 | 6 |
| SAN JOAQUIN | 21,989 | 24,718 | 4,542 | 11,290 | 8,495 | 8 | 383 |
| SAN LUIS OBISPO | 6,076 | 6,976 | 405 | 5,798 | 611 | 1 | 161 |
| SAN MATEO | 5,265 | 5,784 | 58 | 5,096 | 523 | 26 | 81 |
| SANTA BARBARA | 7,350 | 7,663 | 132 | 5,639 | 1,394 | 7 | 491 |
| SANTA CLARA | 16,342 | 16,809 | 0 | 14,985 | 1,795 | 29 | 0 |
| SANTA CRUZ | 4,595 | 3,512 | 5 | 2,788 | 697 | 15 | 7 |
| SHASTA | 4,462 | 3,147 | 0 | 2,641 | 481 | 15 | 10 |
| SIERRA | -,,,,,,, | | _ | | | | |
| SISKIYOU | 922 | 841 | 5 | 683 | 148 | 3 | 2 |
| SOLANO | 12,548 | 9,392 | 24 | 6,760 | 2,483 | 29 | 96 |

Traffic Misdemeanors—Filings and Method of **Disposition by County** Fiscal Year 2006-07

| | | | Before Trial | | | After Trial | |
|------------|---------|--------------|--------------|--------------|--------|-------------|----------|
| | | Dispositions | Bail | | | | |
| COUNTY | Filings | Total | Forfeitures | Guilty Pleas | Other | By Jury | By Court |
| | (A) | (B) | (C) | (D) | (E) | (F) | (G) |
| STATEWIDE | 812,630 | 556,811 | 31,313 | 420,282 | 89,641 | 1,323 | 14,252 |
| SONOMA | 9,952 | 9,368 | 1 | 7,586 | 1,767 | 7 | 7 |
| STANISLAUS | 4,216 | 3,436 | 10 | 3,270 | 115 | 33 | 8 |
| SUTTER | 2,308 | 1,893 | 217 | 1,542 | 119 | 0 | 15 |
| TEHAMA | 2,109 | 1,763 | 6 | 1,577 | 159 | 1 | 20 |
| TRINITY | _ | _ | | _ | _ | _ | _ |
| TULARE | 6,442 | 5,845 | 0 | 5,467 | 336 | 26 | 16 |
| TUOLUMNE | 1,282 | 1,377 | 37 | 960 | 85 | 6 | 289 |
| VENTURA | 9,941 | 8,306 | 7 | 7,750 | 480 | 57 | 12 |
| YOLO | 3,891 | 2,874 | 116 | 2,479 | 183 | 67 | 29 |
| YUBA | 1,149 | 1,100 | 11 | 913 | 167 | 2 | 7 |

Column Key:
(E) "Before trial, other" includes transfers and dismissals.

Notes:

Traffic Infractions—Filings and Method of Disposition by County Fiscal Year 2006–07

| | | | | Before Trial | | After Trial |
|-----------------------|-----------|--------------|-------------|--------------|-----------|-------------|
| | | Dispositions | Bail | | | |
| COUNTY | Filings | Total | Forfeitures | Guilty Pleas | Other | By Court |
| | (A) | (B) | (C) | (D) | (E) | (F) |
| STATEWIDE | 5,727,229 | 4,799,820 | 1,973,796 | 728,561 | 1,808,370 | 289,093 |
| ALAMEDA | 271,885 | 257,937 | 91,994 | 49,976 | 107,436 | 8,531 |
| ALPINE | 747 | 775 | 705 | 22 | 5 | 43 |
| AMADOR | 7,790 | _ | _ | _ | _ | _ |
| BUTTE | 21,967 | 21,134 | 7,240 | 4,114 | 9,016 | 764 |
| CALAVERAS | 8,515 | 9,223 | 3,397 | 525 | 3,528 | 1,773 |
| COLUSA | 8,368 | 8,951 | 5,113 | 796 | 2,905 | 137 |
| CONTRA COSTA | 113,387 | 90,510 | 45,746 | 24,591 | 11,450 | 8,723 |
| DEL NORTE | 7,726 | 6,552 | 3,279 | 1,025 | 1,776 | 472 |
| EL DORADO | 7,367 | 7,778 | 3,438 | 796 | 2,950 | 594 |
| FRESNO | 131,810 | , _ | | _ | _ | _ |
| GLENN | 10,796 | 11,166 | 6,462 | 657 | 3,792 | 255 |
| HUMBOLDT | 21,038 | 14,998 | 7,616 | 1,825 | 5,019 | 538 |
| IMPERIAL | 61,994 | 67,696 | 24,219 | 2,914 | 29,184 | 11,379 |
| INYO | 12,145 | 16,271 | 10,261 | 561 | 4,829 | 620 |
| KERN | 142,017 | 130,681 | 51,803 | 33,116 | 41,961 | 3,801 |
| KINGS | 22,258 | 22,787 | 17,779 | 1,863 | 2,179 | 966 |
| LAKE | 8,143 | 8,182 | 2,686 | 382 | 2,008 | 3,106 |
| LASSEN | | | | 556 | | |
| | 9,204 | 9,244 | 6,239 | | 2,123 | 326 |
| LOS ANGELES MADERA | 1,746,862 | 1,729,187 | 663,002 | 260,686 | 706,742 | 98,757 |
| | 21,621 | 15,929 | 8,068 | 386 | 6,723 | 752 |
| MARIN | 39,311 | 38,328 | 19,875 | 4,040 | 11,539 | 2,874 |
| MARIPOSA | 40.004 | | | 4.500 | | |
| MENDOCINO | 16,204 | 14,815 | 6,547 | 1,520 | 6,272 | 476 |
| MERCED | 48,653 | 43,132 | 21,124 | 11,847 | 8,186 | 1,975 |
| MODOC | 1,561 | 1,546 | 1,098 | 15 | 391 | 42 |
| MONO | 4,895 | 4,647 | 2,220 | 75 | 2,143 | 209 |
| MONTEREY | 64,779 | 61,133 | 35,683 | 2,128 | 21,594 | 1,728 |
| NAPA | 18,696 | 19,556 | 8,585 | 258 | 6,515 | 4,198 |
| NEVADA | 19,406 | 13,040 | 7,455 | 703 | 4,446 | 436 |
| ORANGE | 466,357 | | | | | |
| PLACER | 61,055 | 55,104 | 24,686 | 19,110 | 8,945 | 2,363 |
| PLUMAS | 4,725 | 4,686 | 2,604 | 1,636 | 362 | 84 |
| RIVERSIDE | 298,188 | 221,864 | 116,156 | 12,780 | 84,052 | 8,876 |
| SACRAMENTO | 171,307 | 157,388 | 64,964 | 47,254 | 38,355 | 6,815 |
| SAN BENITO | 7,206 | 7,597 | 3,828 | 529 | 2,952 | 288 |
| SAN BERNARDINO | 236,821 | 225,046 | 83,181 | 34,637 | 94,579 | 12,649 |
| SAN DIEGO | 425,441 | 406,256 | 140,778 | 64,608 | 172,479 | 28,391 |
| SAN FRANCISCO | 114,193 | 77,848 | 3,151 | 8,667 | 34,915 | 31,115 |
| SAN JOAQUIN | 88,312 | 82,250 | 43,427 | 14,217 | 21,349 | 3,257 |
| SAN LUIS OBISPO | 38,675 | 55,331 | 28,670 | 6,868 | 18,235 | 1,558 |
| SAN MATEO | 116,736 | 111,168 | 29,793 | 23,806 | 52,928 | 4,641 |
| SANTA BARBARA | 60,162 | 61,636 | 23,083 | 8,695 | 28,239 | 1,619 |
| SANTA CLARA | 213,092 | 168,946 | 79,656 | 770 | 74,134 | 14,386 |
| SANTA CRUZ | 26,994 | 30,191 | 11,553 | 3,675 | 13,467 | 1,496 |
| SHASTA | 32,717 | 32,006 | 17,161 | 7,063 | 6,965 | 817 |
| SIERRA | <u> </u> | | | | | _ |
| SISKIYOU | 20,797 | 20,819 | 18,404 | 996 | 564 | 855 |
| SOLANO | 67,575 | 77,390 | 55,412 | 13,926 | 5,147 | 2,905 |

Traffic Infractions—Filings and Method of **Disposition by County** Fiscal Year 2006-07

| | | | Before Trial | | | After Trial |
|------------|-----------|--------------|--------------|--------------|-----------|-------------|
| | | Dispositions | Bail | | | |
| COUNTY | Filings | Total | Forfeitures | Guilty Pleas | Other | By Court |
| | (A) | (B) | (C) | (D) | (E) | (F) |
| STATEWIDE | 5,727,229 | 4,799,820 | 1,973,796 | 728,561 | 1,808,370 | 289,093 |
| SONOMA | 74,870 | 72,025 | 34,557 | 4,402 | 31,356 | 1,710 |
| STANISLAUS | 76,636 | 57,539 | 20,511 | 15,741 | 18,763 | 2,524 |
| SUTTER | 16,987 | 15,523 | 6,330 | 2,716 | 5,259 | 1,218 |
| TEHAMA | 13,224 | 13,878 | 7,033 | 1,846 | 4,438 | 561 |
| TRINITY | _ | _ | <u>-</u> | <u>-</u> | <u>-</u> | _ |
| TULARE | 58,442 | 52,690 | 20,643 | 12,636 | 18,189 | 1,222 |
| TUOLUMNE | 6,565 | 6,396 | 2,459 | 409 | 2,602 | 926 |
| VENTURA | 139,049 | 125,283 | 60,990 | 8,392 | 52,391 | 3,510 |
| YOLO | 21,319 | 15,809 | 5,360 | 3,850 | 5,490 | 1,109 |
| YUBA | 20,639 | 19,953 | 7,772 | 3,955 | 7,503 | 723 |

Column Key:
(E) "Before trial, other" includes transfers and dismissals.

Includes trial by declaration. (F)

Notes:

| | Felonies Disposed of in | | es Disposed of | | | nors Disposed | of |
|-----------------|----------------------------|-----|----------------|-----|---------------------|---------------|-----|
| | Less Than | | Than _ Days | | in Less Than _ Days | | |
| COUNTY | 12 Months | 30 | 45 | 90 | 30 | 90 | 120 |
| | (A) | (B) | (C) | (D) | (E) | (F) | (G) |
| STATEWIDE | 91% | 57% | 66% | 80% | 71% | 86% | 90% |
| ALAMEDA | 87% | 55% | 63% | 76% | 62% | 76% | 81% |
| ALPINE | _ | _ | _ | _ | _ | _ | _ |
| AMADOR | _ | _ | _ | _ | _ | _ | _ |
| BUTTE | 90% | 51% | 66% | 84% | 48% | 71% | 77% |
| CALAVERAS | 96% | 70% | 79% | 93% | 53% | 76% | 81% |
| COLUSA | 94% | 36% | 51% | 83% | 61% | 88% | 93% |
| CONTRA COSTA | 82% | 24% | 36% | 58% | 78% | 90% | 93% |
| DEL NORTE | _ | _ | _ | _ | _ | _ | _ |
| EL DORADO | _ | 35% | 43% | 60% | 47% | 63% | 68% |
| FRESNO | _ | _ | _ | _ | _ | _ | _ |
| GLENN | 99% | 34% | 47% | 68% | 62% | 86% | 90% |
| HUMBOLDT | _ | 51% | 70% | 88% | 43% | 81% | 90% |
| IMPERIAL | _ | _ | _ | _ | _ | _ | _ |
| INYO | 90% | 41% | 51% | 68% | 42% | 67% | 76% |
| KERN | 97% | 53% | 73% | 90% | 82% | 93% | 95% |
| KINGS | 95% | 63% | 73% | 88% | 55% | 80% | 86% |
| LAKE | 85% | 22% | 35% | 62% | 17% | 59% | 70% |
| LASSEN | 86% | 33% | 47% | 63% | 42% | 67% | 74% |
| LOS ANGELES | _ | 63% | 72% | 83% | 78% | 89% | 92% |
| MADERA | 91% | 17% | 31% | 62% | 24% | 69% | 78% |
| MARIN | 89% | 30% | 40% | 68% | 22% | 66% | 71% |
| MARIPOSA | _ | _ | _ | _ | _ | _ | _ |
| MENDOCINO | _ | _ | _ | _ | _ | _ | _ |
| MERCED | 79% | 24% | 34% | 51% | 45% | 64% | 69% |
| MODOC | 93% | 28% | 39% | 67% | 30% | 59% | 67% |
| MONO | _ | 23% | 31% | 53% | 54% | 79% | 88% |
| MONTEREY | 94% | 26% | 44% | 72% | 60% | 83% | 87% |
| NAPA | 97% | 47% | 70% | 92% | 53% | 80% | 86% |
| NEVADA | 89% | 31% | 44% | 72% | 56% | 65% | 81% |
| ORANGE | _ | _ | _ | _ | _ | _ | _ |
| PLACER | _ | _ | _ | _ | _ | _ | _ |
| PLUMAS | 87% | 48% | 57% | 76% | 55% | 82% | 87% |
| RIVERSIDE | 98% | 62% | 69% | 81% | 68% | 83% | 88% |
| SACRAMENTO | 98% | 97% | 97% | 98% | _ | _ | _ |
| SAN BENITO | 93% | 24% | 38% | 70% | 28% | 71% | 82% |
| SAN BERNARDINO | 85% | 69% | 75% | 86% | 74% | 90% | 93% |
| SAN DIEGO | _ | 69% | 80% | 93% | 78% | 93% | 95% |
| SAN FRANCISCO | 70% | 26% | 40% | 62% | 31% | 54% | 67% |
| SAN JOAQUIN | 88% | 55% | 63% | 76% | 74% | 84% | 87% |
| SAN LUIS OBISPO | 88% | 53% | 65% | 85% | 71% | 90% | 93% |
| SAN MATEO | 94% | 48% | 58% | 77% | 39% | 78% | 85% |
| SANTA BARBARA | 92% | 32% | 42% | 63% | 69% | 80% | 84% |
| SANTA CLARA | 95% | 25% | 33% | 49% | 70% | 87% | 91% |
| SANTA CRUZ | _ | 60% | 72% | 86% | 71% | 87% | 90% |
| SHASTA | 93% | 51% | 62% | 79% | 43% | 73% | 81% |
| SIERRA | _ | _ | _ | _ | _ | _ | _ |
| SISKIYOU | 88% | 64% | 74% | 87% | 28% | 58% | 66% |
| SOLANO | _ | _ | _ | _ | _ | _ | _ |

| | Felonies | | | | | | | |
|------------|----------------|------|----------------------|-----|-----|--------------------------|-----|--|
| | Disposed of in | Fel | Felonies Disposed of | | | Misdemeanors Disposed of | | |
| | Less Than | in l | Less Than _ Da | ays | in | Less Than _ Da | ays | |
| COUNTY | 12 Months | 30 | 45 | 90 | 30 | 90 | 120 | |
| | (A) | (B) | (C) | (D) | (E) | (F) | (G) | |
| STATEWIDE | 91% | 57% | 66% | 80% | 71% | 86% | 90% | |
| SONOMA | 84% | 31% | 43% | 68% | 56% | 81% | 88% | |
| STANISLAUS | 93% | 64% | 72% | 83% | 67% | 86% | 90% | |
| SUTTER | 94% | 55% | 68% | 86% | 65% | 89% | 93% | |
| TEHAMA | 97% | 50% | 67% | 89% | 70% | 92% | 94% | |
| TRINITY | _ | _ | _ | _ | _ | _ | _ | |
| TULARE | _ | 26% | 41% | 61% | 37% | 57% | 62% | |
| TUOLUMNE | 93% | 43% | 60% | 77% | 57% | 85% | 89% | |
| VENTURA | 81% | 36% | 44% | 62% | 73% | 89% | 93% | |
| YOLO | 78% | 35% | 46% | 65% | 32% | 66% | 74% | |
| YUBA | 92% | 35% | 49% | 75% | 22% | 56% | 67% | |

Column Key:

- (A) This column consists only of cases in which defendants were held to answer or were certified on guilty pleas.

 Processing time is based on time from first appearance in limited-jurisdiction court to final disposition in unlimited-jurisdiction court.
- (B)–(D) Based on the time from filing of the initial complaint to certified plea, bindover, or dismissal at or before preliminary hearing.

Note:

The court did not submit a report in this category.

Juvenile Delinquency Filings and Dispositions by County

Fiscal Year 2006-07

| | | Filings | | | Dispositions | 3 | Stage of | Case at Dispo | osition |
|-------------------------|---------|----------|------------|--------|--------------|------------|----------|---------------|---------|
| | | | | | | | | Before | After |
| COUNTY | Total | Original | Subsequent | Total | Original | Subsequent | Total | Hearing | Hearing |
| | (A) | (B) | (C) | (D) | (E) | (F) | (G) | (H) | (1) |
| STATEWIDE | 104,186 | 71,667 | 32,519 | 88,106 | 59,417 | 28,689 | 88,106 | 11,183 | 76,923 |
| ALAMEDA | 2,796 | 2,096 | 700 | 2,860 | 2,162 | 698 | 2,860 | 1,000 | 1,860 |
| ALPINE | 5 | 5 | 0 | 3 | 3 | 0 | 3 | 0 | 3 |
| AMADOR | 109 | 77 | 32 | | _ | _ | | | _ |
| BUTTE | 988 | 506 | 482 | 747 | 521 | 226 | 747 | 3 | 744 |
| CALAVERAS | 126 | 91 | 35 | 108 | 58 | 50 | 108 | 0 | 108 |
| COLUSA | 209 | 70 | 139 | 189 | 78 | 111 | 189 | 1 | 188 |
| CONTRA COSTA | 1,722 | 1,427 | 295 | _ | _ | _ | _ | _ | _ |
| DEL NORTE | 187 | 95 | 92 | 829 | 634 | 195 | 829 | 97 | 732 |
| EL DORADO | 277 | 156 | 121 | 1,340 | 758 | 582 | 1,340 | 216 | 1,124 |
| FRESNO | 4,350 | 2,554 | 1,796 | - | | | - | | |
| GLENN | 48 | 33 | 15 | 125 | 44 | 81 | 125 | 0 | 125 |
| HUMBOLDT | 311 | 208 | 103 | 228 | 167 | 61 | 228 | 76 | 152 |
| IMPERIAL | 289 | 262 | 27 | 90 | 75 | 15 | 90 | 1 | 89 |
| INYO | 132 | 96 | 36 | 117 | 62 | 55 | 117 | 38 | 79 |
| KERN | 3,536 | 2,324 | 1,212 | 4,279 | 3,166 | 1,113 | 4,279 | 833 | 3,446 |
| KINGS | 402 | 227 | 175 | 306 | 176 | 130 | 306 | 73 | 233 |
| LAKE | 309 | 183 | 126 | 220 | 118 | 102 | 220 | 11 | 209 |
| LASSEN | 139 | 112 | 27 | 99 | 76 | 23 | 99 | 13 | 86 |
| LOS ANGELES | 28,432 | 19,997 | 8,435 | 20,865 | 14,334 | 6,531 | 20,865 | 1,463 | 19,402 |
| MADERA | 629 | 348 | 281 | 641 | 358 | 283 | 641 | 30 | 611 |
| MARIN | 662 | 321 | 341 | 723 | 322 | 401 | 723 | 704 | 19 |
| MARIPOSA | 002 | 321 | 341 | 123 | 322 | 401 | 123 | 704 | 19 |
| MENDOCINO | 361 | 219 | 142 | 309 | 188 | 121 | 309 | 300 | 9 |
| MERCED | 807 | 689 | 118 | 517 | 307 | 210 | 517 | 7 | 510 |
| MODOC | 26 | 23 | 3 | 26 | 23 | 3 | 26 | 4 | 22 |
| MONO | 35 | 35 | 0 | 40 | 36 | 4 | 40 | 13 | 27 |
| MONTEREY | 1,689 | 987 | 702 | 1,329 | 760 | 569 | 1,329 | 28 | 1,301 |
| NAPA | 547 | 405 | 142 | 487 | 350 | 137 | 487 | 40 | 447 |
| NEVADA | 224 | 190 | 34 | 151 | 135 | 16 | 151 | 70 | 81 |
| ORANGE | | | | | | | | | |
| PLACER | 6,553 | 4,748 | 1,805 | 6,169 | 3,625 | 2,544 | 6,169 | 23 | 6,146 |
| | 2,216 | 1,361 | 855 | 2,002 | 1,269 | 733 | 2,002 | 86 | 1,916 |
| PLUMAS | 78 | 54 | 24 | 74 | 54 | 20 | 74 | 10 | 64 |
| RIVERSIDE SACRAMENTO | 6,179 | 3,500 | 2,679 | 4,372 | 3,278 | 1,094 | 4,372 | 1,217 211 | 3,155 |
| | 3,864 | 2,568 | 1,296 | 4,875 | 3,312 | 1,563 | 4,875 | | 4,664 |
| SAN BERNADRING | 205 | 95 | 110 | 155 | 74 | 81 | 155 | 32 | 123 |
| SAN BERNARDINO | 5,679 | 4,466 | 1,213 | 5,438 | 4,228 | 1,210 | 5,438 | 529 | 4,909 |
| SAN DIEGO | 5,556 | 5,556 | 0 | 5,008 | 5,008 | 0 | 5,008 | 654 | 4,354 |
| SAN FRANCISCO | 1,400 | 919 | 481 | 1,277 | 842 | 435 | 1,277 | 267 | 1,010 |
| SAN JOAQUIN | 2,426 | 1,368 | 1,058 | 2,065 | 1,075 | 990 | 2,065 | 661 | 1,404 |
| SAN LUIS OBISPO | 622 | 450 | 172 | 949 | 621 | 328 | 949 | 59 | 890 |
| SAN MATEO | 3,578 | 1,581 | 1,997 | 4,392 | 1,482 | 2,910 | 4,392 | 743 | 3,649 |
| SANTA BARBARA | 1,782 | 1,197 | 585 | 1,779 | 1,187 | 592 | 1,779 | 2 | 1,777 |
| SANTA CLARA | 2,555 | 1,737 | 818 | 2,729 | 1,869 | 860 | 2,729 | 79 | 2,650 |
| SANTA CRUZ | 782 | 490 | 292 | 627 | 386 | 241 | 627 | 68 | 559 |
| SHASTA | 1,127 | 540 | 587 | 837 | 335 | 502 | 837 | 262 | 575 |
| SIERRA | | | | | | | | | |
| SISKIYOU | 151 | 150 | 1 | 19 | 18 | 1 | 19 | 2 | 17 |
| SOLANO | 1,549 | 1,007 | 542 | 1,746 | 1,011 | 735 | 1,746 | 124 | 1,622 |

Fiscal Year 2006-07

| | | Filings | | | Disposition | s | Stage of Case at Disposition | | | |
|------------|---------|----------|------------|--------|-------------|------------|------------------------------|---------|---------|--|
| | | | | | | | | Before | After | |
| COUNTY | Total | Original | Subsequent | Total | Original | Subsequent | Total | Hearing | Hearing | |
| | (A) | (B) | (C) | (D) | (E) | (F) | (G) | (H) | (1) | |
| STATEWIDE | 104,186 | 71,667 | 32,519 | 88,106 | 59,417 | 28,689 | 88,106 | 11,183 | 76,923 | |
| SONOMA | 1,663 | 1,340 | 323 | 1,782 | 1,446 | 336 | 1,782 | 589 | 1,193 | |
| STANISLAUS | 1,020 | 834 | 186 | 869 | 708 | 161 | 869 | 26 | 843 | |
| SUTTER | 130 | 125 | 5 | 122 | 118 | 4 | 122 | 49 | 73 | |
| TEHAMA | 331 | 138 | 193 | 289 | 125 | 164 | 289 | 31 | 258 | |
| TRINITY | _ | _ | _ | _ | _ | _ | _ | _ | _ | |
| TULARE | 1,774 | 988 | 786 | 1,479 | 791 | 688 | 1,479 | 186 | 1,293 | |
| TUOLUMNE | 126 | 82 | 44 | 133 | 88 | 45 | 133 | 2 | 131 | |
| VENTURA | 2,681 | 1,942 | 739 | 1,772 | 1,150 | 622 | 1,772 | 206 | 1,566 | |
| YOLO | 656 | 570 | 86 | 362 | 287 | 75 | 362 | 40 | 322 | |
| YUBA | 156 | 125 | 31 | 157 | 119 | 38 | 157 | 4 | 153 | |

Notes:

0 or — The court reported that no cases occurred or the court did not submit a report in this category.

Juvenile Dependency Filings and Dispositions by County Fiscal Year 2006–07

| | | Filings | | | Dispositions | | Stage of Case at Disposition | | |
|-----------------|--------------|-----------------|----------------|--------------|-----------------|----------------|------------------------------|--------------------------|-------------------------|
| COUNTY | Total | Original (B) | Subsequent (C) | Total (D) | Original (E) | Subsequent (F) | Total (G) | Before Hearing (H) | After Hearing (1) |
| STATEWIDE | 45,248 | 38,602 | 6,646 | 37,420 | 35,606 | 1,814 | 37,420 | 8,805 | 28,615 |
| ALAMEDA | 1,101 | 1,085 | 16 | 1,520 | 1,515 | 5 | 1,520 | 447 | 1,073 |
| ALPINE | 0 | 0 | 0 | 4 | 4 | 0 | 4 | 0 | 4 |
| AMADOR | 30 | 29 | 1 | _ | _ | _ | _ | _ | _ |
| BUTTE | 492 | 429 | 63 | 475 | 450 | 25 | 475 | 2 | 473 |
| CALAVERAS | 75 | 50 | 25 | 56 | 56 | 0 | 56 | 9 | 47 |
| COLUSA | 40 | 40 | 0 | 35 | 35 | 0 | 35 | 1 | 34 |
| CONTRA COSTA | 1,430 | 1,087 | 343 | _ | _ | _ | _ | | |
| DEL NORTE | 97 | 65 | 32 | 355 | 343 | 12 | 355 | 7 | 348 |
| EL DORADO | 93 | 75 | 18 | 867 | 839 | 28 | 867 | 89 | 778 |
| FRESNO | 774 | 650 | 124 | | - 000 | | | | |
| GLENN | 61 | 55 | 6 | 62 | 61 | 1 | 62 | 0 | 62 |
| HUMBOLDT | 119 | 109 | 10 | 72 | 67 | 5 | 72 | 15 | 57 |
| IMPERIAL | 339 | 330 | 9 | 118 | 106 | 12 | 118 | 21 | 97 |
| INYO | 5 | 330 | 2 | 6 | 6 | 0 | 6 | 0 | 6 |
| KERN | | | 36 | | | 24 | | 502 | |
| KINGS | 1,184 234 | 1,148 | 0 | 1,877 61 | 1,853 61 | 0 | 1,877 | | 1,375 |
| | | 234 | - | - | - | - | - | 6 | 55 |
| LAKE | 82 | 81 | 1 | 51 | 50 | 1 | 51 | 3 | 48 |
| LASSEN | 59 | 59 | 0 | 68 | 67 | 1 | 68 | 1 | 67 |
| LOS ANGELES | 14,169 | 10,924 | 3,245 | 10,385 | 9,787 | 598 | 10,385 | 6,552 | 3,833 |
| MADERA | 192 | 187 | 5 | 157 | 153 | 4 | 157 | 1 | 156 |
| MARIN | 32 | 32 | 0 | 24 | 24 | 0 | 24 | 12 | 12 |
| MARIPOSA | | | _ | _ | | | | _ | |
| MENDOCINO | 166 | 164 | 2 | 49 | 49 | 0 | 49 | 46 | 3 |
| MERCED | 415 | 391 | 24 | 442 | 394 | 48 | 442 | 87 | 355 |
| MODOC | 46 | 41 | 5 | 30 | 24 | 6 | 30 | 8 | 22 |
| MONO | 7 | 5 | 2 | 8 | 5 | 3 | 8 | 3 | 5 |
| MONTEREY | 209 | 182 | 27 | 69 | 68 | 1 | 69 | 1 | 68 |
| NAPA | 60 | 60 | 0 | 60 | 60 | 0 | 60 | 4 | 56 |
| NEVADA | 57 | 54 | 3 | 36 | 34 | 2 | 36 | 3 | 33 |
| ORANGE | 2,160 | 2,132 | 28 | 2,205 | 1,973 | 232 | 2,205 | 99 | 2,106 |
| PLACER | 578 | 512 | 66 | 489 | 430 | 59 | 489 | 44 | 445 |
| PLUMAS | 58 | 58 | 0 | 37 | 37 | 0 | 37 | 7 | 30 |
| RIVERSIDE | 6,925 | 6,408 | 517 | 4,169 | 4,133 | 36 | 4,169 | 413 | 3,756 |
| SACRAMENTO | 1,825 | 1,779 | 46 | 2,426 | 2,297 | 129 | 2,426 | 11 | 2,415 |
| SAN BENITO | 55 | 52 | 3 | 14 | 14 | 0 | 14 | 1 | 13 |
| SAN BERNARDINO | 2,145 | 2,070 | 75 | 2,119 | 2,038 | 81 | 2,119 | 23 | 2,096 |
| SAN DIEGO | 2,182 | 2,154 | 28 | 2,362 | 2,344 | 18 | 2,362 | 126 | 2,236 |
| SAN FRANCISCO | 1,162 | 565 | 597 | 929 | 929 | 0 | 929 | 28 | 901 |
| SAN JOAQUIN | 575 | 565 | 10 | 638 | 638 | 0 | 638 | 6 | 632 |
| SAN LUIS OBISPO | 276 | 253 | 23 | 215 | 204 | 11 | 215 | 13 | 202 |
| SAN MATEO | 1,374 | 294 | 1,080 | 688 | 359 | 329 | 688 | 62 | 626 |
| SANTA BARBARA | 262 | 260 | 2 | 261 | 260 | 1 | 261 | 2 | 259 |
| SANTA CLARA | 1,059 | 1,046 | 13 | 1,540 | 1,540 | 0 | 1,540 | 7 | 1,533 |
| SANTA CRUZ | 278 | 232 | 46 | 234 | 217 | 17 | 234 | 17 | 217 |
| SHASTA | 216 | 199 | 17 | 172 | 171 | 1 | 172 | 0 | 172 |
| SIERRA | _ | _ | _ | _ | _ | _ | _ | _ | _ |
| SISKIYOU | 55 | 54 | 1 | 50 | 49 | 1 | 50 | 5 | 45 |
| SOLANO | 268 | 268 | 0 | 150 | 146 | 4 | 150 | 32 | 118 |

| | | Filings | | | Dispositions | 3 | Stage of Case at Disposition | | | |
|------------|--------|----------|------------|--------|--------------|------------|------------------------------|---------|---------|--|
| | | | | | | | | Before | After | |
| COUNTY | Total | Original | Subsequent | Total | Original | Subsequent | Total | Hearing | Hearing | |
| | (A) | (B) | (C) | (D) | (E) | (F) | (G) | (H) | (1) | |
| STATEWIDE | 45,248 | 38,602 | 6,646 | 37,420 | 35,606 | 1,814 | 37,420 | 8,805 | 28,615 | |
| SONOMA | 282 | 276 | 6 | 281 | 281 | 0 | 281 | 36 | 245 | |
| STANISLAUS | 248 | 246 | 2 | 217 | 215 | 2 | 217 | 7 | 210 | |
| SUTTER | 127 | 127 | 0 | 132 | 132 | 0 | 132 | 2 | 130 | |
| TEHAMA | 132 | 120 | 12 | 127 | 112 | 15 | 127 | 18 | 109 | |
| TRINITY | | _ | _ | _ | _ | _ | _ | _ | _ | |
| TULARE | 614 | 592 | 22 | 332 | 297 | 35 | 332 | 6 | 326 | |
| TUOLUMNE | 76 | 28 | 48 | 88 | 37 | 51 | 88 | 0 | 88 | |
| VENTURA | 421 | 421 | 0 | 383 | 383 | 0 | 383 | 13 | 370 | |
| YOLO | 210 | 210 | 0 | 153 | 145 | 8 | 153 | 7 | 146 | |
| YUBA | 117 | 112 | 5 | 122 | 114 | 8 | 122 | 0 | 122 | |

Notes:

0 or — The court reported that no cases occurred or the court did not submit a report in this category.

| COUNTY | After Hearing (D) 9,047 605 0 49 |
|---|----------------------------------|
| STATEWIDE 14,456 13,467 4,420 ALAMEDA 586 650 45 ALPINE 0 0 0 AMADOR 6 — — BUTTE 17 49 0 CALAVERAS 4 22 4 COLUSA 3 6 0 CONTRA COSTA 352 231 203 DEL NORTE 12 16 0 EL DORADO 214 47 18 FRESNO 419 334 163 GLENN 0 1 0 HUMBOLDT 112 91 20 IMPERIAL 42 21 15 INYO 0 1 0 KERN 770 711 56 KINGS 48 33 2 LAKE 67 7 6 LASSEN 13 22 11 LOS ANGELES 1,476 <td< th=""><th>9,047 605 0 — 49</th></td<> | 9,047 605 0 — 49 |
| ALAMEDA 586 650 45 ALPINE 0 0 0 AMADOR 6 — — BUTTE 17 49 0 CALAVERAS 4 22 4 COLUSA 3 6 0 CONTRA COSTA 352 231 203 DEL NORTE 12 16 0 EL DORADO 214 47 18 FRESNO 419 334 163 GLENN 0 1 0 HUMBOLDT 112 91 20 IMPERIAL 42 21 15 INYO 0 1 0 KERN 770 711 56 KINGS 48 33 2 LAKE 67 7 6 LASSEN 13 22 11 LOS ANGELES 1,476 1,601 11 MARIN 181 197 | 605 0 — 49 |
| ALPINE 0 0 0 0 0 0 0 0 0 0 0 0 0 0 0 0 0 0 0 | 0 — 49 |
| AMADOR 6 — — — — — BUTTE 17 49 0 0 CALAVERAS 4 22 4 4 COLUSA 3 6 0 0 CONTRA COSTA 352 231 203 DEL NORTE 12 16 0 0 EL DORADO 214 47 18 FRESNO 419 334 163 GLENN 0 1 0 1 0 HUMBOLDT 112 91 20 IMPERIAL 42 21 15 INYO 0 1 0 1 0 KERN 770 711 56 KINGS 48 33 2 LAKE 67 7 6 LASSEN 13 22 11 LOS ANGELES 1,476 1,601 11 MADERA 50 5 1 MARIN 181 197 155 MARIPOSA — — — — — MENDOCINO 1 1 0 0 MONTEREY 75 2 0 MONTEREY 75 2 | — 49 |
| BUTTE 17 49 0 CALAVERAS 4 22 4 COLUSA 3 6 0 CONTRA COSTA 352 231 203 DEL NORTE 12 16 0 EL DORADO 214 47 18 FRESNO 419 334 163 GLENN 0 1 0 HUMBOLDT 112 91 20 IMPERIAL 42 21 15 INYO 0 1 0 KERN 770 711 56 KINGS 48 33 2 LAKE 67 7 6 LASSEN 13 22 11 LOS ANGELES 1,476 1,601 11 MADERA 50 5 1 MARIN 181 197 155 MARIPOSA — — — MENDOCINO 41 28 <td></td> | |
| CALAVERAS 4 22 4 COLUSA 3 6 0 CONTRA COSTA 352 231 203 DEL NORTE 12 16 0 EL DORADO 214 47 18 FRESNO 419 334 163 GLENN 0 1 0 HUMBOLDT 112 91 20 IMPERIAL 42 21 15 INYO 0 1 0 KERN 770 711 56 KINGS 48 33 2 LAKE 67 7 6 LASSEN 13 22 11 LOS ANGELES 1,476 1,601 11 MADERA 50 5 1 MARIN 181 197 155 MARIPOSA — — — MERCED 13 6 1 MODOC 0 4 4 MONO 0 0 0 MONO | |
| COLUSA 3 6 0 CONTRA COSTA 352 231 203 DEL NORTE 12 16 0 EL DORADO 214 47 18 FRESNO 419 334 163 GLENN 0 1 0 HUMBOLDT 112 91 20 IMPERIAL 42 21 15 INYO 0 1 0 KERN 770 711 56 KINGS 48 33 2 LAKE 67 7 6 LASSEN 13 22 11 LOS ANGELES 1,476 1,601 11 MADERA 50 5 1 MARIN 181 197 155 MARIPOSA — — — MERCED 13 6 1 MODOC 0 4 4 MONO 0 0 < | |
| CONTRA COSTA 352 231 203 DEL NORTE 12 16 0 EL DORADO 214 47 18 FRESNO 419 334 163 GLENN 0 1 0 HUMBOLDT 112 91 20 IMPERIAL 42 21 15 INYO 0 1 0 KERN 770 711 56 KINGS 48 33 2 LAKE 67 7 6 LASSEN 13 22 11 LOS ANGELES 1,476 1,601 11 MADERA 50 5 1 MARIPOSA — — — MENDOCINO 41 28 24 MERCED 13 6 1 MODOC 0 4 4 MONO 0 0 0 MONO 0 0 <t< td=""><td>6</td></t<> | 6 |
| DEL NORTE 12 16 0 EL DORADO 214 47 18 FRESNO 419 334 163 GLENN 0 1 0 HUMBOLDT 112 91 20 IMPERIAL 42 21 15 INYO 0 1 0 KERN 770 711 56 KINGS 48 33 2 LAKE 67 7 6 LASSEN 13 22 11 LOS ANGELES 1,476 1,601 11 MADERA 50 5 1 MARIN 181 197 155 MARIPOSA — — — MENDOCINO 41 28 24 MERCED 13 6 1 MODOC 0 4 4 MONO 0 0 0 MONO 0 0 0 <td>28</td> | 28 |
| EL DORADO 214 47 18 FRESNO 419 334 163 GLENN 0 1 0 HUMBOLDT 112 91 20 IMPERIAL 42 21 15 INYO 0 1 0 KERN 770 711 56 KINGS 48 33 2 LAKE 67 7 6 LASSEN 13 22 11 LOS ANGELES 1,476 1,601 11 MADERA 50 5 1 MARIN 181 197 155 MARIPOSA — — — MENDOCINO 41 28 24 MERCED 13 6 1 MODOC 0 4 4 MONO 0 0 0 MONTEREY 75 2 0 | 16 |
| FRESNO 419 334 163 GLENN 0 1 0 HUMBOLDT 112 91 20 IMPERIAL 42 21 15 INYO 0 1 0 KERN 770 711 56 KINGS 48 33 2 LAKE 67 7 6 LASSEN 13 22 11 LOS ANGELES 1,476 1,601 11 MADERA 50 5 1 MARIN 181 197 155 MARIPOSA — — — MENDOCINO 41 28 24 MERCED 13 6 1 MODOC 0 4 4 MONO 0 0 0 MONTEREY 75 2 0 | |
| GLENN 0 1 0 HUMBOLDT 112 91 20 IMPERIAL 42 21 15 INYO 0 1 0 KERN 770 711 56 KINGS 48 33 2 LAKE 67 7 6 LASSEN 13 22 11 LOS ANGELES 1,476 1,601 11 MADERA 50 5 1 MARIN 181 197 155 MARIPOSA — — — MENDOCINO 41 28 24 MERCED 13 6 1 MODOC 0 4 4 MONO 0 0 0 MONTEREY 75 2 0 | 29 |
| HUMBOLDT 112 91 20 IMPERIAL 42 21 15 INYO 0 1 0 KERN 770 711 56 KINGS 48 33 2 LAKE 67 7 6 LASSEN 13 22 11 LOS ANGELES 1,476 1,601 11 MADERA 50 5 1 MARIN 181 197 155 MARIPOSA — — — MENDOCINO 41 28 24 MERCED 13 6 1 MODOC 0 4 4 MONO 0 0 0 MONTEREY 75 2 0 | 171 |
| IMPERIAL 42 21 15 INYO 0 1 0 KERN 770 711 56 KINGS 48 33 2 LAKE 67 7 6 LASSEN 13 22 11 LOS ANGELES 1,476 1,601 11 MADERA 50 5 1 MARIN 181 197 155 MARIPOSA — — — MENDOCINO 41 28 24 MERCED 13 6 1 MODOC 0 4 4 MONO 0 0 0 MONTEREY 75 2 0 | 1 |
| INYO | 71 |
| KERN 770 711 56 KINGS 48 33 2 LAKE 67 7 6 LASSEN 13 22 11 LOS ANGELES 1,476 1,601 11 MADERA 50 5 1 MARIN 181 197 155 MARIPOSA — — — MENDOCINO 41 28 24 MERCED 13 6 1 MODOC 0 4 4 MONO 0 0 0 MONTEREY 75 2 0 | 6 |
| KINGS 48 33 2 LAKE 67 7 6 LASSEN 13 22 11 LOS ANGELES 1,476 1,601 11 MADERA 50 5 1 MARIN 181 197 155 MARIPOSA — — — MENDOCINO 41 28 24 MERCED 13 6 1 MODOC 0 4 4 MONO 0 0 0 MONTEREY 75 2 0 | 1 |
| LAKE 67 7 6 LASSEN 13 22 11 LOS ANGELES 1,476 1,601 11 MADERA 50 5 1 MARIN 181 197 155 MARIPOSA — — — MENDOCINO 41 28 24 MERCED 13 6 1 MODOC 0 4 4 MONO 0 0 0 MONTEREY 75 2 0 | 655 |
| LASSEN 13 22 11 LOS ANGELES 1,476 1,601 11 MADERA 50 5 1 MARIN 181 197 155 MARIPOSA — — — MENDOCINO 41 28 24 MERCED 13 6 1 MODOC 0 4 4 MONO 0 0 0 MONTEREY 75 2 0 | 31 |
| LOS ANGELES 1,476 1,601 11 MADERA 50 5 1 MARIN 181 197 155 MARIPOSA — — — MENDOCINO 41 28 24 MERCED 13 6 1 MODOC 0 4 4 MONO 0 0 0 MONTEREY 75 2 0 | 1 |
| MADERA 50 5 1 MARIN 181 197 155 MARIPOSA — — — MENDOCINO 41 28 24 MERCED 13 6 1 MODOC 0 4 4 MONO 0 0 0 MONTEREY 75 2 0 | 11 |
| MARIN 181 197 155 MARIPOSA — — — MENDOCINO 41 28 24 MERCED 13 6 1 MODOC 0 4 4 MONO 0 0 0 MONTEREY 75 2 0 | 1,590 |
| MARIPOSA — — MENDOCINO 41 28 24 MERCED 13 6 1 MODOC 0 4 4 MONO 0 0 0 MONTEREY 75 2 0 | 4 |
| MENDOCINO 41 28 24 MERCED 13 6 1 MODOC 0 4 4 MONO 0 0 0 MONTEREY 75 2 0 | 42 |
| MERCED 13 6 1 MODOC 0 4 4 MONO 0 0 0 MONTEREY 75 2 0 | _ |
| MODOC 0 4 4 MONO 0 0 0 MONTEREY 75 2 0 | 4 |
| MONO 0 0 0 MONTEREY 75 2 0 | 5 |
| MONTEREY 75 2 0 | 0 |
| | 0 |
| NAPA 93 80 16 | 2 |
| 10 | 64 |
| NEVADA 26 10 5 | 5 |
| ORANGE 1,710 1,639 1,495 | 144 |
| PLACER 121 109 53 | 56 |
| PLUMAS 2 1 0 | 1 |
| RIVERSIDE 181 429 196 | 233 |
| SACRAMENTO 226 286 0 | 286 |
| SAN BENITO 0 0 0 | 0 |
| SAN BERNARDINO 137 153 10 | 143 |
| SAN DIEGO 586 722 1 | 721 |
| SAN FRANCISCO 1,993 1,916 410 | 1,506 |
| SAN JOAQUIN 1,355 1,260 726 | 534 |
| SAN LUIS OBISPO 627 609 147 | 462 |
| SAN MATEO 164 71 11 | 60 |
| SANTA BARBARA 547 352 220 | 132 |
| SANTA CLARA 524 593 156 | 437 |
| SANTA CRUZ 76 120 21 | 99 |
| SHASTA 35 11 0 | 11 |
| SIERRA — — — | |
| SISKIYOU 6 1 0 | 1 |
| SOLANO 213 232 61 | 1 1 |

Mental Health Filings and Dispositions by County Fiscal Year 2006–07

| COUNTY | Filings | Dispositions Total (B) | Before Hearing (C) | After Hearing (D) |
|------------|---------|------------------------|--------------------|-------------------|
| STATEWIDE | 14,456 | 13,467 | 4,420 | 9,047 |
| SONOMA | 200 | 190 | 24 | 166 |
| STANISLAUS | 163 | 0 | 0 | 0 |
| SUTTER | 109 | 113 | 9 | 104 |
| TEHAMA | 2 | 2 | 0 | 2 |
| TRINITY | _ | _ | _ | _ |
| TULARE | 310 | 302 | 112 | 190 |
| TUOLUMNE | 68 | 56 | 4 | 52 |
| VENTURA | 367 | 16 | 0 | 16 |
| YOLO | 67 | 52 | 4 | 48 |
| YUBA | 47 | 57 | 0 | 57 |

Column Key:
(D) "After hearing" includes jury trials.

Notes:

The court reported that no cases occurred or the court did not submit a report in this category. 0 or —

Civil and Criminal Appeals—Filings and Dispositions by County Fiscal Year 2006–07

| | | Filings | | | Dispositions | | Stage of | f Case at Disp | |
|-----------------|-------|---------|----------|---------|--------------|----------|----------|----------------|---------|
| 00111171 | | | | | a | | | Before | After |
| COUNTY | Total | Civil | Criminal | Total | Civil | Criminal | Total | Hearing | Hearing |
| | (A) | (B) | (C) | (D) | (E) | (F) | (G) | (H) | (1) |
| STATEWIDE | 4,235 | 1,253 | 2,982 | 4,529 | 1,742 | 2,787 | 4,529 | 2,570 | 1,959 |
| ALAMEDA | 110 | 35 | 75 | 123 | 36 | 87 | 123 | 51 | 72 |
| ALPINE | 0 | 0 | 0 | 0 | 0 | 0 | 0 | 0 | 0 |
| AMADOR | 7 | 3 | 4 | | | | | | |
| BUTTE | 21 | 3 | 18 | 28 | 11 | 17 | 28 | 9 | 19 |
| CALAVERAS | 1 | 0 | 1 | 14 | 2 | 12 | 14 | 9 | 5 |
| COLUSA | 0 | 0 | 0 | 0 | 0 | 0 | 0 | 0 | 0 |
| CONTRA COSTA | 124 | 10 | 114 | 139 | 3 | 136 | 139 | 43 | 96 |
| DEL NORTE | 12 | 5 | 7 | 4 | 2 | 2 | 4 | 4 | 0 |
| EL DORADO | 21 | 7 | 14 | 35 | 12 | 23 | 35 | 14 | 21 |
| FRESNO | 60 | 20 | 40 | 39 | 3 | 36 | 39 | 0 | 39 |
| GLENN | 0 | 0 | 0 | 0 | 0 | 0 | 0 | 0 | 0 |
| HUMBOLDT | 11 | 1 | 10 | 13 | 1 | 12 | 13 | 1 | 12 |
| IMPERIAL | 36 | 8 | 28 | 25 | 12 | 13 | 25 | 18 | 7 |
| INYO | 3 | 0 | 3 | 0 | 0 | 0 | 0 | 0 | 0 |
| KERN | 99 | 9 | 90 | 93 | 6 | 87 | 93 | 14 | 79 |
| KINGS | 17 | 6 | 11 | 3 | 0 | 3 | 3 | 3 | 0 |
| LAKE | 18 | 1 | 17 | 8 | 0 | 8 | 8 | 1 | 7 |
| LASSEN | 7 | 1 | 6 | 7 | 1 | 6 | 7 | 7 | 0 |
| LOS ANGELES | 1,268 | 550 | 718 | 1,345 | 697 | 648 | 1,345 | 1,037 | 308 |
| MADERA | 14 | 0 | 14 | 5 | 1 | 4 | 5 | 1 | 4 |
| MARIN | 59 | 1 | 58 | 64 | 7 | 57 | 64 | 28 | 36 |
| MARIPOSA | _ | _ | _ | _ | _ | _ | _ | _ | _ |
| MENDOCINO | 3 | 2 | 1 | 51 | 51 | 0 | 51 | 0 | 51 |
| MERCED | 4 | 1 | 3 | 1 | 0 | 1 | 1 | 0 | 1 |
| MODOC | 1 | 0 | 1 | 0 | 0 | 0 | 0 | 0 | 0 |
| MONO | 13 | 2 | 11 | 6 | 1 | 5 | 6 | 3 | 3 |
| MONTEREY | 34 | 4 | 30 | 16 | 1 | 15 | 16 | 7 | 9 |
| NAPA | 20 | 4 | 16 | 23 | 1 | 22 | 23 | 10 | 13 |
| NEVADA | 10 | 3 | 7 | 5 | 2 | 3 | 5 | 1 | 4 |
| ORANGE | 70 | 70 | 0 | 162 | 162 | 0 | 162 | 70 | 92 |
| PLACER | 181 | 73 | 108 | 26 | 13 | 13 | 26 | 0 | 26 |
| PLUMAS | 2 | 0 | 2 | 0 | 0 | 0 | 0 | 0 | 0 |
| RIVERSIDE | 178 | 35 | 143 | 156 | 30 | 126 | 156 | 79 | 77 |
| SACRAMENTO | 208 | 64 | 144 | 175 | 65 | 110 | 175 | 92 | 83 |
| SAN BENITO | 2 | 0 | 2 | 0 | 0 | 0 | 0 | 0 | 0 |
| SAN BERNARDINO | 206 | 52 | 154 | 170 | 46 | 124 | 170 | 75 | 95 |
| SAN DIEGO | 387 | 50 | 337 | 765 | 244 | 521 | 765 | 586 | 179 |
| SAN FRANCISCO | 205 | 37 | 168 | 258 | 118 | 140 | 258 | | 205 |
| SAN JOAQUIN | 69 | 6 | 63 | 53 | 6 | 47 | 53 | | 38 |
| SAN LUIS OBISPO | 17 | 11 | 6 | 12 | 8 | 4 | 12 | | 8 |
| SAN MATEO | 60 | 10 | 50 | 71 | 14 | 57 | 71 | 21 | 50 |
| SANTA BARBARA | 32 | 7 | 25 | 24 | 5 | 19 | 24 | 1 | 23 |
| SANTA CLARA | 114 | 23 | 91 | 129 | 22 | 107 | 129 | | 110 |
| SANTA CRUZ | 32 | 32 | 0 | 39 | 39 | 0 | 39 | 13 | 26 |
| SHASTA | 183 | 69 | 114 | 118 | 25 | 93 | 118 | 100 | 18 |
| SIERRA | 103 | บฮ | 114 | 110 | | 93 | 110 | 100 | |
| SISKIYOU | 10 | 1 | 9 | | 2 | _ | 5 | 5 | |
| | 55 | 9 | 46 | 5 67 | 67 | 3 | | | 0 8 |
| SOLANO | 35 | 9 | 40 | 70 | /٥ | U | 67 | 59 | ð |

Civil and Criminal Appeals—Filings and Dispositions by County Fiscal Year 2006-07

| | | Filings | | | Dispositions | | Stage of | f Case at Dis | position |
|------------|--------|---------|----------|-------|--------------|----------|----------|---------------|----------|
| | | | | | | | | Before | After |
| COUNTY | Total | Civil | Criminal | Total | Civil | Criminal | Total | Hearing | Hearing |
| | (A) | (B) | (C) | (D) | (E) | (F) | (G) | (H) | (1) |
| STATEWIDE | 4,235 | 1,253 | 2,982 | 4,529 | 1,742 | 2,787 | 4,529 | 2,570 | 1,959 |
| SONOMA | 57 | 7 | 50 | 46 | 6 | 40 | 46 | 15 | 31 |
| STANISLAUS | 32 | 4 | 28 | 62 | 2 | 60 | 62 | 54 | 8 |
| SUTTER | 3 | 0 | 3 | 17 | 1 | 16 | 17 | 3 | 14 |
| TEHAMA | 0 | 0 | 0 | 0 | 0 | 0 | 0 | 0 | 0 |
| TRINITY | _ | _ | _ | _ | _ | _ | _ | _ | _ |
| TULARE | 31 | 4 | 27 | 13 | 4 | 9 | 13 | 6 | 7 |
| TUOLUMNE | 12 | 2 | 10 | 6 | 2 | 4 | 6 | 1 | 5 |
| VENTURA | 92 | 9 | 83 | 91 | 7 | 84 | 91 | 36 | 55 |
| YOLO | (i) 16 | 0 | 16 | (i) 4 | 0 | 4 | (i) 4 | 0 | 4 |
| YUBA | 8 | 2 | 6 | 13 | 4 | 9 | 13 | 2 | 11 |

Notes:

(i) 0 or — Incomplete data; reports were submitted for less than a full year.

The court reported that no cases occurred or the court did not submit a report in this category.

Habeas Corpus—Criminal and Other Filings and Dispositions by County Fiscal Year 2006–07

| | | Filings | | | Dispositions | | Stage of Case at Disposition | | |
|-----------------|--------|----------|-------|--------|--------------|-------|------------------------------|---------|---------|
| | | | | | | | | Before | After |
| COUNTY | Total | Criminal | Other | Total | Criminal | Other | Total | Hearing | Hearing |
| | (A) | (B) | (C) | (D) | (E) | (F) | (G) | (H) | (1) |
| STATEWIDE | 11,776 | 8,232 | 3,544 | 10,258 | 7,173 | 3,085 | 10,258 | 8,199 | 2,059 |
| ALAMEDA | 536 | 304 | 232 | 430 | 249 | 181 | 430 | 390 | 40 |
| ALPINE | 0 | 0 | _ | 0 | 0 | | 0 | 0 | 0 |
| AMADOR | 151 | 35 | 116 | _ | _ | _ | _ | _ | _ |
| BUTTE | 137 | 135 | 2 | 116 | 114 | 2 | 116 | 102 | 14 |
| CALAVERAS | 9 | 8 | 1 | 8 | 6 | 2 | 8 | 7 | 1 |
| COLUSA | 5 | 5 | 0 | 3 | 3 | 0 | 3 | 3 | 0 |
| CONTRA COSTA | 209 | 171 | 38 | 227 | 227 | 0 | 227 | 219 | 8 |
| DEL NORTE | 184 | 115 | 69 | 165 | 95 | 70 | 165 | 162 | 3 |
| EL DORADO | 31 | 31 | 0 | 3 | 3 | 0 | 3 | 3 | 0 |
| FRESNO | 560 | 485 | 75 | 470 | 468 | 2 | 470 | 466 | 4 |
| GLENN | 5 | 3 | 2 | 4 | 3 | 1 | 4 | 4 | 0 |
| HUMBOLDT | 108 | 108 | | 101 | 101 | | 101 | 85 | 16 |
| IMPERIAL | 114 | 114 | 0 | 127 | 127 | 0 | 127 | 127 | 0 |
| INYO | 7 | 7 | 0 | 2 | 2 | 0 | 2 | 2 | 0 |
| KERN | 698 | 679 | 19 | 534 | 515 | 19 | 534 | 534 | 0 |
| KINGS | 479 | 378 | 101 | 347 | 265 | 82 | 347 | 311 | 36 |
| LAKE | 61 | 61 | 101 | 49 | 49 | 02 | 49 | 49 | |
| LASSEN | | - | | - | | | - | | 0 |
| | 189 | 189 | 4 245 | 181 | 181 | 4.000 | 181 | 173 | 8 |
| LOS ANGELES | 1,887 | 672 | 1,215 | 1,306 | 0 | 1,306 | 1,306 | 993 | 313 |
| MADERA | 77 | 77 | | 76 | 76 | _ | 76 | 76 | 0 |
| MARIN | 245 | 244 | 1 | 254 | 254 | 0 | 254 | 254 | 0 |
| MARIPOSA | | | | | | | | | |
| MENDOCINO | 57 | 57 | 0 | 46 | 46 | 0 | 46 | 43 | 3 |
| MERCED | 70 | 70 | 0 | 69 | 66 | 3 | 69 | 68 | 1 |
| MODOC | 10 | 10 | | 5 | 5 | | 5 | 3 | 2 |
| MONO | 0 | 0 | 0 | 0 | 0 | 0 | 0 | 0 | 0 |
| MONTEREY | 371 | 371 | | 684 | 684 | | 684 | 342 | 342 |
| NAPA | 53 | 53 | | 51 | 51 | | 51 | 49 | 2 |
| NEVADA | 5 | 5 | 0 | 1 | 1 | 0 | 1 | 1 | 0 |
| ORANGE | 556 | 0 | 556 | 385 | 0 | 385 | 385 | 379 | 6 |
| PLACER | 67 | 67 | - | 53 | 53 | - | 53 | 49 | 4 |
| PLUMAS | 10 | 10 | 0 | 10 | 10 | 0 | 10 | 8 | 2 |
| RIVERSIDE | 693 | 570 | 123 | 580 | 480 | 100 | 580 | 98 | 482 |
| SACRAMENTO | 1,310 | 819 | 491 | 1,317 | 826 | 491 | 1,317 | 1,081 | 236 |
| SAN BENITO | 13 | 13 | _ | 17 | 17 | | 17 | 16 | 1 |
| SAN BERNARDINO | 630 | 630 | 0 | 679 | 679 | 0 | 679 | 550 | 129 |
| SAN DIEGO | 660 | 473 | 187 | 719 | 547 | 172 | 719 | 551 | 168 |
| SAN FRANCISCO | 366 | 241 | 125 | 252 | 138 | 114 | 252 | 198 | 54 |
| SAN JOAQUIN | 239 | 239 | _ | 218 | 218 | _ | 218 | 218 | 0 |
| SAN LUIS OBISPO | 152 | 41 | 111 | 117 | 25 | 92 | 117 | 117 | 0 |
| SAN MATEO | 6 | 0 | 6 | 0 | 0 | 0 | 0 | 0 | 0 |
| SANTA BARBARA | 0 | 0 | 0 | 0 | 0 | 0 | 0 | 0 | 0 |
| SANTA CLARA | 0 | 0 | _ | 0 | 0 | _ | 0 | 0 | 0 |
| SANTA CRUZ | 0 | 0 | _ | 0 | 0 | _ | 0 | 0 | 0 |
| SHASTA | 84 | 84 | 0 | 84 | 84 | 0 | 84 | 83 | 1 |
| SIERRA | - 04 | | | - | | _ | _ | _ | |
| SISKIYOU | 25 | 25 | | 28 | 28 | | 28 | 28 | |
| SOLANO | 275 | 275 | 0 | 181 | 164 | 17 | 181 | 16 | 165 |

Habeas Corpus—Criminal and Other Filings and Dispositions by County Fiscal Year 2006–07

| | | Filings | | | Dispositions | | Stage of | Stage of Case at Disposition | | |
|------------|--------|----------|-------|--------|--------------|-------|----------|------------------------------|---------|--|
| | | | | | | | | Before | After | |
| COUNTY | Total | Criminal | Other | Total | Criminal | Other | Total | Hearing | Hearing | |
| | (A) | (B) | (C) | (D) | (E) | (F) | (G) | (H) | (1) | |
| STATEWIDE | 11,776 | 8,232 | 3,544 | 10,258 | 7,173 | 3,085 | 10,258 | 8,199 | 2,059 | |
| SONOMA | 73 | 73 | _ | 38 | 38 | _ | 38 | 38 | 0 | |
| STANISLAUS | 1 | 1 | _ | 1 | 1 | _ | 1 | 0 | 1 | |
| SUTTER | 23 | 23 | 0 | 21 | 21 | 0 | 21 | 21 | 0 | |
| TEHAMA | 20 | 20 | 0 | 20 | 20 | 0 | 20 | 20 | 0 | |
| TRINITY | _ | _ | _ | _ | _ | _ | _ | _ | _ | |
| TULARE | 127 | 127 | 0 | 119 | 119 | 0 | 119 | 119 | 0 | |
| TUOLUMNE | 75 | 75 | _ | 77 | 77 | _ | 77 | 76 | 1 | |
| VENTURA | 46 | 0 | 46 | 46 | 0 | 46 | 46 | 31 | 15 | |
| YOLO | 30 | 2 | 28 | 1 | 1 | 0 | 1 | 1 | 0 | |
| YUBA | 37 | 37 | 0 | 36 | 36 | 0 | 36 | 35 | 1 | |

Column Key:

(C) and (F) These columns include mental health and other noncriminal habeas corpus reported by non-JBSIS courts.

Notes:

0 or — The court reported that no cases occurred or the court did not submit a report in this category.

| | | Judicial Positio | ns as of June | 30, 2007 | | Judicial |
|-----------------|---------|------------------|---------------|---------------------------|----------|-------------|
| | | | | rdinate Judicial Officers | S | Position |
| COUNTY | Total | Judges | Total | Commissioners | Referees | Equivalents |
| | (A) | (B) | (C) | (D) | (E) | (F) |
| STATEWIDE | 1,972.0 | 1,548.0 | 424.0 | 396.8 | 27.3 | 2,186.7 |
| ALAMEDA | 85.0 | 69.0 | 16.0 | 16.0 | | 94.0 |
| ALPINE | 2.3 | 2.0 | 0.3 | 0.3 | | 2.0 |
| AMADOR | 2.3 | 2.0 | 0.3 | 0.3 | | 3.2 |
| BUTTE | 13.0 | 11.0 | 2.0 | 2.0 | | 14.6 |
| CALAVERAS | 2.3 | 2.0 | 0.3 | 0.3 | | 3.4 |
| COLUSA | 2.3 | 2.0 | 0.3 | 0.3 | | 2.4 |
| CONTRA COSTA | 46.0 | 34.0 | 12.0 | 12.0 | | 50.8 |
| DEL NORTE | 2.8 | 2.0 | 0.8 | 0.8 | | 3.3 |
| EL DORADO | 9.0 | 6.0 | 3.0 | 3.0 | | 10.2 |
| FRESNO | 49.0 | 40.0 | 9.0 | 9.0 | | 53.1 |
| GLENN | 2.3 | 2.0 | 0.3 | 0.3 | | 2.5 |
| HUMBOLDT | 8.0 | 7.0 | 1.0 | 1.0 | | 9.0 |
| IMPERIAL | 11.4 | 9.0 | 2.4 | 1.4 | 1.0 | 11.9 |
| INYO | 2.3 | 2.0 | 0.3 | 0.3 | 1.0 | 2.9 |
| KERN | 43.0 | 35.0 | 8.0 | 7.0 | 1.0 | 43.4 |
| KINGS | 8.5 | 7.0 | 1.5 | 1.5 | 1.0 | 9.7 |
| LAKE | 4.8 | 4.0 | 0.8 | 0.8 | | 5.6 |
| LASSEN | 2.3 | 2.0 | 0.3 | 0.3 | | 2.9 |
| LOS ANGELES | 585.3 | 431.0 | 154.3 | 140.0 | 14.3 | 637.9 |
| MADERA | 9.3 | 9.0 | 0.3 | 0.3 | 14.5 | 10.1 |
| MARIN | | | | | 0.5 | |
| MARIPOSA | 14.5 | 2.0 | 4.5 0.3 | 4.0 | 0.5 | 15.7 |
| MENDOCINO | | | 0.3 | 0.3 | | 2.6 9.4 |
| MERCED | 8.4 | 8.0 | - | - | | 13.2 |
| | 12.0 | 8.0 | 4.0 | 4.0 | | |
| MODOC | 2.3 | 2.0 | 0.3 | 0.3 | | 2.3 |
| MONO | 2.3 | 2.0 | 0.3 | 0.3 | | 2.4 |
| MONTEREY | 21.0 | 19.0 | 2.0 | 2.0 | | 21.4 |
| NAPA | 8.0 | 6.0 | 2.0 | 2.0 | | 9.1 |
| NEVADA | 7.6 | 6.0 | 1.6 | 1.6 | | 8.2 |
| ORANGE | 144.0 | 110.0 | 34.0 | 34.0 | 0.5 | 159.0 |
| PLACER | 14.5 | 10.0 | 4.5 | 4.0 | 0.5 | 17.7 |
| PLUMAS | 2.3 | 2.0 | 0.3 | 0.3 | | 2.5 |
| RIVERSIDE | 76.0 | 56.0 | 20.0 | 20.0 | | 92.3 |
| SACRAMENTO | 72.5 | 57.0 | 15.5 | 9.0 | 6.5 | 88.3 |
| SAN BENITO | 2.5 | 2.0 | 0.5 | 0.5 | | 2.9 |
| SAN BERNARDINO | 84.0 | 71.0 | 13.0 | 13.0 | | 94.1 |
| SAN DIEGO | 154.0 | 128.0 | 26.0 | 26.0 | | 169.4 |
| SAN FRANCISCO | 65.0 | 50.0 | 15.0 | 15.0 | | 71.1 |
| SAN JOAQUIN | 33.5 | 29.0 | 4.5 | 4.0 | 0.5 | 38.2 |
| SAN LUIS OBISPO | 15.0 | 11.0 | 4.0 | 4.0 | | 15.9 |
| SAN MATEO | 33.0 | 26.0 | 7.0 | 7.0 | | 36.3 |
| SANTA BARBARA | 24.0 | 19.0 | 5.0 | 5.0 | | 25.7 |
| SANTA CLARA | 89.0 | 79.0 | 10.0 | 10.0 | | 103.2 |
| SANTA CRUZ | 13.5 | 10.0 | 3.5 | 2.5 | 1.0 | 14.2 |
| SHASTA | 12.0 | 10.0 | 2.0 | 2.0 | | 13.7 |
| SIERRA | 2.3 | 2.0 | 0.3 | 0.3 | | 2.3 |
| SISKIYOU | 5.0 | 4.0 | 1.0 | 1.0 | | 5.7 |
| SOLANO | 23.0 | 17.0 | 6.0 | 6.0 | | 26.8 |

Authorized Judicial Positions and Judicial Position Equivalents by County Fiscal Year 2006–07

| | | Judicial P | ositions as of June | 30, 2007 | | Judicial |
|------------|---------|------------|---------------------|----------------------|----------|-------------|
| | | | Subo | rdinate Judicial Off | icers | Position |
| COUNTY | Total | Judges | Total | Commissioners | Referees | Equivalents |
| | (A) | (B) | (C) | (D) | (E) | (F) |
| STATEWIDE | 1,972.0 | 1,548.0 | 424.0 | 396.8 | 27.3 | 2,186.7 |
| SONOMA | 23.0 | 18.0 | 5.0 | 5.0 | | 26.9 |
| STANISLAUS | 24.0 | 20.0 | 4.0 | 4.0 | | 24.5 |
| SUTTER | 5.3 | 5.0 | 0.3 | 0.3 | | 5.4 |
| TEHAMA | 4.3 | 4.0 | 0.3 | 0.3 | | 4.8 |
| TRINITY | 2.3 | 2.0 | 0.3 | 0.3 | | 2.3 |
| TULARE | 23.0 | 18.0 | 5.0 | 4.0 | 1.0 | 24.5 |
| TUOLUMNE | 4.8 | 4.0 | 0.8 | 0.8 | | 5.1 |
| VENTURA | 33.0 | 29.0 | 4.0 | 4.0 | | 37.8 |
| YOLO | 12.4 | 9.0 | 3.4 | 2.4 | 1.0 | 13.0 |
| YUBA | 5.3 | 5.0 | 0.3 | 0.3 | | 6.1 |

Column Key:

Sum of *D* + *E*. Total may not match exactly because of rounding caused by fractional commissioner and referee positions.

Reflects authorized judicial positions adjusted for vacancies, assistance rendered by the court, and assistance received by the court from assigned judges, temporary judges, commissioners, and referees. (C) (F)

| | | | | | | | 2006–07 |
|-----------------|---------|-------------------|--------------|-----------------------------|------------|------------|-------------------------|
| COUNTY | | | | Days in Fiscal Year 2006–07 | | | Judicial |
| | | esources as of Ju | ine 30, 2007 | | Assistance | Assistance | Position Equivalents |
| | Judges | Commissioners | Referees | Vacancies | Received | Rendered | |
| | (A) | (B) | (C) | (D) | (E) | (F) | (G) |
| STATEWIDE | 1,548.0 | 396.8 | 27.3 | 5,724 | 59,327.58 | 146.00 | 2,186.7 |
| ALAMEDA | 69 | 16.0 | | 370.0 | 2614.0 | 0.0 | 94.0 |
| ALPINE | 2 | 0.3 | | 0.0 | 0.0 | 63.0 | 2.0 |
| AMADOR | 2 | 0.3 | | 0.0 | 215.0 | 0.0 | 3.2 |
| BUTTE | 11 | 2.0 | | 62.0 | 473.0 | 1.0 | 14.6 |
| CALAVERAS | 2 | 0.3 | | 0.0 | 277.0 | 0.0 | 3.4 |
| COLUSA | 2 | 0.3 | | 0.0 | 20.0 | 1.0 | 2.4 |
| CONTRA COSTA | 34 | 12.0 | | 36.0 | 1235.0 | 0.0 | 50.8 |
| DEL NORTE | 2 | 0.8 | | 0.0 | 121.0 | 0.0 | 3.3 |
| EL DORADO | 6 | 3.0 | | 0.0 | 290.0 | 0.0 | 10.2 |
| FRESNO | 40 | 9.0 | | 181.0 | 1203.6 | 0.0 | 53.1 |
| GLENN | 2 | 0.3 | | 0.0 | 41.0 | 0.0 | 2.5 |
| HUMBOLDT | 7 | 1.0 | | 0.0 | 237.0 | 0.0 | 9.0 |
| IMPERIAL | 9 | 1.4 | 1.0 | 0.0 | 132.0 | 0.0 | 11.9 |
| INYO | 2 | 0.3 | 1.0 | 0.0 | 160.0 | 3.0 | 2.9 |
| | | | 1.0 | | | | |
| KERN | 35 | 7.0 | 1.0 | 0.0 | 91.0 | 0.0 | 43.4 |
| KINGS | 7 | 1.5 | | 0.0 | 303.0 | | 9.7 |
| LAKE | 4 | 0.8 | | 0.0 | 206.0 | 1.0 | 5.6 |
| LASSEN | 2 | 0.3 | | 0.0 | 158.0 | | 2.9 |
| LOS ANGELES | 431 | 140.0 | 14.3 | 1273.0 | 14388.0 | 0.0 | 637.9 |
| MADERA | 9 | 0.3 | | 42.0 | 249.0 | 1.0 | 10.1 |
| MARIN | 10 | 4.0 | 0.5 | 0.0 | 289.0 | 0.0 | 15.7 |
| MARIPOSA | 2 | 0.3 | | 0.0 | 75.0 | 1.0 | 2.6 |
| MENDOCINO * | 8 | 0.4 | | 0.0 | 239.0 | 0.0 | 9.4 |
| MERCED | 8 | 4.0 | | 70.0 | 378.0 | 0.0 | 13.2 |
| MODOC | 2 | 0.3 | | 0.0 | 14.0 | 14.0 | 2.3 |
| MONO | 2 | 0.3 | | 0.0 | 31.0 | 0.0 | 2.4 |
| MONTEREY | 19 | 2.0 | | 202.0 | 290.0 | 0.0 | 21.4 |
| NAPA | 6 | 2.0 | | 46.0 | 321.0 | 0.0 | 9.1 |
| NEVADA | 6 | 1.6 | | 92.0 | 248.0 | 0.0 | 8.2 |
| ORANGE | 110 | 34.0 | | 113.0 | 3848.0 | 7.0 | 159.0 |
| PLACER | 10 | 4.0 | 0.5 | 0.0 | 800.0 | 0.0 | 17.7 |
| PLUMAS | 2 | 0.3 | | 0.0 | 53.0 | 1.0 | 2.5 |
| RIVERSIDE | 56 | 20.0 | | 305.0 | 4359.0 | 0.0 | 92.3 |
| SACRAMENTO | 57 | 9.0 | 6.5 | 89.0 | 4014.0 | 0.0 | 88.3 |
| SAN BENITO | 2 | 0.5 | | 0.0 | 94.0 | 0.0 | 2.9 |
| SAN BERNARDINO | 71 | 13.0 | | 416.0 | 2941.5 | 0.0 | 94.1 |
| SAN DIEGO | 128 | 26.0 | | 594.0 | 4423.0 | 0.0 | 169.4 |
| SAN FRANCISCO | 50 | 15.0 | | 37.0 | 1551.0 | 0.0 | 71.1 |
| SAN JOAQUIN | 29 | 4.0 | 0.5 | 21.0 | 1197.0 | 0.0 | 38.2 |
| SAN LUIS OBISPO | 11 | 4.0 | 0.0 | 23.0 | 252.0 | 0.0 | 15.9 |
| SAN MATEO | 26 | 7.0 | | 0.0 | 810.0 | 0.0 | 36.3 |
| SANTA BARBARA | 19 | 5.0 | | 155.0 | 582.0 | 0.0 | 25.7 |
| SANTA CLARA | 79 | 10.0 | | 676.0 | | | 103.2 |
| SANTA CRUZ | 10 | 2.5 | 1.0 | 238.0 | 4208.0 | | 103.2 |
| | | | 1.0 | | | | |
| SHASTA | 10 | 2.0 | | 21.0 | | | 13.7 |
| SIERRA | 2 | 0.3 | | 0.0 | 8.0 | | 2.3 |
| SISKIYOU | 4 | 1.0 | | 0.0 | | | 5.7 |
| SOLANO | 17 | 6.0 | | 80.0 | 1028.0 | | 26.8 |
| SONOMA | 18 | 5.0 | | 276.0 | | | 26.9 |
| STANISLAUS | 20 | 4.0 | | 225.0 | | - | 24.5 |
| SUTTER | 5 | 0.3 | | 0.0 | | | 5.4 |
| TEHAMA | 4 | 0.3 | | 0.0 | 114.0 | | 4.8 |
| TRINITY | 2 | 0.3 | | 0.0 | 15.0 | | 2.3 |
| TULARE | 18 | 4.0 | 1.0 | 21.0 | 385.0 | | 24.5 |
| TUOLUMNE | 4 | 0.8 | | 0.0 | | | 5.1 |
| VENTURA | 29 | 4.0 | | 26.0 | 1221.0 | | 37.8 |
| YOLO | 9 | 2.4 | 1.0 | 34.0 | | | 13.0 |
| YUBA | 5 | 0.3 | | 0.0 | 204.0 | 0.0 | 6.1 |

- Column Key:

 (D) Number of working days during the fiscal year that were not utilized because of an unfilled judge position.

 (E) Assistance received from assigned judges, temporary commissioners and referees, and attorneys acting as temporary judges. (D) (E)
- Assistance rendered to other trial courts or appellate courts.
- (F) (G) A + B + C + [(-D + E - F) / 249]. There were 249 available working days in fiscal year 2006–07.