2002 Annual Report

Court Statistics Report

Statewide Caseload Trends 1991–1992 Through 2000–2001

Judicial Council of California Administrative Office of the Courts

Court Statistics Report

Statewide Caseload Trends 1991–1992 Through 2000–2001

Judicial Council of California Administrative Office of the Courts 455 Golden Gate Avenue San Francisco, California 94102-3660 415-865-4200 Administrative Office of the Courts 455 Golden Gate Avenue San Francisco, California 94102-3660 415-865-7740 www.courtinfo.ca.gov/reference

William C. Vickrey, *Administrative Director of the Courts* Ronald G. Overholt, *Chief Deputy Director*

Judicial Statistics and Technical Support

Pat Yerian, Director, Information Services Division
Eileen Chadwick, Supervisor, Statistical Information Section
Carol Chappell, Business Systems Analyst
Mike Walsh, Education Specialist
Jennifer Chow, Research Analyst
Cecilia Ignacio, Staff Analyst
Nicole Rosa, Administrative Coordinator

Research and Planning

Richard Schauffler, *Manager, Center for Court Research, Innovation and Planning* Melissa Levitt, *Research Analyst*

Editing and Graphics

Carolyn McGovern, *Supervisor* Mary Nelson, *Copy Editor*

Office of Communications

James Carroll, *Manager* Ellen McCarthy, *Project Coordinator*

© 2002 by Administrative Office of the Courts. All rights reserved.

Contents

Executive Summary California Judicial Branch

| _ | | _ | _ |
|----|-------|------|-----|
| Su | preme | ; Co | urt |

| Table 1 | Summary of Filings and Dispositions |
|----------|---|
| Table 2 | Petition for Review Filings and Dispositions |
| Table 3 | Original Proceeding Filings and Dispositions |
| Table 4 | Attorney Disciplinary Proceedings Filed |
| Table 5 | Summary of Petitions for Review |
| Table 6 | Business Transacted |
| Table 7 | Miscellaneous Business Transacted |
| Table 8 | Capital Cases Not Meeting 90-Day Requirement for Certification for Completeness |
| Figure 1 | Filings |
| Figure 2 | Automatic Appeals Filed |

Courts of Appeal

| Table 1 | Performance Indicator Data |
|----------|--|
| Table 2 | Caseload Comparisons |
| Table 3 | Filings per Authorized Justice |
| Table 4 | Summary of Filings—Fiscal Years 1991–92 Through 2000–01 |
| Table 5 | Summary of Dispositions—Fiscal Years 1991–92 Through 2000–01 |
| Table 6 | Appeals Terminated by Written Opinion |
| Table 7 | Time to Filing of Opinion—Median Time (50th Percentile), in Days |
| Table 8 | Time to Filing of Opinion—90th Percentile Time, in Days |
| Table 9 | Percentage of Majority Opinions Published |
| Table 10 | Summary of Filings and Dispositions—Fiscal Years 1999–00 and 2000–01 |
| Table 11 | Summary of Filings—Fiscal Years 1999–00 and 2000–01 |
| Table 12 | Dispositions of Appeals |
| Table 13 | Dispositions of Original Proceedings |
| Table 14 | Opinions Written |
| Table 15 | Pending Appeals—Total and Fully Briefed |

Performance Indicators

| Figure 1 | Ratio of Pending Fully Briefed Appeals per 100 Appeals Disposed Of by Written |
|-----------|--|
| | Opinion |
| Figure 2 | Pending Fully Briefed Appeals per Authorized Justice |
| Figure 3 | Majority Opinions per Judge Equivalent—Appeals and Original Proceedings |
| Figure 4A | Time (in Days) From Notice of Appeal to Filing of Opinion for Civil Appeals |
| Figure 4B | Time (in Days) From Notice of Appeal to Filing of Opinion for Criminal Appeals |

| Figure 5 | Caseload Comparison per Authorized Justice |
|-----------|---|
| Figure 6 | Record of Appeal Filings in All Districts |
| Figure 7 | Original Proceeding Filings in All Districts |
| Figure 8 | Record of Appeal Filings in the First District |
| Figure 9 | Record of Appeal Filings in the Second District |
| Figure 10 | Record of Appeal Filings in the Third District |
| Figure 11 | Record of Appeal Filings in the Fourth District |
| Figure 12 | Record of Appeal Filings in the Fifth District |
| Figure 13 | Record of Appeal Filings in the Sixth District |

Superior Courts

| Toble 1 | Darfarmanaa Indiaatar Data |
|--------------|---|
| Table 1 | Performance Indicator Data |
| Table 2 | Filings per Judicial Position and Dispositions per Judicial Position Equivalent |
| Table 3 | Jury Trials by Type of Proceeding |
| Table 3a | Jury Trials by Type of Proceeding—Fiscal Year 2000–01 (by County) |
| Table 4 | Civil Filings and Dispositions |
| Table 4a | Civil Filings—Fiscal Year 2000-01 (by County) |
| Table 4a.fl | Family Law Filings by Case Type—Fiscal Year 2000–01 (by County) |
| Table 4b | Civil Dispositions by Case Type—Fiscal Year 2000–01 (by County) |
| Table 4b.fl | Family Law Dispositions by Case Type—Fiscal Year 2000–01 (by County) |
| Table 5 | Civil Dispositions |
| Table 5a | Total Civil Dispositions—Fiscal Year 2000–01 (by County) |
| Table 5b | Total General Civil Unlimited Dispositions—Fiscal Year 2000–01 (by County) |
| Table 5c | Motor Vehicle Personal Injury, Property Damage, and Wrongful Death |
| | Dispositions—Fiscal Year 2000–01 (by County) |
| Table 5d | Non-Motor Vehicle Personal Injury, Property Damage, and Wrongful Death |
| | Dispositions—Fiscal Year 2000–01 (by County) |
| Table 5e | Other Civil Complaint Dispositions—Fiscal Year 2000–01 (by County) |
| Table 5f | Probate and Guardianship Dispositions—Fiscal Year 2000-01 (by County) |
| Table 5g | Family Law Dispositions—Fiscal Year 2000–01 (by County) |
| Table 5g.fl1 | Dissolution of Marriage Dispositions—Fiscal Year 2000–01 (by County) |
| Table 5g.fl2 | Legal Separation Dispositions—Fiscal Year 2000–01 (by County) |
| Table 5g.fl3 | Nullity of Marriage Dispositions—Fiscal Year 2000–01 (by County) |
| Table 5h | Other Civil Petition Dispositions—Fiscal Year 2000–01 (by County) |
| Table 5i | Limited Civil Dispositions—Fiscal Year 2000–01 (by County) |
| Table 5j | Small Claims Dispositions—Fiscal Year 2000–01 (by County) |
| Table 6 | Civil Case Processing Time |
| Table 6a | Civil Case Processing Time—Fiscal Year 2000–01 (by County) |
| Table 7 | Criminal Filings and Dispositions |

| Table 7a | Criminal Filings—Fiscal Year 2000–01 (by County) |
|----------------------------------|---|
| Table 7b | Criminal Dispositions—Fiscal Year 2000–01 (by County) |
| Table 8 | Felony Dispositions |
| Table 8a | Felony Dispositions by Stage of Case at Disposition—Fiscal Year 2000–01 (by County) |
| Table 8b | Felony Dispositions by Outcome—Fiscal Year 2000–01 (by County) |
| Table 9 | Felony Results At or Before Preliminary Hearing |
| Table 9a | Felony Preliminary Hearings—Fiscal Year 2000–01 (by County) |
| Table 9b | Felony Results At or Before Preliminary Hearing—Fiscal Year 2000–01 (by County) |
| Table 10 | Misdemeanor and Infraction Dispositions |
| Table 10a | Group A Misdemeanor Dispositions—Fiscal Year 2000–01 (by County) |
| Table 10b | Group B Misdemeanor Dispositions—Fiscal Year 2000–01 (by County) |
| Table 10c | Nontraffic Infraction Dispositions—Fiscal Year 2000–01 (by County) |
| Table 10d | Group C Misdemeanor Dispositions—Fiscal Year 2000–01 (by County) |
| Table 10e | Group D Misdemeanor Dispositions—Fiscal Year 2000–01 (by County) |
| Table 10f | Traffic Infraction Dispositions—Fiscal Year 2000–01 (by County) |
| Table 11 | Criminal Case Processing Time |
| Table 11a | Criminal Case Processing Time—Fiscal Year 2000–01 (by County) |
| Table 12 | Juvenile, Mental Health, Appeal, and Habeas Corpus Filings and Dispositions— Fiscal Years 1991–92 Through 2000–01 |
| Table 12a | Juvenile Delinquency Filings and Dispositions—Fiscal Year 2000–01 (by County) |
| Table 12b | Juvenile Dependency Filings and Dispositions—Fiscal Year 2000–01 (by County) |
| Table 12c | Appellate Division Appeal, Mental Health, and Criminal Habeas Corpus Filings— Fiscal Year 2000–01 (by County) |
| Table 13 | Juvenile, Mental Health, Appeal, and Habeas Corpus Dispositions—Fiscal Year 2000–01 |
| Table 13a | Appellate Division Civil Appeal Dispositions—Fiscal Year 2000–01 (by County) |
| Table 13b | Appellate Division Criminal Appeal Dispositions—Fiscal Year 2000–01 (by County) |
| Table 13c | Criminal Habeas Corpus Dispositions—Fiscal Year 2000–01 (by County) |
| Table 14 | Authorized Judicial Positions and Judicial Position Equivalents |
| Table 14a | Authorized Judicial Positions and Judicial Position Equivalents—Fiscal Year 2000–01 (by County) |
| Table 14b | Judicial Position Equivalents—Fiscal Year 2000–01 (by County) |
| Figure 1 Figure 2 Figure 3 | Total Filings per Judicial Position and Dispositions per Judicial Position Equivalent Total Filings and Dispositions General Civil Unlimited Filings and Dispositions |
| J | |

Figure 4 Figure 5

Figure 6

Family Law Filings and Dispositions

Probate and Guardianship Filings and Dispositions

Other Civil Petition Filings and Dispositions

| Figure 7 | Limited Civil Filings and Dispositions |
|-----------|---|
| Figure 8 | Small Claims Filings and Dispositions |
| Figure 9 | Felony Filings and Dispositions |
| Figure 10 | Nontraffic Misdemeanor Filings and Dispositions |
| Figure 11 | Traffic Misdemeanor Filings and Dispositions |
| Figure 12 | Traffic Infraction Filings and Dispositions |
| Figure 13 | Juvenile Delinquency Filings and Dispositions |
| Figure 14 | Juvenile Dependency Filings and Dispositions |
| Figure 15 | Mental Health Filings and Dispositions |
| Figure 16 | Appeal Filings and Dispositions |

Judicial Assistance

Figure 1 Days of Assistance Rendered by Judge Source

 Table 1
 Assistance Received and Rendered by Type of Court

Appendixes

Appendix A Courts With Incomplete Data

Appendix B Supreme Court Glossary

Appendix C Courts of Appeal Glossary

Appendix D Trial Courts Glossary

Executive Summary

The 2002 Judicial Council Court Statistics Report is published on the California Courts Web site by the Administrative Office of the Courts (AOC) to facilitate access to and enhance the usability of state court workload data. The report contains 10-year statewide trend data as well as fiscal year 2000–2001 data for individual counties. (With a few exceptions, this binder contains only statewide data. The online version contains both statewide and individual county data.)

The statistical report is a companion to the 2002 Judicial Council Annual Report, which summarizes programs to improve public access, fairness, and court administration. It was published in March 2002.

The *Court Statistics Report* and the *Judicial Council Annual Report* are available at **www.courtinfo.ca.gov/reference/1_annualreports.htm/.** Printed copies can be obtained by writing to pubinfo@jud.ca.gov or by calling the California Courts Infoline at **800-900-5980**.

The 2002 Judicial Council Court Statistics Report is prepared pursuant to the provisions of section 6 of article VI of the California Constitution, which requires the Judicial Council to survey the condition of business in state courts and to report and make recommendations to the Governor and Legislature.

Principal Findings

Court filing and disposition data represent key measures of court workload, but other factors also must be considered. For example, the filing of a complex case may result in numerous court appearances and actions, while a simple case may be resolved in a single appearance of a few minutes. Yet both types of cases are counted as filings and thus appear equal statistically in terms of their impacts on the court. Examples of complex, high-workload cases include felonies, personal injury lawsuits, and family relations matters such as custody and juvenile delinquency cases.

Following are summaries of the principal findings for the Supreme Court, Courts of Appeal, superior courts, and judicial assignments.

Supreme Court

- Total filings fell from 9,071 in 1999–2000 to 8,891 in 2000–2001, a 2 percent decrease and within the range seen in the late 1990s.
- Total dispositions increased by 2 percent, from 8,880 to 9,047.
- Eleven automatic appeals (death penalty cases) were disposed of in 2000–2001, slightly fewer than in 1999–2000. This number represents a decrease from the five-year average of 14.
- Filings of original proceedings decreased by 11 percent to late 1990s levels, falling from 3,114 in 1999–2000 to 2,779 in 2000–2001.
- The number of written opinions decreased in 2000–2001 to 103, close to its five-year average, from an all-time high of 124 the previous year.
- Habeas corpus filings rose dramatically from 157 in 1999–2000 to 190 in 2000–2001, a 21 percent increase.

Courts of Appeal

- A total of 23,382 records of appeal and original proceedings were filed in the Courts of Appeal in 2000–2001, a 7 percent drop from the previous year and a return to the levels of the early 1990s.
- Filings of records of appeal dropped from 16,143 in 1999–2000 to 14,728 in 2000–2001. Criminal record of appeal filings fell by 9 percent, and civil filings decreased by 11 percent. Juvenile filings held steady.
- Total filings of original proceedings remained relatively stable during 2000–2001, increasing by approximately 200 cases. Civil original proceedings declined by 8 percent, whereas criminal remained relatively stable, rising by only 10 cases. Juvenile filings rose by 3 percent.
- Total dispositions decreased by 3 percent from the previous year. Written opinions remained fairly stable, falling by approximately 4 percent, with a publication rate of 6 percent.

Superior Courts

- Superior court filings decreased to 8,112,446 in 2000–2001, a 5 percent drop from the year before.
- Dispositions decreased slightly to 7,703,788 in 2000–2001, approximately 325,000 fewer than in 1999–2000.
- Civil case filings fell slightly, by 1.3 percent, from 1999–2000 levels.
- Personal injury, property damage, and wrongful death filings increased by almost 9 percent, from 71,141 in 1999–2000 to 77,205 in 2000–2001.
- Domestic-related filings (family law, juvenile dependency, and other civil petitions) decreased by 4 percent, from 512,849 in 1999–2000 to 490,864 in 2000–2001. The decrease is largely driven by a 31 percent decline in "other" civil petitions from a high of 433,416 in 1995–1996.
- Filings in juvenile delinquency cases dropped slightly over the last fiscal year, from 93,649 to 92,536.
- Criminal case filings fell by approximately 6 percent in 2000–2001, from 6,846,062 to 6,459,351.
- "Other" civil complaints rose in the past year, from 128,115 in 1999–2000 to 130,792 in 2000–2001. Over the past five years, "other" civil complaint filings have risen by 13 percent.
- Jury trials declined by 10 percent, from 14,663 to 13,173, in 2000–2001. Specifically, felony jury trials decreased by 10 percent during that same period, while misdemeanor jury trials rose by 3 percent and civil petition jury trials rose by nearly 58 percent.
- Civil case processing time continued to decrease in the past year. Sixty-four percent of general civil unlimited cases, as well as 85 percent of limited civil cases, in fiscal year 2000–2001 were disposed of within one year.
- Criminal case processing time remained steady over the past year, with 92 percent of all felonies being disposed of in less than 12 months.

Judicial Assignments

- In 2000–2001, a total of 24,319 days of judicial assistance were provided by retired judges, Court of Appeal justices, and trial court judges, a 7 percent decrease from the previous fiscal year.
- Ninety-seven percent of the judicial assistance came from retired judges.
- Approximately 97 percent of judicial assistance was received by the superior courts. The remaining 3 percent went to the Courts of Appeal.

¹Trial Courts Table 4 columns *F* and *H* and Table 12 column *D*.

California Judicial Branch

THE COURTS

CALIFORNIA SUPREME COURT

- ♦ Hears oral arguments in San Francisco, Los Angeles, and Sacramento;
- ◆ Has discretionary authority to review decisions of the Courts of Appeal and direct responsibility for automatic appeals after death penalty judgments (www.courtinfo.ca.gov/courts/supreme /about.htm/).

COURTS OF APPEAL

- ◆ Six districts, 19 divisions, 9 court locations;
- Review the majority of appealable orders or judgments from the superior courts (www.courtinfo.ca.gov/courts /courtsofappeal/about.htm/).

SUPERIOR COURTS

- ◆ Fifty-eight courts, one in each county, with from 1 to 55 branches;
- ◆ State and local laws define crimes, specify punishments (www.courtinfo .ca.gov/courts/trial/about.htm/).

BRANCH ADMINISTRATION AND POLICY

JUDICIAL COUNCIL OF CALIFORNIA

Administrative Office of the Courts

◆ The Judicial Council is the constitutionally created 27-member policymaking body of the California courts; its staff agency is the Administrative Office of the Courts (www.courtinfo.ca.gov/courtadmin/jc/).

BRANCH AGENCIES

COMMISSION ON JUDICIAL APPOINTMENTS

◆ Confirms gubernatorial appointments to the Supreme Court and appellate courts (www.courtinfo.ca.gov /courtadmin/otheragencies.htm/).

COMMISSION ON JUDICIAL PERFORMANCE

◆ Responsible for the censure, removal, retirement, or private admonishment of judges and commissioners. Decisions subject to review by the California Supreme Court (www.cjp.ca.gov/).

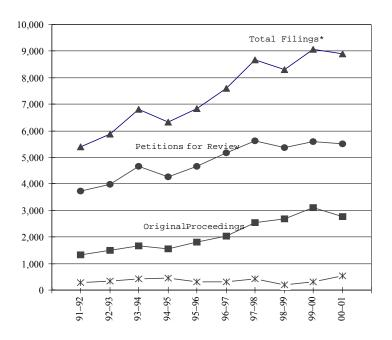
HABEAS CORPUS RESOURCE CENTER

◆ Handles state and federal habeas corpus proceedings; provides training and resources for private attorneys who take these cases (www .courtinfo.ca.gov/jobs /jobshcrc.htm/).

Supreme Court

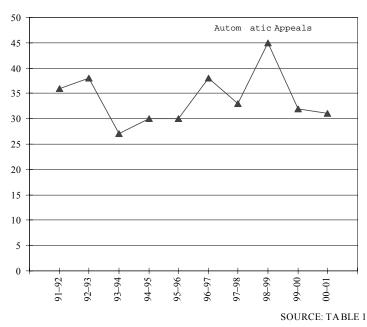


FIGURE 1—Filings Fiscal Years 1991–92 Through 2000–01



^{*} Includes automatic appeals, habeas corpus related to automatic appeals, petitions for review, original proceedings, and State Bar. Does not include all matters requiring Supreme Court action, such as requests for publication.

FIGURE 2—Automatic Appeals Filed Fiscal Years 1991-92 Through 2000-01



| Filings | | | | | | |
|-------------|-------|-----------|----------------|---------------|-------------|-----------|
| | | | Habeas related | | | |
| | | Automatic | to automatic | Petitions for | Original | State Bar |
| Fiscal year | Total | appeals | appeals | review | proceedings | matters |
| | (A) | (B) | (C) | (D) | (E) | (F) |
| 2000-01 | 8,891 | 31 | 25 | 5,508 | 2,779 | 548 |
| 1999-00 | 9,071 | 32 | 28 | 5,582 | 3,114 | 315 |
| 1998-99 | 8,310 | 45 | 25 | 5,357 | 2,688 | 195 |
| 1997-98 | 8,660 | 33 | 48 | 5,619 | 2,541 | 419 |
| 1996-97 | 7,601 | 38 | 44 | 5,163 | 2,047 | 309 |
| 1995-96 | 6,838 | 30 | 33 | 4,657 | 1,803 | 315 |
| 1994–95 | 6,329 | 30 | 29 | 4,254 | 1,564 | 452 |
| 1993-94 | 6,817 | 27 | 32 | 4,650 | 1,675 | 433 |
| 1992-93 | 5,887 | 38 | 39 | 3,976 | 1,491 | 343 |
| 1991-92 | 5,403 | 36 | 43 | 3,724 | 1,331 | 269 |

| Dispositions | | | | | | |
|--------------|-------|-----------|----------------|---------------|-------------|-----------|
| | | | Habeas related | | | |
| | | Automatic | to automatic | Petitions for | Original | State Bar |
| Fiscal year | Total | appeals | appeals | review | proceedings | matters |
| | (A) | (B) | (C) | (D) | (E) | (F) |
| 2000-01 | 9,047 | 11 | 27 | 5,772 | 2,645 | 592 |
| 1999-00 | 8,880 | 12 | 19 | 5,473 | 3,116 | 260 |
| 1998–99 | 8,608 | 9 | 36 | 5,487 | 2,793 | 283 |
| 1997–98 | 8,235 | 16 | 35 | 5,611 | 2,180 | 393 |
| 1996–97 | 7,419 | 13 | 22 | 5,076 | 1,987 | 321 |
| 1995–96 | 6,538 | 14 | 36 | 4,587 | 1,566 | 335 |
| 1994–95 | 6,564 | 10 | 19 | 4,337 | 1,669 | 529 |
| 1993-94 | 6,844 | 18 | 43 | 4,652 | 1,653 | 478 |
| 1992–93 | 5,828 | 25 | 28 | 3,979 | 1,408 | 388 |
| 1991–92 | 5,466 | 26 | 36 | 3,711 | 1,358 | 335 |

- (A) Sum of B through F.
- (B) Death penalty cases.
- (C) Includes petitions filed both before the court has issued an opinion in the related automatic appeal and after affirmance.
- (D) Includes appeals and writs from the Court of Appeal. Detailed breakout is shown in Table 2.
- (E) Petitions for writs filed in the court's original jurisdiction. Detailed breakout is shown in Table 3.
- (*F*) Filings include State Bar Court recommendations for disciplinary action and reports of attorneys' criminal convictions as well as the admissions of attorneys, requests for rule proposals, and other administrative matters relating to the State Bar. Detailed breakout is shown in Table 4.

| Filings | | | | | | | | |
|-------------|-------|-------|--------------|-------|----------|---------|--------|-------|
| | Grand | | Civil | | Criminal | | | |
| Fiscal year | total | Total | Appeals | Writs | Total | Appeals | Habeas | Other |
| | (A) | (B) | (<i>C</i>) | (D) | (E) | (F) | (G) | (H) |
| 2000-01 | 5,508 | 1,671 | 1,210 | 461 | 3,837 | 3,384 | 190 | 263 |
| 1999-00 | 5,582 | 1,859 | 1,332 | 527 | 3,723 | 3,364 | 157 | 202 |
| 1998-99 | 5,357 | 1,794 | 1,265 | 529 | 3,563 | 3,190 | 176 | 197 |
| 1997–98 | 5,619 | 1,903 | 1,345 | 558 | 3,716 | 3,260 | 233 | 223 |
| 1996–97 | 5,163 | 1,898 | 1,348 | 550 | 3,265 | 2,871 | 183 | 211 |
| 1995–96 | 4,657 | 1,782 | 1,247 | 535 | 2,875 | 2,487 | 148 | 240 |
| 1994–95 | 4,254 | 1,724 | 1,209 | 515 | 2,530 | 2,132 | 141 | 257 |
| 1993–94 | 4,650 | 1,819 | 1,264 | 555 | 2,831 | 2,449 | 129 | 253 |
| 1992–93 | 3,976 | 1,831 | 1,263 | 568 | 2,145 | 1,726 | 126 | 293 |
| 1991–92 | 3,724 | 1,801 | 1,276 | 525 | 1,923 | 1,499 | 154 | 270 |

| Dispositions | | | , | , | | | | |
|--------------|-------|-------|--------------|-------|----------|---------|--------|-------|
| | Grand | Civil | | | Criminal | | | |
| Fiscal year | total | Total | Appeals | Writs | Total | Appeals | Habeas | Other |
| | (A) | (B) | (<i>C</i>) | (D) | (E) | (F) | (G) | (H) |
| 2000-01 | 5,772 | 1,800 | 1,309 | 491 | 3,972 | 3,509 | 196 | 267 |
| 1999-00 | 5,473 | 1,802 | 1,297 | 505 | 3,671 | 3,302 | 171 | 198 |
| 1998–99 | 5,487 | 1,877 | 1,307 | 570 | 3,610 | 3,231 | 178 | 201 |
| 1997–98 | 5,611 | 1,947 | 1,378 | 569 | 3,664 | 3,205 | 231 | 228 |
| 1996–97 | 5,076 | 1,900 | 1,327 | 573 | 3,176 | 2,786 | 168 | 222 |
| 1995–96 | 4,587 | 1,799 | 1,256 | 543 | 2,788 | 2,397 | 152 | 239 |
| 1994–95 | 4,337 | 1,785 | 1,268 | 517 | 2,552 | 2,157 | 139 | 256 |
| 1993–94 | 4,652 | 1,866 | 1,286 | 580 | 2,786 | 2,392 | 128 | 266 |
| 1992–93 | 3,979 | 1,860 | 1,276 | 584 | 2,119 | 1,703 | 124 | 292 |
| 1991–92 | 3,711 | 1,816 | 1,279 | 537 | 1,895 | 1,453 | 150 | 292 |

- (A) B+E.
- (B) C+D.
- (C) Cases in which the Court of Appeal case was a civil appeal.
- (D) Cases in which the Court of Appeal case was a civil original proceeding.
- (E) Sum of F through H.
- (F) Cases in which the Court of Appeal case was a criminal appeal. The numbers of filings and dispositions for 1993–94 and 1994–95 were due in part to 444 filings in 1993–94 and 250 filings in 1994–95 resulting from petitions filed pending the decision of the U.S. Supreme Court in *Victor v. Nebraska* (1994) 511 U.S. 1, affirming *People v. Sandoval* (1992) 4 Cal.4th 155.
- (G) Cases in which the Court of Appeal case was a petition for writ of habeas corpus.
- (H) Cases in which the Court of Appeal case was a criminal original proceeding.

Original Proceeding Filings and Dispositions Fiscal Years 1991-92 Through 2000-01

Supreme Court Table 3

| Filings | | | · | • | | | | |
|-------------|-------|-------|-----|-----|-------|----------|--------|-------|
| | Grand | , | Civ | ril | | Criminal | | |
| Fiscal year | total | Total | PUC | Bar | Other | Total | Habeas | Other |
| | (A) | (B) | (C) | (D) | (E) | (F) | (G) | (H) |
| 2000-01 | 2,779 | 167 | 0 | _ | 167 | 2,612 | 2,545 | 67 |
| 1999-00 | 3,114 | 332 | 0 | 179 | 153 | 2,782 | 2,687 | 95 |
| 1998-99 | 2,688 | 250 | 8 | 132 | 110 | 2,438 | 2,362 | 76 |
| 1997–98 | 2,541 | 317 | 2 | 183 | 132 | 2,224 | 2,152 | 72 |
| 1996–97 | 2,047 | 299 | 5 | 218 | 76 | 1,748 | 1,692 | 56 |
| 1995–96 | 1,803 | 399 | 3 | 193 | 203 | 1,404 | 1,349 | 55 |
| 1994–95 | 1,564 | 234 | 3 | 65 | 166 | 1,330 | 1,269 | 61 |
| 1993-94 | 1,675 | 306 | 2 | 131 | 173 | 1,369 | 1,332 | 37 |
| 1992-93 | 1,491 | 344 | 0 | 119 | 225 | 1,147 | 1,104 | 43 |
| 1991–92 | 1,331 | 297 | 9 | 163 | 125 | 1,034 | 970 | 64 |

| Dispositions | | | | | | | | |
|--------------|-------|-------|-----|-----|----------|-------|--------|-------|
| | Grand | | Ci | vil | Criminal | | | |
| Fiscal year | total | Total | PUC | Bar | Other | Total | Habeas | Other |
| | (A) | (B) | (C) | (D) | (E) | (F) | (G) | (H) |
| 2000-01 | 2,645 | 147 | 1 | I | 146 | 2,498 | 2,425 | 73 |
| 1999-00 | 3,116 | 317 | 0 | 164 | 153 | 2,799 | 2,708 | 91 |
| 1998-99 | 2,793 | 252 | 8 | 132 | 112 | 2,541 | 2,462 | 79 |
| 1997–98 | 2,180 | 297 | 3 | 184 | 110 | 1,883 | 1,824 | 59 |
| 1996-97 | 1,987 | 435 | 4 | 216 | 215 | 1,552 | 1,490 | 62 |
| 1995–96 | 1,566 | 335 | 3 | 185 | 147 | 1,231 | 1,179 | 52 |
| 1994–95 | 1,669 | 245 | 3 | 62 | 180 | 1,424 | 1,363 | 61 |
| 1993-94 | 1,653 | 274 | 2 | 137 | 135 | 1,379 | 1,345 | 34 |
| 1992-93 | 1,408 | 323 | 1 | 123 | 199 | 1,085 | 1,039 | 46 |
| 1991–92 | 1,358 | 258 | 10 | 143 | 105 | 1,100 | 1,032 | 68 |

- (A) B + F.
 (B) Sum of C through E.
 (C) Filings to appeal Public Utility Commission decisions.
- (D) Administrative State Bar matters. The majority of these cases are voluntary resignations from the bar from fiscal year 1991-92 through 1999-00.
- (E) Beginning with fiscal year 2000–01, a detailed breakout for State Bar matters is shown in Table 4.
- (G) Petitions for writs of habeas corpus filed in the Supreme Court's original jurisdiction, not including filings related to automatic appeals.

Attorney Disciplinary Proceedings Filed Fiscal Years 1991–92 Through 2000–01

| Attorney Disciplinary | | | | | | | | | |
|---|---------|---------|---------|---------|---------|---------|---------|---------|---------|
| Proceedings Filed | 1991–92 | 1992–93 | 1993–94 | 1994–95 | 1995–96 | 1996–97 | 1997–98 | 1998–99 | 1999-00 |
| (A) Total | 269 | 343 | 433 | 452 | 315 | 309 | 419 | 195 | 315 |
| (B) Record of conviction of crime filed—referred to State Bar for determination whether offenses involved moral turpitude | 0 | 2 | | 0 | 0 | 0 | 0 | 0 | 0 |
| (C) State Bar recommendations of suspension or probation | 231 | 256 | 313 | | 245 | | 342 | 153 | 236 |
| (D) State Bar recommendations of disbarment | 15 | 28 | 49 | 50 | 62 | 57 | 71 | 38 | 69 |
| (E) State Bar filings without specific recommendation | 0 | 2 | 2 | 0 | 4 | 4 | 2 | 3 | 2 |
| (F) Resignations while disciplinary proceedings pending | 18 | 48 | 60 | 94 | 2 | 4 | 3 | 1 | 7 |
| (G) Petitions for reinstatement | 5 | 6 | 7 | 5 | 2 | 2 | 1 | 0 | 1 |

| State Bar Matters Filed | 2000-01 |
|-----------------------------|---------|
| | |
| (a) Total | 548 |
| (1) State Bar—Admission | 3 |
| (2) State Bar—Discipline | 322 |
| (3) State Bar—Other | 2 |
| (4) State Bar—Reinstatement | 5 |
| (5) State Bar—Resignation | 215 |
| (6) Rule Proposal | 1 |

Row Key:

- (A) Sum of B through G. Accusations seeking independent review by the Supreme Court without prior recommendation are not included. Accusations are now filed as civil original proceedings.
- (B) These cases have not come directly to the Supreme Court since fiscal year 1990–91. They are now treated similarly to other disciplinary filings in that initial review is performed by the State Bar Court. Therefore, most cases that would have appeared in this category are now included in the categories below.
- (E) Or recommendations not noted on docket.
- (a) Sum of rows 1 through 6. Filings include State Bar Court recommendations for disciplinary action and reports of attorneys' criminal convictions as well as the admissions of attorneys, requests for rule proposals, and other administrative matters relating to the State Bar.

Summary of Petitions for Review Fiscal Year 2000-01

Supreme Court Table 5

| | | | - | | | - | |
|-----------------------------------|-------|-------|---------|----------------|------------------|--------|------------|
| | | | Acti | ons taken on p | etitions for re- | view | |
| | | | | Granted | Granted and | | Percentage |
| | Filed | Total | Granted | and held | transferred | Denied | granted |
| | (A) | (B) | (C) | (D) | (E) | (F) | (G) |
| | | | | | | | |
| Total | 5,508 | 5,516 | 85 | 63 | 42 | 5,326 | 3% |
| | | | | | | | |
| Total civil | 1,671 | 1,662 | 42 | 22 | 19 | 1,579 | 5% |
| Civil appeals | 1,210 | 1,210 | 32 | 20 | 6 | 1,152 | 5% |
| Civil writs | 461 | 452 | 10 | 2 | 13 | 427 | 6% |
| | | | | | | | |
| Total criminal | 3,837 | 3,854 | 43 | 41 | 23 | 3,747 | 3% |
| Criminal appeals | 3,384 | 3,433 | 38 | 37 | 9 | 3,349 | 2% |
| Criminal writs (excluding habeas) | 190 | 241 | 5 | 3 | 7 | 226 | 6% |
| Habeas | 263 | 180 | 0 | 1 | 7 | 172 | 4% |

- Column Key:
 (A) From Table 2.
 (B) Sum of C through F.
 (G) (C + D + E)/B

Table 6

Fiscal Years 1991-92 Through 2000-01

| | | | | | | | | Original |
|-------------|----------|---------|----------|----------------|------------------|---------|-------------|-------------|
| | | | | | | | Alternative | proceedings |
| | | | Peti | tions for revi | iew ^a | | writs or | disposed of |
| | Written | | Granted | orders to | without | | | |
| Fiscal year | opinions | Granted | and held | transferred | Denied | granted | show cause | opinion |
| | (A) | (B) | (C) | (D) | (E) | (F) | (G) | (H) |
| 2000-01 | 103 | 83 | 63 | 38 | 5,257 | 3% | 9 | 2,640 |
| 1999-00 | 124 | 84 | 92 | 32 | 5,248 | 4% | 7 | 3,104 |
| 1998-99 | 88 | 98 | 98 | 25 | 5,197 | 4% | 4 | 2,793 |
| 1997–98 | 97 | 97 | 89 | 25 | 5,444 | 4% | 4 | 2,180 |
| 1996-97 | 82 | 111 | 76 | 35 | 4,854 | 4% | 7 | 1,986 |
| 1995-96 | 102 | 77 | 94 | 42 | 4,318 | 5% | 4 | 1,559 |
| 1994–95 | 97 | 97 | 51 | 31 | 4,014 | 4% | 3 | 1,667 |
| 1993-94 | 99 | 97 | 109 | 25 | 4,401 | 5% | 12 | 1,651 |
| 1992-93 | 102 | 84 | 80 | 52 | 3,814 | 5% | 13 | 1,215 |
| 1991-92 | 89 | 99 | 56 | 24 | 3,467 | 5% | 11 | 1,204 |

Note:

Column Key: (F) (B + C + D)/(B + C + D + E)

⁽H) Original proceedings disposed of without an alternative writ or order to show cause. Includes administrative transfers to the Court of Appeal.

^a The Supreme Court's exercise of its discretion to grant or deny petitions for review constitutes a significant part of its workload.

| | Motions | | | Routine and | Executive |
|-------------|-----------|---------|--------|---------------|--------------|
| | denied or | Rehea | arings | miscellaneous | clemency |
| Fiscal year | granted | Granted | Denied | orders | applications |
| | (A) | (B) | (C) | (D) | (E) |
| 2000-01 | 90 | 3 | 42 | 6,344 | 0 |
| 1999-00 | 81 | 2 | 39 | 6,012 | 0 |
| 1998-99 | 75 | 1 | 36 | 5,846 | 0 |
| 1997–98 | 69 | 1 | 34 | 5,439 | 0 |
| 1996-97 | 60 | 0 | 29 | 5,140 | 0 |
| 1995-96 | 59 | 1 | 38 | 4,583 | 0 |
| 1994–95 | 30 | 0 | 42 | 5,006 | 0 |
| 1993-94 | 50 | 1 | 40 | 4,199 | 0 |
| 1992–93 | 26 | 0 | 39 | 3,767 | 0 |
| 1991-92 | 46 | 0 | 34 | 3,699 | 0 |

(A) Excludes granted motions to dismiss that are reported under appeals.
 (E) See Cal. Const., art. V, § 8.

Fiscal Year 2000-01

The following cases did not meet the time limit for certification of the record for completeness under Penal Code section 190.8(d).

| County | Supreme Court case number | Name | Superior court case number | Sentence date |
|--------------|-------------------------------|---|---------------------------------|----------------------------------|
| Alameda | S090602 | Peoples, Louis | 135280 | 08/04/00 |
| Contra Costa | S089311 S093756 | Henriquez, Christopher Williams, Corey | 961902-4 961903-202 | 06/02/00 11/15/00 |
| Imperial | S092615 | Deen, Omar | CF-5338 | 10/05/00 |
| Kern | S089619 S089609 S099844 | Alvarez, Francisco Delgado, Anthony Ramirez, Juan | 68352A 99CM7335 SC076259A | 06/28/00 06/21/00 07/20/01 |
| Lake | S093235 | Johnson, Jerrold | CR 4797 | 11/09/00 |
| Los Angeles | S090499 S092410 | Livingston, David Nieves, Sandi | TA100812 PA030589 | 07/21/00 10/06/00 |
| Monterey | S094890 | Manibusan, Joseph | SM980198 | 01/24/01 |
| Orange | S092240 S089478 | Boyce, Kevin Mai, Hung | 97NF2316 96NF1961 | 09/29/00 06/23/00 |
| Sacramento | S093944 | Bertsch, John, and Hronis, Jeffery | 94F07295 | 12/19/00 |
| | S095868 | Daniels, David | 99F10432 | 02/28/01 |
| Sonoma | S093456 | Thomas, Alex | SCR-29622 | 11/29/00 |

The Supreme Court granted extensions of time in the following cases:

People v. Deen, S092615 (Imperial Co. Superior Court no. CF-5338)

The court granted the request of the superior court executive officer for an extension of time to complete the clerk's transcript because of illness of personnel responsible for the preparation of the record.

People v. Peoples, S090602 (Alameda Co. Superior Court no. 135280)

This case was a change of venue from San Joaquin County. The court granted the Superior Court of San Joaquin County court reporter's request for an extension of time to complete the reporter's transcript, which was over 21,000 pages long.

Courts of Appeal



FIGURE 1—Ratio of Pending Fully Briefed Appeals per 100 Appeals Disposed Of by Written Opinion For Appeals Pending as of June 30, 2001, and Disposed Of in Fiscal Year 2000–01

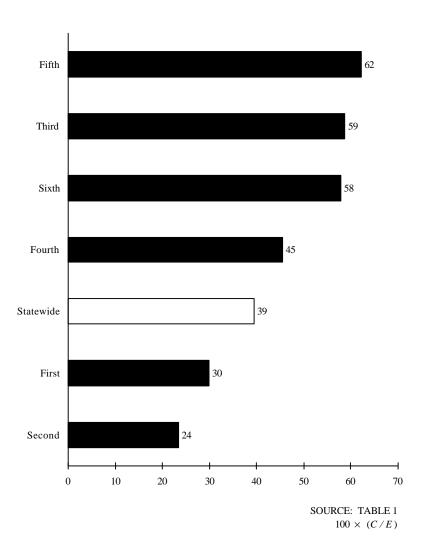


FIGURE 1

- The ratio of pending fully briefed appeals to appeals disposed of by written opinion is a measure of pending workload as well as judicial productivity. The ratio is an estimate of the time a court needs to dispose of pending fully briefed appeals. A ratio of 100 is equivalent to one year, 50 is equivalent to six months, and so forth. The estimate is based on the assumption that the court will decide the same number of appeals in 2001–02 as in 2000–01.
- The Second District had 24 fully briefed appeals per 100 appeals disposed of by opinions in 2000–01, the lowest ratio among the six appellate districts. Given the assumption just noted, it would take three months for the court to dispose of its pending fully briefed appeals.
- The Fifth District had 62 pending fully briefed appeals per 100 appeals disposed of by opinion, the highest ratio among the six appellate districts.
- The statewide average of pending fully briefed appeals per 100 appeals disposed of by opinion decreased from 44 in 1999–00 to 39 in 2000–01.

FIGURE 2

- The Fifth District reported the highest number of pending fully briefed appeals per authorized justice, 77.
- The First District reported the lowest number of pending fully briefed appeals per authorized justice, 27.

FIGURE 3

- "Judge equivalent" refers to the number of authorized justices—adjusted for judicial vacancies, assistance given to other courts, and judicial assistance received.
- The statewide average opinions per judge equivalent were 134 in 2000–01, compared to 147 in 1999–00.
- The Fifth District reported the highest rate, 149 opinions per judge equivalent—11 percent higher than the statewide average.
- The First District reported the lowest opinion rate, 106 per judge equivalent. However, the First District had the lowest number of pending fully briefed appeals per authorized justice. The lower disposition rate may reflect that fewer cases are available for the justices.
- Beyond an optimum number of opinions (not yet identified), high rates of disposition indicate overload and a need for additional judgeships.

FIGURE 2—Pending Fully Briefed Appeals per Authorized Justice As of June 30, 2001

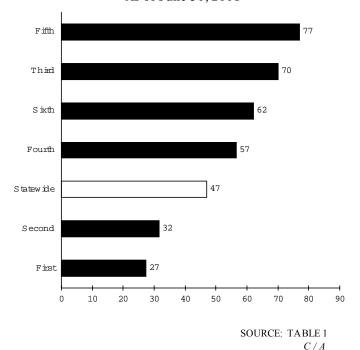
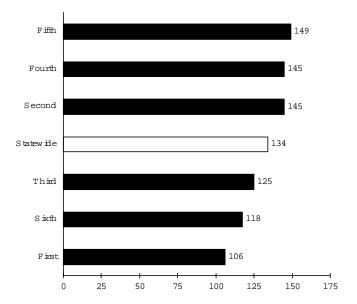


FIGURE 3—Majority Opinions per Judge Equivalent Appeals and Original Proceedings Fiscal Year 2000–01



SOURCE: TABLE 1 (F + G)/B

FIGURE 4A—Time (in Days) From Notice of Appeal to Filing of Opinion for Civil Appeals Median and 90th Percentile Fiscal Year 2000–01

FourthDist.Div.3 FourthDist.Div.1 1,196 FifthDist. ThirdDist. 532 483 SixthDist. FirstDist.Div.4 SecondDist.Div.4 SecondDist.Div.3 SecondDist.Div.1 472 SecondDist.Div.7 SecondDist.Div.2 716 FirstDist.Div.3 462 FourthDist.Div.2 SecondDist.Div.5 FirstDist.Div.2 FirstDist.Div.1 SecondDist.Div.6

SOURCES: TABLES 7, 8 column A

1 000

1 200

1 400

FIGURE 4B—Time (in Days) From Notice of Appeal to Filing of Opinion for Criminal Appeals Median and 90th Percentile Fiscal Year 2000–01

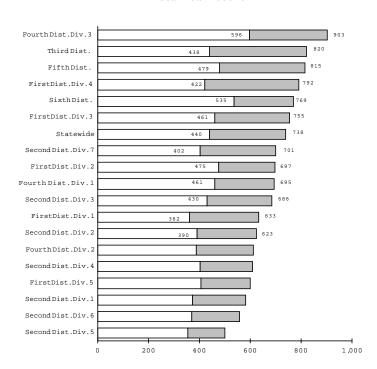
600

800

FirstDist.Div.5

200

400



SOURCES: TABLES 7, 8 column B

Courts of Appeal

FIGURE 4A

- The white portions of the bars represent the medians. The entire length of each bar (white and dark portions) represents the 90th percentile. "Median time" refers to the value at which half of the cases fall above and half below. The 90th percentile time is the value at which 10 percent of the cases fall above and 90 percent fall below.
- The statewide median time from appeal to filing of opinion for civil appeals was 483 days in 2000–01, compared to 489 days in 1999–00; the statewide 90th percentile time was 869 days in 2000–01, compared to 865 days in 1999–00.
- Division Three of the Fourth District reported 1,306 days, the longest 90th percentile time from notice of appeal to filing of opinion for civil appeals disposed of in 2000–01.
- Division Five of the First District had the shortest 90th percentile time from notice of appeal to opinion for civil appeals, 506 days.

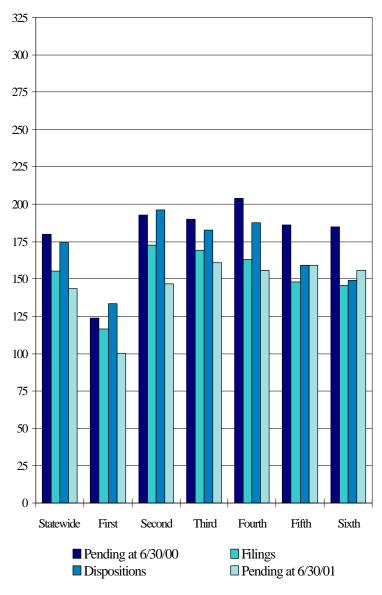
FIGURE 4B

- The statewide median time from appeal to filing of opinions for criminal appeals was 440 days in 2000–01, compared to 450 days in 1999–00; the statewide 90th percentile time was 738 days in 2000–01, compared to 724 days in 1999–00.
- Division Three of the Fourth District had the longest 90th percentile time from notice of appeal to filing of opinion for criminal appeals disposed of in 2000–01, 903 days.
- Division Five of the Second District had the shortest 90th percentile time for criminal appeals, 499 days.

| | | 1 | | | | 1 | |
|-----------|------------|-------------|---------------|---------------|-----------------|----------|--------------|
| | Number of | Full-time | Pending | Appeals | Appeals | Majority | opinions |
| | authorized | judge | fully briefed | becoming | disposed of by | | Original |
| District | justices | equivalents | appeals | fully briefed | written opinion | Appeals | proceedings |
| | (A) | (B) | (C) | (D) | (E) | (F) | (<i>G</i>) |
| 1 | | | | | | | |
| Statewide | 105 | 96.8 | 4,947 | 11,794 | 12,536 | 12,315 | 686 |
| | | | | | | | |
| First | 20 | 17.4 | 545 | 1,749 | 1,823 | 1,749 | 97 |
| Second | 32 | 31.3 | 1,010 | 4,087 | 4,294 | 4,271 | 271 |
| Third | 11 | 10.5 | 771 | 1,238 | 1,312 | 1,286 | 24 |
| Fourth | 25 | 22.3 | 1,416 | 2,877 | 3,116 | 3,058 | 167 |
| Fifth | 10 | 8.8 | 770 | 1,152 | 1,238 | 1,214 | 100 |
| Sixth | 7 | 6.5 | 435 | 691 | 753 | 737 | 27 |

- (A) Authorized justices as of June 30, 2001. Does not include assistance received through assignments or through the Senior Justice Program.
- (B) "Full-time judge equivalents" includes a court's regular number of judges, plus 60 percent of the time reported for judges assigned to the court (translated into full-time positions), minus the time reported for the assignments of the court's regular members to another court and for unfilled vacancies (translated into full-time positions).
- (C) Appeals argued, calendared, or ready as of June 30, 2001.
- (D) The total number of appeals that became fully briefed during fiscal year 2000–01.
- (E) Appeals disposed of by opinion during fiscal year 2000–01. Includes appeals filed prior to fiscal year 2000–01.
- (F) The number of written opinions that decided appeals. One opinion may have decided more than one appeal.
- (G) The number of written opinions that decided original proceedings. One opinion may have decided more than one case.

FIGURE 5—Caseload Comparison per Authorized Justice Fiscal Year 2000–01



SOURCE: TABLE 2

FIGURE 5

- This figure measures the courts' inventories of appeals per authorized justice by showing pending cases as of June 30, 2000; new filings; dispositions; and pending cases as of June 30, 2001.
- This figure shows comparisons of filings, dispositions, and pending cases among courts and the relationship of pending cases to filings and dispositions within individual courts.
- The Third District had the highest level of pending appeals per justice as of June 30, 2001—12 percent higher than the statewide average.
- The Second District had the highest levels of filings and dispositions per justice in 2000–01. Filings per justice were 11 percent higher than the statewide average. Dispositions per justice were 13 percent higher than the statewide average.
- The First District had the lowest levels of filings, dispositions, and pending appeals per justice.
- The statewide average of pending appeals per justice was 180 as of June 30, 2000, and 143 as of June 30, 2001—a decrease of 21 percent.

| | Pending | Notices | Total appeals | Pending | Number of |
|-----------|---------------|---------------|---------------|---------------|------------|
| | appeals | filed | disposed of | appeals | authorized |
| District | as of 6/30/00 | in FY 2000-01 | in FY 2000-01 | as of 6/30/01 | justices |
| | (A) | (B) | (C) | (D) | (E) |
| Statewide | 16,739 | 16,289 | 18,280 | 15,036 | 105 |
| First | 2,362 | 2,326 | 2,666 | 2,004 | 20 |
| Second | 5,400 | 5,531 | 6,272 | 4,693 | 32 |
| Third | 1,903 | 1,861 | 2,010 | 1,769 | 11 |
| Fourth | 4,288 | 4,070 | 4,698 | 3,891 | 25 |
| Fifth | 1,676 | 1,482 | 1,592 | 1,590 | 10 |
| Sixth | 1,110 | 1,019 | 1,042 | 1,089 | 7 |

- (A) Includes appeals for which the record has not been filed.
- (B) Includes appeals for which the record has not been filed.
- (D) Includes appeals for which the record has not been filed. Column D should equal A + B C. Discrepancies may be caused by data entry problems in any of the four data elements.
- (E) Authorized justices as of June 30, 2001.

FIGURE 6—Record of Appeal Filings in All Districts Fiscal Years 1991–92 Through 2000–01

FIGURE 7—Original Proceeding Filings in All Districts Fiscal Years 1991–92 Through 2000–01

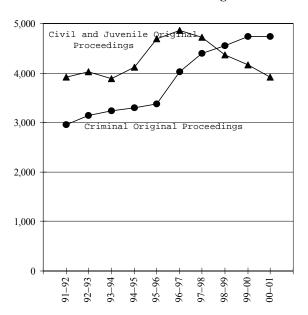


FIGURE 8—Record of Appeal Filings in the First District Fiscal Years 1991–92 Through 2000–01

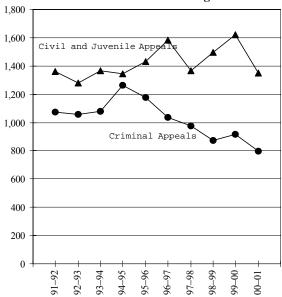


FIGURE 9—Record of Appeal Filings in the Second District Fiscal Years 1991–92 Through 2000–01

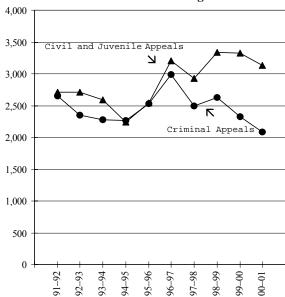


FIGURE 10—Record of Appeal Filings in the Third District

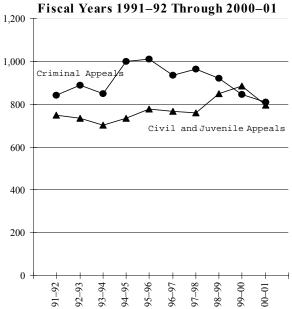


FIGURE 11—Record of Appeal Filings in the Fourth District Fiscal Years 1991–92 Through 2000–01

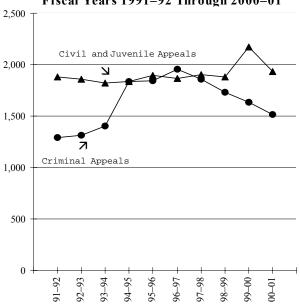


FIGURE 12—Record of Appeal Filings in the Fifth District

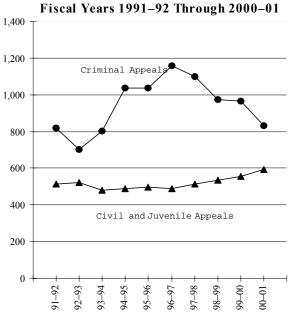
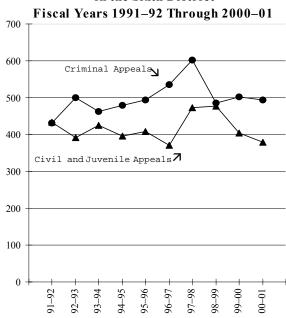


FIGURE 13—Record of Appeal Filings in the Sixth District



| | | Contested | d matters | Records | of appeal | Original p | roceedings |
|-------------|------------|-----------|------------|---------|------------|------------|------------|
| | | | Per | | Per | | Per |
| | Authorized | | authorized | | authorized | | authorized |
| Fiscal year | justices | Total | justice | Total | justice | Total | justice |
| | (A) | (B) | (C) | (D) | (E) | (F) | (G) |
| | | | | | | | |
| 2000-01 | 105 | 23,382 | 223 | 14,728 | 140 | 8,654 | 82 |
| 1999-00 | 93 | 25,038 | 269 | 16,143 | 174 | 8,895 | 96 |
| 1998–99 | 93 | 25,101 | 270 | 16,186 | 174 | 8,915 | 96 |
| 1997–98 | 93 | 25,047 | 269 | 15,931 | 171 | 9,116 | 98 |
| 1996-97 | 93 | 25,760 | 277 | 16,881 | 182 | 8,879 | 95 |
| 1995-96 | 88 | 23,710 | 269 | 15,641 | 178 | 8,069 | 92 |
| 1994-95 | 88 | 22,336 | 254 | 14,923 | 170 | 7,413 | 84 |
| 1993–94 | 88 | 21,386 | 243 | 14,267 | 162 | 7,119 | 81 |
| 1992-93 | 88 | 21,471 | 244 | 14,308 | 163 | 7,163 | 81 |
| 1991-92 | 88 | 21,628 | 246 | 14,763 | 168 | 6,865 | 78 |

Column Key: (B) D + F. "Total contested matters" means all appeals and original proceedings; it excludes motions to dismiss on clerk's certificate, rehearings, and miscellaneous orders, which do not significantly add to the court's workload.

⁽C) B/A.

⁽E) D/A.

⁽G) F/A.

| | Total | | | | | | | | |
|-------------|-----------|--------|--------------|-------------|----------|-------|------------|------------|----------|
| | contested | | Records of a | ppeal filed | | | Original p | roceedings | |
| Fiscal year | matters | Total | Civil | Criminal | Juvenile | Total | Civil | Criminal | Juvenile |
| | (A) | (B) | (C) | (D) | (E) | (F) | (G) | (H) | (I) |
| | | | | | | | | | |
| 2000-01 | 23,382 | 14,728 | 5,566 | 6,536 | 2,626 | 8,654 | 3,096 | 4,741 | 817 |
| 1999-00 | 25,038 | 16,143 | 6,272 | 7,185 | 2,686 | 8,895 | 3,374 | 4,731 | 790 |
| 1998-99 | 25,101 | 16,186 | 6,172 | 7,611 | 2,403 | 8,915 | 3,595 | 4,548 | 772 |
| 1997-98 | 25,047 | 15,931 | 5,858 | 7,993 | 2,080 | 9,116 | 4,006 | 4,399 | 711 |
| 1996-97 | 25,760 | 16,881 | 6,387 | 8,610 | 1,884 | 8,879 | 4,236 | 4,020 | 623 |
| 1995-96 | 23,710 | 15,641 | 5,628 | 8,087 | 1,926 | 8,069 | 4,012 | 3,379 | 678 |
| 1994–95 | 22,336 | 14,923 | 5,367 | 7,884 | 1,672 | 7,413 | 3,748 | 3,301 | 364 |
| 1993–94 | 21,386 | 14,267 | 5,786 | 6,873 | 1,608 | 7,119 | 3,717 | 3,231 | 171 |
| 1992–93 | 21,471 | 14,308 | 5,934 | 6,812 | 1,562 | 7,163 | 3,820 | 3,139 | 204 |
| 1991–92 | 21,628 | 14,763 | 5,962 | 7,114 | 1,687 | 6,865 | 3,705 | 2,955 | 205 |

| , | Notices of appeal filed | | | | | | | | |
|-------------|-------------------------|--------------|----------|----------|--|--|--|--|--|
| Fiscal year | Total | Civil | Criminal | Juvenile | | | | | |
| | (J) | (<i>K</i>) | (L) | (M) | | | | | |
| | | | | | | | | | |
| 2000-01 | 16,289 | 6,843 | 6,776 | 2,670 | | | | | |
| 1999-00 | 17,815 | 7,473 | 7,500 | 2,842 | | | | | |
| 1998-99 | 18,091 | 7,866 | 7,791 | 2,434 | | | | | |
| 1997–98 | 18,972 | 8,256 | 8,513 | 2,203 | | | | | |
| 1996-97 | 18,802 | 7,963 | 8,818 | 2,021 | | | | | |
| 1995–96 | 18,843 | 8,071 | 8,733 | 2,039 | | | | | |
| 1994-95 | 18,362 | 8,097 | 8,519 | 1,746 | | | | | |
| 1993-94 | 17,575 | 8,550 | 7,317 | 1,708 | | | | | |
| 1992-93 | 17,032 | 8,271 | 7,195 | 1,566 | | | | | |
| 1991-92 | 17,457 | 8,454 | 7,250 | 1,753 | | | | | |

Column Key: (A) B + F. "Total contested matters" means all appeals and original proceedings; it excludes motions to dismiss on clerk's certificate, rehearings, and miscellaneous orders, which do not significantly add to the court's workload.

⁽B) Sum of *C* through *E*.

Sum of *G* through *I*. (*F*)

Sum of *K* through *M*. Includes only one notice of appeal per case.

| | | | • | Appeals | Original proceedings | | |
|-------------|--------------|--------------|---------|--------------|----------------------|------------|---------|
| | | Total | | | | | |
| | | dispositions | By | Without | Without | Ву | |
| | Total | by written | written | opinion, | opinion, no | written | Without |
| Fiscal year | dispositions | opinion | opinion | record filed | record filed | opinion | opinion |
| | (A) | (B) | (C) | (D) | (E) | <i>(F)</i> | (G) |
| 2000-01 | 27,376 | 13,383 | 12,536 | 3,461 | 2,283 | 847 | 8,249 |
| 1999-00 | 28,203 | 13,890 | 12,912 | 3,317 | 2,508 | 978 | 8,488 |
| 1998–99 | 28,363 | 13,701 | 12,794 | 3,454 | 2,693 | 907 | 8,515 |
| 1997–98 | 28,750 | 14,238 | 13,257 | 3,356 | 2,641 | 981 | 8,515 |
| 1996–97 | 28,087 | 13,928 | 13,079 | 3,395 | 2,453 | 849 | 8,311 |
| 1995–96 | 25,584 | 12,675 | 11,824 | 3,200 | 2,414 | 851 | 7,295 |
| 1994–95 | 24,534 | 12,204 | 11,521 | 3,003 | 2,469 | 683 | 6,858 |
| 1993–94 | 24,106 | 12,090 | 11,519 | 2,962 | 2,335 | 571 | 6,719 |
| 1992–93 | 24,237 | 12,075 | 11,453 | 3,121 | 2,447 | 622 | 6,594 |
| 1991–92 | 22,415 | 11,718 | 11,003 | 3,032 | 2,653 | 715 | 5,012 |

Column Key: (A) Sum of C through G. (B) C + F.

| | Total | cases | Affirmance | | | | | Reversed | | Dismissed | | |
|-------------------|-----------------|---------|-------------------|--------------|----------|------------|--------------|-----------------|------------|-----------|------------|---------|
| | | | Total Full With | | With mo | dification | | | | | | |
| Fiscal year | Number | Percent | Number | Percent | Number | Percent | Number | Percent | Number | Percent | Number | Percent |
| | (A) | (B) | (C) | (D) | (E) | (F) | (<i>G</i>) | (H) | (I) | (J) | (K) | (L) |
| | | | | | | | | | | (2) | | |
| Total appeals | | | · · · · · · · · · | | | | | | | | | |
| 2000-01 | 12,217 | 100% | , | 88% | 8,976 | 73% | 1,731 | 14% | 1,225 | 10% | 285 | 2% |
| 1999–00 | 12,568 | 100% | 10,958 | 87% | 8,930 | 71% | 2,028 | 16% | 1,315 | 10% | 295 | 2% |
| 1998–99 | 12,423 | 100% | 10,913 | 88% | 8,987 | 72% | 1,926 | 16% | 1,239 | 10% | 271 | 2% |
| | | | | | | | | | | | | |
| Criminal appeals | | | | | | | | | | | | |
| by defendants | ()52 | 1000/ | 5.026 | 050/ | 4.0141 | 770/ | 1 110 | 1.00/ | 266 | 10/ | C 1 | 1.0/ |
| 2000-01 | 6,253 | 100% | 5,926 | 95% | 4,814 | 77% | 1,112 | 18% | 266 | 4% | 61 | 1% |
| 1999-00 | 6,402 | 100% | 6,055 | 95% | 4,657 | 73% | 1,398 | 22% | 274 227 | 4% | 73 | 1% |
| 1998–99 | 6,583 | 100% | 6,308 | 96% | 4,970 | 75% | 1,338 | 20% | 221 | 3% | 48 | 1% |
| C | I_ | | | | | | | | | | | |
| Criminal appeal | IS | | | | | | | | | | | |
| by prosecution | 1071 | 1000/ | 7.7 | 710 / | 401 | 200/ | 10 | 100/ | 50 | 470/ | 0.1 | 20/ |
| 2000-01 | 107 | 100% | 55 | 51% | 42 | 39% | 13 | 12% | 50 | 47% | 2 | 2% |
| 1999-00 | 116 | 100% | 59 | 51% | 46 34 | 40% | 13 | 11% | 54 | 47% | 3 | 3% |
| 1998–99 | 97 | 100% | 47 | 48% | 34 | 35% | 13 | 13% | 48 | 49% | 2 | 2% |
| Civil appeals | | | | | | | | | | | | |
| 2000–01 | 3,895 | 100% | 3,002 | 77% | 2,564 | 66% | 438 | 11% | 779 | 20% | 114 | 3% |
| 1999–00 | 4,206 | 100% | 3,198 | 76% | 2,745 | 65% | 453 | 11% | 881 | 21% | 127 | 3% |
| 1998–99 | 4,148 | 100% | 3,155 | 76% | 2,725 | 66% | 430 | 10% | 870 | 21% | 123 | 3% |
| 1770 77 | 1,110 | 10070 | 3,100 | 7070 | 2,723 | 0070 | 130 | 1070 | 070 | 2170 | 123 | 370 |
| Juvenile appeal | ls ^a | | | | | | | | | | | |
| (criminal violati | | | | | | | | | | | | |
| 2000–01 | 761 | 100% | 711 | 93% | 591 | 78% | 120 | 16% | 43 | 6% | 7 | 1% |
| 1999-00 | 792 | 100% | 740 | 93% | 607 | 77% | 133 | 17% | 45 | 6% | 7 | 1% |
| 1998–99 | 706 | 100% | 665 | 94% | 558 | 79% | 107 | 15% | 36 | 5% | 5 | 1% |
| 1770 77 | 700 | 10070 | 002 | 7 170 | 220 | 1770 | 107 | 1570 | 50 | 570 | | 170 |
| Other juvenile | | | | | | | | | | | | |
| appeals b | | | | | | | | | | | | |
| 2000–01 | 1.201 | 100% | 1013 | 84% | 965 | 80% | 48 | 4% | 87 | 7% | 101 | 8% |
| 1999-00 | 1,052 | 100% | 906 | 86% | 875 | 83% | 31 | 3% | 61 | 6% | 85 | 8% |
| 1998–99 | 889 | 100% | 738 | 83% | 700 | 79% | 38 | 4% | 58 | 7% | 93 | 10% |
| 1770-77 | 009 | 100/0 | 130 | 0.5 /0 | 700 | 19/0 | 50 | + /0 | 50 | / /0 | 23 | 10/0 |

Notes

⁽A) C + I + K. Total does not match that in column E of Table 1 due to missing data. Percentages are calculated based on totals shown in column A.

⁽B) D + J + L. Components may not add to total due to rounding.

^a Juvenile appeals filed under Welf. & Inst. Code, § 602, alleging violation of a criminal statute.

b Juvenile appeals filed under Welf. & Inst. Code, § 300 or § 601. These cases do not involve violations of criminal statutes.

Time to Filing of Opinion Median Time (50th Percentile), in Days Fiscal Year 2000–01

| | | otice of appeal | | | Fully briefed | |
|-----------------|-------|-------------------|----------|-------|----------------------|----------|
| | | filing of opinion | | | to filing of opinior | |
| Court | Civil | Criminal | Juvenile | Civil | Criminal | Juvenile |
| | (A) | (B) | (C) | (D) | (E) | (F) |
| State wide | 483 | 440 | 280 | 147 | 139 | 90 |
| First District | 420 | 423 | 322 | 147 | 106 | 74 |
| Division 1 | 372 | 362 | 271 | 105 | 76 | 58 |
| Division 2 | 445 | 475 | 340 | 173 | 141 | 91 |
| Division 3 | 462 | 461 | 357 | 191 | 135 | 100 |
| Division 4 | 465 | 422 | 313 | 179 | 94 | 77 |
| Division 5 | 377 | 405 | 335 | 111 | 97 | 68 |
| Second District | 462 | 387 | 288 | 103 | 97 | 84 |
| Division 1 | 472 | 373 | 291 | 85 | 71 | 62 |
| Division 2 | 476 | 390 | 300 | 103 | 97 | 86 |
| Division 3 | 500 | 430 | 296 | 154 | 140 | 106 |
| Division 4 | 483 | 402 | 291 | 104 | 107 | 99 |
| Division 5 | 430 | 356 | 265 | 97 | 85 | 86 |
| Division 6 | 387 | 369 | 254 | 91 | 78 | 67 |
| Division 7 | 453 | 402 | 276 | 95 | 98 | 82 |
| Third District | 532 | 438 | 304 | 278 | 179 | 99 |
| Fourth District | 487 | 460 | 248 | 162 | 126 | 88 |
| Division 1 | 448 | 461 | 196 | 145 | 119 | 69 |
| Division 2 | 397 | 388 | 230 | 117 | 78 | 45 |
| Division 3 | 699 | 596 | 286 | 424 | 267 | 134 |
| Fifth District | 726 | 479 | 244 | 482 | 259 | 92 |
| Sixth District | 576 | 535 | 339 | 334 | 265 | 119 |

Time to Filing of Opinion 90th Percentile Time, in Days Fiscal Year 2000–01

| | | tice of appeal | | | ully briefed | |
|-----------------|-------|-----------------|----------|-------|-----------------|----------|
| | | ling of opinion | | | ling of opinion | |
| Court | Civil | Criminal | Juvenile | Civil | Criminal | Juvenile |
| | (A) | (B) | (C) | (D) | (E) | (F) |
| Statewide | 869 | 738 | 415 | 539 | 367 | 162 |
| First District | 689 | 708 | 477 | 328 | 239 | 162 |
| Division 1 | 606 | 633 | 371 | 181 | 125 | 85 |
| Division 2 | 636 | 697 | 626 | 318 | 245 | 193 |
| Division 3 | 715 | 755 | 477 | 329 | 323 | 175 |
| Division 4 | 815 | 792 | 469 | 443 | 253 | 140 |
| Division 5 | 506 | 600 | 452 | 142 | 144 | 127 |
| Second District | 732 | 613 | 399 | 196 | 177 | 143 |
| Division 1 | 750 | 583 | 413 | 154 | 146 | 92 |
| Division 2 | 716 | 623 | 414 | 170 | 152 | 156 |
| Division 3 | 769 | 686 | 422 | 251 | 247 | 177 |
| Division 4 | 777 | 609 | 401 | 211 | 153 | 141 |
| Division 5 | 657 | 499 | 365 | 181 | 161 | 136 |
| Division 6 | 601 | 557 | 347 | 167 | 143 | 121 |
| Division 7 | 728 | 701 | 392 | 186 | 166 | 117 |
| Third District | 904 | 820 | 471 | 570 | 503 | 220 |
| Fourth District | 1,189 | 753 | 388 | 889 | 385 | 169 |
| Division 1 | 1,196 | 695 | 369 | 903 | 343 | 135 |
| Division 2 | 698 | 613 | 396 | 214 | 189 | 118 |
| Division 3 | 1,306 | 903 | 419 | 957 | 533 | 176 |
| Fifth District | 917 | 815 | 374 | 623 | 459 | 148 |
| Sixth District | 844 | 769 | 498 | 439 | 370 | 182 |

| | | Civil | Criminal | Juvenile | Origina |
|-----------------|-------|---------|----------|----------|-------------|
| Court | Total | appeals | appeals | appeals | proceedings |
| | (A) | (B) | (C) | (D) | (E) |
| | | | | | |
| Statewide | 6% | 11% | 3% | 2% | 16% |
| First District | 7% | 13% | 4% | 2% | 7% |
| Division 1 | 3% | 4% | 2% | 0% | 5% |
| Division 2 | 6% | 11% | 3% | 0% | 11% |
| Division 3 | 8% | 16% | 2% | 2% | 8% |
| Division 4 | 13% | 23% | 7% | 2% | 0% |
| Division 5 | 7% | 9% | 5% | 6% | 8% |
| Second District | 7% | 11% | 3% | 2% | 21% |
| Division 1 | 5% | 8% | 1% | 1% | 21% |
| Division 2 | 3% | 6% | 1% | 1% | 11% |
| Division 3 | 10% | 20% | 3% | 0% | 27% |
| Division 4 | 10% | 16% | 3% | 7% | 23% |
| Division 5 | 7% | 7% | 5% | 2% | 35% |
| Division 6 | 6% | 12% | 3% | 0% | 15% |
| Division 7 | 4% | 6% | 2% | 0% | 10% |
| Third District | 7% | 13% | 5% | 4% | 20% |
| Fourth District | 6% | 11% | 2% | 2% | 18% |
| Division 1 | 6% | 11% | 2% | 1% | 23% |
| Division 2 | 4% | 11% | 2% | 2% | 10% |
| Division 3 | 8% | 12% | 4% | 5% | 16% |
| Fifth District | 4% | 9% | 3% | 2% | 7% |
| Sixth District | 4% | 9% | 2% | 1% | 22% |

Summary of Filings and Dispositions Fiscal Years 1999–00 and 2000–01

Courts of Appeal **Table 10**

| | , | | Filin | ıgs | | | , | | Dispos | sitions | | |
|-----------------|---------|---------|---------|---------|---------|---------|---------|---------|---------|---------|---------|---------|
| | | | Notice | es of | Orig | inal | | | | | Orig | inal |
| | Tota | al | app | eal | procee | dings | То | tal | App | eals | procee | dings |
| Court | 2000-01 | 1999–00 | 2000-01 | 1999–00 | 2000-01 | 1999–00 | 2000-01 | 1999–00 | 2000-01 | 1999–00 | 2000-01 | 1999–00 |
| Statewide | 24,943 | 26,710 | 16,289 | 17,815 | 8,654 | 8,895 | 27,376 | 28,203 | 18,280 | 18,737 | 9,096 | 9,466 |
| First District | 3,678 | 4,172 | 2,326 | 2,716 | 1,352 | 1,456 | 4,110 | 4,351 | 2,666 | 2,786 | 1,444 | 1,565 |
| Division 1 | _ | _ | _ | | _ | _ | 832 | 898 | 547 | 600 | 285 | 298 |
| Division 2 | _ | _ | _ | _ | _ | _ | 858 | 893 | 558 | 579 | 300 | 314 |
| Division 3 | _ | _ | _ | _ | _ | _ | 847 | 887 | 553 | 591 | 294 | 296 |
| Division 4 | _ | _ | _ | _ | _ | _ | 860 | 902 | 571 | 572 | 289 | 330 |
| Division 5 | _ | _ | _ | _ | _ | _ | 713 | 771 | 437 | 444 | 276 | 327 |
| Second District | 8,681 | 9,509 | 5,531 | 6,284 | 3,150 | 3,225 | 9,499 | 9,969 | 6,272 | 6,651 | 3,227 | 3,318 |
| Division 1 | _ | _ | _ | _ | _ | _ | 1,198 | 1,375 | 752 | 874 | 446 | 501 |
| Division 2 | _ | _ | _ | _ | _ | _ | 1,320 | 1,359 | 821 | 843 | 499 | 516 |
| Division 3 | _ | _ | _ | _ | _ | _ | 1,290 | 1,297 | 825 | 810 | 465 | 487 |
| Division 4 | _ | _ | _ | _ | _ | _ | 1,285 | 1,259 | 822 | 784 | 463 | 475 |
| Division 5 | _ | _ | _ | _ | _ | _ | 1,237 | 1,354 | 766 | 857 | 471 | 497 |
| Division 6 | 972 | 1,071 | 615 | 792 | 357 | 279 | 1,142 | 1,159 | 801 | 858 | 341 | 301 |
| Division 7 | _ | _ | _ | _ | _ | _ | 1,245 | 1,354 | 767 | 867 | 478 | 487 |
| Not assigned | 7,709 | 8,438 | 4,916 | 5,492 | 2,793 | 2,946 | 782 | 812 | 718 | 758 | 64 | 54 |
| Third District | 2,737 | 2,848 | 1,861 | 1,975 | 876 | 873 | 2,902 | 2,928 | 2,010 | 1,914 | 892 | 1,014 |
| Fourth District | 6,050 | 6,392 | 4,070 | 4,284 | 1,980 | 2,108 | 6,841 | 6,945 | 4,698 | 4,712 | 2,143 | 2,233 |
| Division 1 | 2,050 | 2,184 | 1,431 | 1,520 | 619 | 664 | 2,367 | 2,482 | 1,695 | 1,784 | 672 | 698 |
| Division 2 | 2,205 | 2,244 | 1,419 | 1,458 | 786 | 786 | 2,450 | 2,541 | 1,582 | 1,697 | 868 | 844 |
| Division 3 | 1,795 | 1,964 | 1,220 | 1,306 | 575 | 658 | 2,024 | 1,922 | 1,421 | 1,231 | 603 | 691 |
| Fifth District | 2,278 | 2,313 | 1,482 | 1,535 | 796 | 778 | 2,533 | 2,638 | 1,592 | 1,771 | 941 | 867 |
| Sixth District | 1,519 | 1,476 | 1,019 | 1,021 | 500 | 455 | 1,491 | 1,372 | 1,042 | 903 | 449 | 469 |

Summary of Filings Fiscal Years 1999–00 and 2000–01

Courts of Appeal

Table 11

| | | | Notices | of appeal | | | | | Appeal red | ords filed | | | | (| Original p | roceeding | S | |
|-----------------|---------|---------|---------|-----------|---------|---------|---------|---------|------------|------------|---------|---------|---------|---------|------------|-----------|---------|---------|
| | Ci | vil | Crin | ninal | Juve | enile | Ci | vil | Crin | ninal | Juve | enile | Ci | vil | Crin | ninal | Juve | enile |
| Court | 2000-01 | 1999–00 | 2000-01 | 1999–00 | 2000-01 | 1999–00 | 2000-01 | 1999–00 | 2000-01 | 1999–00 | 2000-01 | 1999–00 | 2000-01 | 1999–00 | 2000-01 | 1999-00 | 2000-01 | 1999-00 |
| Statewide | 6,843 | 7,473 | 6,776 | 7,500 | 2,670 | 2,842 | 5,566 | 6,272 | 6,536 | 7,185 | 2,626 | 2,686 | 3,096 | 3,374 | 4,741 | 4,731 | 817 | 790 |
| First District | 1,195 | 1,302 | 798 | 989 | 333 | 425 | 1,018 | 1,195 | 797 | 914 | 334 | 424 | 588 | 586 | 650 | 757 | 114 | 11 |
| Second District | 2,710 | 3,096 | 2,065 | 2,332 | 756 | 856 | 2,390 | 2,523 | 2,084 | 2,323 | 747 | 801 | 1,252 | 1,436 | 1,680 | 1,556 | 218 | 23 |
| Division 6 | 254 | 300 | 322 | 447 | 39 | 45 | 231 | 268 | 371 | 467 | 37 | 41 | 152 | 123 | 186 | 144 | 19 | 1 |
| Others | 2,456 | 2,796 | 1,743 | 1,885 | 717 | 811 | 2,159 | 2,255 | 1,713 | 1,856 | 710 | 760 | 1,100 | 1,313 | 1,494 | 1,412 | 199 | 22 |
| Third District | 556 | 596 | 913 | 929 | 392 | 450 | 423 | 467 | 811 | 845 | 374 | 418 | 246 | 242 | 486 | 517 | 144 | 11- |
| Fourth District | 1,736 | 1,838 | 1,641 | 1,753 | 693 | 693 | 1,239 | 1,539 | 1,518 | 1,635 | 694 | 632 | 739 | 824 | 993 | 1,050 | 248 | 23 |
| Division 1 | 591 | 601 | 602 | 638 | 238 | 281 | 442 | 521 | 594 | 591 | 236 | 268 | 228 | 238 | 330 | 373 | 61 | 5 |
| Division 2 | 476 | 532 | 711 | 736 | 232 | 190 | 319 | 433 | 610 | 649 | 222 | 177 | 199 | 231 | 474 | 440 | 113 | 11: |
| Division 3 | 669 | 705 | 328 | 379 | 223 | 222 | 478 | 585 | 314 | 395 | 236 | 187 | 312 | 355 | 189 | 237 | 74 | 6 |
| Fifth District | 284 | 302 | 844 | 949 | 354 | 284 | 243 | 270 | 833 | 965 | 350 | 284 | 119 | 129 | 622 | 584 | 55 | 6. |
| Sixth District | 362 | 339 | 515 | 548 | 142 | 134 | 253 | 278 | 493 | 503 | 127 | 127 | 152 | 157 | 310 | 267 | 38 | 3: |

 $\frac{\omega}{\omega}$

Ó

Dispositions of Appeals Fiscal Years 1999–00 and 2000–01

Courts of Appeal **Table 12**

| | • | | By written | n opinion | | | | With | nout opinie | on, record | filed | | | | No reco | ord filed | | |
|-----------------|---------|---------|------------|-----------|---------|---------|------------|------------|-------------|------------|---------|---------|---------|---------|---------|-----------|---------|---------|
| | Civ | vil | Crin | ninal | Juve | enile | Ci | vil | Crin | ninal | Juv | enile | Ci | vil | Crin | ninal | Juv | enile |
| | | | | | | | | | | | | | | | | | | |
| Court | 2000-01 | 1999-00 | 2000-01 | 1999–00 | 2000-01 | 1999-00 | 2000-01 | 1999–00 | 2000-01 | 1999–00 | 2000-01 | 1999-00 | 2000-01 | 1999-00 | 2000-01 | 1999-00 | 2000-01 | 1999-00 |
| | | | | | | | | | | | | | | | | | | |
| Statewide | 4,015 | 4,353 | 6,529 | 6,690 | 1,992 | 1,869 | 1,777 | 1,662 | 958 | 954 | 726 | 701 | 1,897 | 2,097 | 315 | 332 | 71 | 79 |
| First District | 779 | 829 | 790 | 758 | 254 | 295 | 316 | 330 | 119 | 134 | 120 | 129 | 247 | 269 | 31 | 36 | 10 | 6 |
| Division 1 | 156 | 184 | 149 | 166 | 46 | 60 | 70 | 77 | 23 | 27 | 29 | 31 | | 51 | 7 | 2 | | 2 |
| Division 2 | 168 | 167 | 174 | 157 | 56 | 61 | 63 | 64 | 25 | 24 | 21 | 24 | | 72 | 7 | 9 | | 1 |
| Division 3 | 163 | 183 | 181 | 158 | 50 | 65 | 63 | 65 | 21 | 34 | 25 | 25 | | 54 | | 6 | - | 1 |
| Division 4 | 172 | 158 | 153 | 161 | 52 | 58 | 72 | 72 | 37 | 34 | 26 | 28 | | 51 | 3 | 9 | 3 | 1 |
| Division 5 | 120 | 137 | 133 | 116 | 50 | 51 | 48 | 52 | 13 | 15 | 19 | 21 | 45 | 41 | 5 | 10 | 4 | 1 |
| | | | | | | | | | | | | | | | | | | |
| Second District | 1,542 | 1,669 | 2,155 | 2,296 | 597 | 551 | 634 | 626 | 238 | 289 | 177 | 195 | 889 | 974 | 24 | 30 | 16 | 21 |
| Division 1 | 211 | 271 | 262 | 337 | 102 | 91 | 95 | 67 | 30 | 35 | 25 | 29 | 24 | 36 | 2 | 4 | 1 | 4 |
| Division 2 | 219 | 230 | 313 | 321 | 87 | 87 | 95 | 99 | 42 | 30 | 35 | 39 | 27 | 31 | 2 | 4 | 1 | 2 |
| Division 3 | 223 | 216 | 329 | 308 | 98 | 94 | 95 | 98 | 31 | 35 | 16 | 25 | 26 | 27 | 5 | 5 | 2 | 2 |
| Division 4 | 264 | 211 | 289 | 302 | 95 | 76 | 88 | 89 | 29 | 37 | 28 | 32 | 23 | 30 | 4 | 5 | 2 | 2 |
| Division 5 | 232 | 287 | 264 | 296 | 104 | 86 | 82 | 86 | 26 | 51 | 29 | 24 | 25 | 23 | 4 | 4 | 0 | 0 |
| Division 6 | 164 | 201 | 427 | 402 | 26 | 28 | 56 | 77 | 45 | 51 | 8 | 12 | 67 | 78 | 6 | 6 | 2 | 3 |
| Division 7 | 229 | 253 | 271 | 330 | 85 | 89 | 87 | 88 | 35 | 50 | 36 | 34 | 21 | 17 | 1 | 2 | 2 | 4 |
| Not assigned | 0 | 0 | 0 | 0 | 0 | 0 | 36 | 22 | 0 | 0 | 0 | 0 | 676 | 732 | 0 | 0 | 6 | 4 |
| Third District | 327 | 333 | 788 | 708 | 197 | 192 | 150 | 126 | 112 | 109 | 201 | 177 | 122 | 143 | 105 | 110 | 8 | 16 |
| Fourth District | 984 | 1,132 | 1,530 | 1,589 | 602 | 538 | 537 | 433 | 296 | 209 | 101 | 92 | 491 | 559 | 131 | 130 | 26 | 30 |
| Division 1 | 423 | 493 | 612 | 573 | 251 | 236 | 101 | 139 | 66 | 80 | | 34 | | 188 | | 30 | | |
| Division 2 | 298 | 335 | 614 | 684 | 179 | 162 | 116 | 110 | 85 | 86 | 20 | 13 | | 198 | 76 | 93 | 8 | |
| Division 3 | 263 | 304 | 304 | 332 | 172 | 140 | 320 | 184 | 145 | 43 | 49 | 45 | | 173 | 14 | 7 | | |
| E.O. D. | 200 | 210 | 550 | 0.5 | 250 | 100 | 5 0 | 5 0 | 101 | 1.00 | | 0.5 | | | _ | | - | |
| Fifth District | 209 | 219 | 779 | 967 | 250 | 190 | 79 | 78 | 131 | 169 | 93 | 86 | 40 | 57 | 5 | 3 | 6 | 2 |
| Sixth District | 174 | 171 | 487 | 372 | 92 | 103 | 61 | 69 | 62 | 44 | 34 | 22 | 108 | 95 | 19 | 23 | 5 | 4 |

Dispositions of Original Proceedings Fiscal Years 1999–00 and 2000–01

Courts of Appeal **Table 13**

| | | | By writter | n opinion | | | | | Without | opinion | | |
|-----------------|---------|---------|------------|-----------|---------|---------|---------|---------|---------|---------|---------|---------|
| | Ci | vil | Crim | ninal | Juve | enile | Ci | vil | Crin | ninal | Juve | nile |
| | | | | | | | | | | | | |
| Court | 2000-01 | 1999–00 | 2000-01 | 1999–00 | 2000-01 | 1999-00 | 2000-01 | 1999-00 | 2000-01 | 1999–00 | 2000-01 | 1999-00 |
| | | | | | | | | | | | | |
| Statewide | 220 | 242 | 268 | 288 | 359 | 448 | 2,959 | 3,207 | 4,467 | 4,482 | 823 | 799 |
| First District | 32 | 34 | 38 | 43 | 64 | 85 | 590 | 588 | 644 | 719 | 76 | 96 |
| Division 1 | 7 | | 1 | 2 | 12 | 16 | 122 | 122 | 123 | 131 | 20 | 21 |
| Division 2 | 5 | 6 | 16 | 14 | 17 | 14 | 128 | 106 | 120 | | 14 | 19 |
| Division 3 | 5 | 3 | 17 | 8 | 14 | 21 | 114 | 121 | 131 | 126 | 13 | 17 |
| Division 4 | 11 | 4 | 4 | 15 | 13 | 21 | 116 | 103 | 131 | 169 | 14 | 18 |
| Division 5 | 4 | 15 | 0 | 4 | 8 | 13 | 110 | 136 | 139 | 138 | 15 | 21 |
| | | | | | | | | | | | | |
| Second District | 108 | 109 | 91 | 75 | 110 | 154 | 1,156 | 1,324 | 1,593 | 1,494 | 169 | 162 |
| Division 1 | 31 | 18 | 17 | 19 | 20 | 27 | 148 | 187 | 216 | 241 | 14 | 9 |
| Division 2 | 14 | 10 | 6 | 5 | 15 | 23 | 175 | 221 | 274 | 239 | 15 | 18 |
| Division 3 | 17 | - | 20 | 9 | 18 | 28 | 182 | 194 | 218 | 234 | 10 | 11 |
| Division 4 | 20 | | 21 | 14 | 16 | 23 | 173 | 179 | 216 | 215 | 17 | 13 |
| Division 5 | 11 | 13 | 10 | 8 | 13 | 24 | 156 | 193 | 261 | 232 | 20 | 27 |
| Division 6 | 3 | | 4 | 10 | 13 | 9 | | 123 | 173 | 138 | 12 | 11 |
| Division 7 | 12 | | 13 | 10 | 15 | 20 | 185 | 226 | 233 | 194 | 20 | 21 |
| Not assigned | 0 | 0 | 0 | 0 | 0 | 0 | 1 | 1 | 2 | 1 | 61 | 52 |
| Third District | 16 | 24 | 1 | 10 | 8 | 41 | 234 | 231 | 475 | 534 | 158 | 174 |
| Fourth District | 43 | 60 | 76 | 78 | 89 | 82 | 722 | 798 | 933 | 969 | 280 | 246 |
| Division 1 | 19 | | 21 | 21 | 46 | 41 | 199 | 220 | 303 | 336 | 84 | 58 |
| Division 2 | 9 | | 20 | 23 | 2 | 3 | 214 | 233 | 480 | 420 | 143 | 148 |
| Division 3 | 15 | 21 | 35 | 34 | 41 | 38 | 309 | 345 | 150 | 213 | 53 | 40 |
| Fifth District | 12 | 6 | 49 | 56 | 73 | 68 | 111 | 109 | 587 | 537 | 109 | 91 |
| Sixth District | 9 | 9 | 13 | 26 | 15 | 18 | 146 | 157 | 235 | 229 | 31 | 30 |

Ç

Opinions Written Fiscal Years 1999–00 and 2000–01

Courts of Appeal **Table 14**

| | | | | | App | eals | | | | · | Original pro | oceedings | • | |
|-----------------|---------|---------|---------|---------|---------|---------|---------|---------|---------|---------|--------------|-----------|---------|---------|
| | То | tal | Cir | vil | Crim | inal | Juve | nile | Civ | /il | Crim | inal | Juve | nile |
| Court | 2000-01 | 1999–00 | 2000-01 | 1999–00 | 2000-01 | 1999–00 | 2000-01 | 1999–00 | 2000-01 | 1999–00 | 2000-01 | 1999–00 | 2000-01 | 1999–00 |
| Statewide | 13,001 | 13,458 | 3,879 | 4,205 | 6,472 | 6,622 | 1,964 | 1,835 | 209 | 223 | 133 | 148 | 344 | 425 |
| First District | 1,846 | 1,901 | 725 | 757 | 781 | 749 | 243 | 284 | 31 | 25 | 5 | 9 | 61 | 77 |
| Division 1 | 359 | 411 | 145 | 162 | 148 | 166 | 46 | 59 | 7 | 6 | 1 | 2 | 12 | 16 |
| Division 2 | 403 | 384 | 160 | 150 | 171 | 156 | 51 | 59 | 5 | 5 | 1 | 2 | 15 | 12 |
| Division 3 | 401 | 422 | 151 | 178 | 180 | 157 | 49 | 65 | 5 | 3 | 3 | 1 | 13 | 18 |
| Division 4 | 371 | 374 | 150 | 140 | 150 | 156 | 48 | 54 | 10 | 4 | 0 | 2 | 13 | 18 |
| Division 5 | 312 | 310 | 119 | 127 | 132 | 114 | 49 | 47 | 4 | 7 | 0 | 2 | 8 | 13 |
| Second District | 4,542 | 4,786 | 1,530 | 1,647 | 2,146 | 2,283 | 595 | 547 | 104 | 105 | 61 | 53 | 106 | 151 |
| Division 1 | 624 | 739 | 210 | 267 | 259 | 331 | 102 | 91 | 29 | 15 | 7 | 8 | 17 | 27 |
| Division 2 | 654 | 671 | 219 | 228 | 313 | 319 | 87 | 86 | 14 | 10 | 6 | 5 | 15 | 23 |
| Division 3 | 698 | 661 | 221 | 213 | 329 | 307 | 98 | 93 | 17 | 11 | 15 | 9 | 18 | 28 |
| Division 4 | 697 | 651 | 261 | 210 | 289 | 302 | 95 | 76 | 19 | 31 | 17 | 11 | 16 | 21 |
| Division 5 | 624 | 702 | 231 | 279 | 260 | 296 | 103 | 86 | 10 | 13 | 7 | 5 | 13 | 23 |
| Division 6 | 637 | 660 | 164 | 201 | 427 | 402 | 26 | 28 | 3 | 10 | 4 | 10 | 13 | 9 |
| Division 7 | 608 | 702 | 224 | 249 | 269 | 326 | 84 | 87 | 12 | 15 | 5 | 5 | 14 | 20 |
| Third District | 1,310 | 1,286 | 308 | 323 | 783 | 702 | 195 | 190 | 15 | 23 | 1 | 7 | 8 | 41 |
| Fourth District | 3,225 | 3,377 | 955 | 1,107 | 1,511 | 1,570 | 592 | 527 | 42 | 55 | 43 | 45 | 82 | 73 |
| Division 1 | 1,351 | 1,355 | 418 | 483 | 609 | 565 | 248 | 233 | 19 | 21 | 12 | 15 | 45 | 38 |
| Division 2 | 1,091 | 1,181 | 288 | 330 | 612 | 678 | 178 | 157 | 9 | 13 | 4 | 2 | 0 | 1 |
| Division 3 | 783 | 841 | 249 | 294 | 290 | 327 | 166 | 137 | 14 | 21 | 27 | 28 | 37 | 34 |
| Fifth District | 1,314 | 1,449 | 196 | 208 | 769 | 956 | 249 | 187 | 9 | 6 | 18 | 25 | 73 | 67 |
| Sixth District | 764 | 659 | 165 | 163 | 482 | 362 | 90 | 100 | 8 | 9 | 5 | 9 | 14 | 16 |

Pending Appeals Total and Fully Briefed As of June 30, 2000, and June 30, 2001

| | | | 7 | Total pendir | ng appeals* | : | | | | | Pend | ding fully b | riefed appe | eals | | |
|-----------------|---------|---------|---------|--------------|-------------|---------|---------|---------|---------|---------|---------|--------------|-------------|---------|---------|---------|
| | То | tal | Ci | vil | Crim | inal | Juve | nile | Тс | tal | Civ | ril . | Crin | ninal | Juve | enile |
| Court | 6/30/01 | 6/30/00 | 6/30/01 | 6/30/00 | 6/30/01 | 6/30/00 | 6/30/01 | 6/30/00 | 6/30/01 | 6/30/00 | 6/30/01 | 6/30/00 | 6/30/01 | 6/30/00 | 6/30/01 | 6/30/00 |
| Statewide | 15,036 | 16,739 | 6,519 | 7,180 | 6,903 | 7,812 | 1,614 | 1,747 | 4,947 | 5,737 | 2,322 | 2,546 | 2,200 | 2,758 | 425 | 433 |
| First District | 2,004 | 2,362 | 938 | 1,109 | 839 | 974 | 227 | 279 | 545 | 676 | 293 | 377 | 205 | 251 | 47 | 48 |
| Division 1 | 387 | 452 | 175 | 217 | 165 | 179 | 47 | 56 | 84 | 90 | 44 | 46 | 32 | 35 | 8 | 9 |
| Division 2 | 434 | 513 | 201 | 232 | 178 | 218 | 55 | 63 | 136 | 167 | 70 | 91 | 51 | 63 | 15 | 13 |
| Division 3 | 453 | 528 | 220 | 246 | 183 | 225 | 50 | 57 | 130 | 168 | 67 | 94 | 52 | 65 | 11 | 9 |
| Division 4 | 418 | 524 | 203 | 266 | 172 | 200 | 43 | 58 | 119 | 153 | 74 | 100 | 37 | 44 | 8 | 9 |
| Division 5 | 312 | 345 | 139 | 148 | 141 | 152 | 32 | 45 | 76 | 98 | 38 | 46 | 33 | 44 | 5 | 8 |
| Second District | 4,693 | 5,400 | 2,399 | 2,715 | 1,810 | 2,152 | 484 | 533 | 1,010 | 1,157 | 516 | 508 | 380 | 518 | 114 | 131 |
| Division 1 | 527 | 555 | 217 | 223 | 243 | 254 | 67 | 78 | 120 | 117 | 69 | 56 | 41 | 49 | 10 | 12 |
| Division 2 | 570 | 650 | 241 | 245 | 246 | 316 | 83 | 89 | 150 | 165 | 73 | 79 | 55 | 63 | 22 | 23 |
| Division 3 | 586 | 695 | 246 | 271 | 251 | 340 | 89 | 84 | 186 | 245 | 95 | 103 | 64 | 119 | 27 | 23 |
| Division 4 | 574 | 669 | 238 | 274 | 267 | 309 | 69 | 86 | 154 | 215 | 80 | 95 | 57 | 96 | 17 | 24 |
| Division 5 | 500 | 526 | 196 | 203 | 241 | 246 | 63 | 77 | 128 | 159 | 65 | 71 | 51 | 66 | 12 | 22 |
| Division 6 | 520 | 604 | 204 | 216 | 295 | 369 | 21 | 19 | 121 | 107 | 52 | 37 | 64 | 63 | 5 | 7 |
| Division 7 | 569 | 595 | 236 | 237 | 251 | 272 | 82 | 86 | 151 | 149 | 82 | 67 | 48 | 62 | 21 | 20 |
| Not assigned | 847 | 1,106 | 821 | 1,046 | 16 | 46 | 10 | 14 | 0 | 0 | 0 | 0 | 0 | 0 | 0 | 0 |
| Third District | 1,769 | 1,903 | 620 | 665 | 930 | 1,000 | 219 | 238 | 771 | 888 | 309 | 360 | 400 | 479 | 62 | 49 |
| Fourth District | 3,891 | 4,288 | 1,874 | 1,985 | 1,624 | 1,877 | 393 | 426 | 1,416 | 1,647 | 863 | 922 | 430 | 597 | 123 | 128 |
| Division 1 | 1,278 | 1,358 | 546 | 511 | 626 | 682 | 106 | 165 | 377 | 381 | 197 | 148 | 154 | 174 | 26 | 59 |
| Division 2 | 1,039 | 1,120 | 352 | 401 | 547 | 610 | 140 | 109 | 250 | 276 | 111 | 115 | 108 | 138 | 31 | 23 |
| Division 3 | 1,574 | 1,810 | 976 | 1,073 | 451 | 585 | 147 | 152 | 789 | 990 | 555 | 659 | 168 | 285 | 66 | 46 |
| Fifth District | 1,590 | 1,676 | 344 | 384 | 1,064 | 1,119 | 182 | 173 | 770 | 849 | 172 | 217 | 547 | 586 | 51 | 46 |
| Sixth District | 1,089 | 1,110 | 344 | 322 | 636 | 690 | 109 | 98 | 435 | 520 | 169 | 162 | 238 | 327 | 28 | 31 |

Courts of Appeal

Table 15

^{*} Includes appeals for which the record has not been filed.

Superior Courts



| | | Judicial | | Filings | | | Dispositions | | | Jury trials | |
|-----------------|--------------|-------------|------------|--------------|-----|-------------|--------------|-----|---------|--------------|------|
| | Judicial | position | | I | | | Per judicial | | | Per judicial | |
| | positions as | equivalents | | Per judicial | | | position | | | position | |
| County | of 6/30/01 | 2000-01 | Total | | | Total | equivalent | | Total | 1 | Rank |
| | (A) | (B) | (C) | (D) | (E) | (F) | (G) | (H) | (I) | (<i>J</i>) | (K) |
| Statewide | 1,906.1 | 1,998.0 | 8,112,446 | 4,256 | | 7,703,788 | 3,856 | | 13,173 | 6.6 | |
| Alameda | 85.0 | 84.7 | 353,508 | 4,159 | 25 | 327,617 | 3,868 | 19 | 304 | 3.6 | 34 |
| Alpine | 2.0 | 1.2 | 1,600 | 800 | 50 | 1,523 | 1,247 | 47 | 0 | 0.0 | 51 |
| Amador | 2.3 | 2.8 | 9,355 | 4,067 | 27 | 5,274 | 1,863 | 45 | 15 | 5.3 | 22 |
| Butte | 12.0 | 13.4 | 45,775 | 3,815 | 31 | 42,580 | 3,171 | 33 | 68 | 5.1 | 26 |
| Calaveras | 2.3 | 2.9 | 7,543 | 3,237 | 42 | 7,560 | 2,614 | 40 | 9 | 3.1 | 38 |
| Colusa | 2.3 | 2.4 | 11,705 | 5,089 | 7 | 12,129 | 5,130 | 3 | 5 | 2.1 | 44 |
| Contra Costa | 45.0 | 48.8 | 193,500 | 4,300 | 21 | (i) 176,989 | | _ | (i) 288 | | |
| Del Norte | 2.8 | 3.5 | 10,531 | 3,761 | 33 | 10,092 | 2,910 | 36 | 11 | 3.2 | 37 |
| El Dorado | 8.0 | 9.1 | 28,802 | 3,600 | 35 | 22,097 | 2,419 | 42 | 41 | 4.5 | 29 |
| Fresno | 45.0 | 46.2 | 171,285 | 3,806 | 32 | 156,366 | 3,388 | 30 | 123 | 2.7 | 40 |
| Glenn | 2.3 | 2.4 | (i) | 5,000 | | (i) | 5,566 | _ | (i) | | _ |
| Humboldt | 8.0 | 8.5 | 28,772 | 3,597 | 36 | 25,817 | 3,022 | 34 | 113 | 13.2 | 2 |
| Imperial | 10.9 | 12.6 | 54,993 | 5,045 | 8 | 44,719 | 3,544 | 25 | 24 | 1.9 | 45 |
| Inyo | 2.1 | 2.4 | 14,470 | 6,890 | 1 | 16,668 | 7,024 | 1 | 4 | 1.7 | 46 |
| Kern | 41.0 | 41.9 | 184,372 | 4,497 | 17 | 169,581 | 4,047 | 14 | 372 | 8.9 | 9 |
| Kings | 8.0 | 8.0 | 34,009 | 4,251 | 23 | 33.557 | 4,175 | 12 | 80 | 10.0 | 6 |
| Lake | 4.6 | 5.3 | 15,593 | 3,390 | 40 | 14,756 | 2,789 | 37 | 57 | 10.8 | 4 |
| Lassen | 2.3 | 2.9 | 10,628 | 4,621 | 15 | 9,970 | 3,494 | 26 | 10 | 3.5 | 35 |
| Los Angeles | 583.0 | 591.3 | 2,567,142 | 4,403 | 20 | 2,500,310 | 4,229 | 11 | 4,694 | 7.9 | 11 |
| Madera | 7.3 | 7.4 | 28,058 | 3,844 | 29 | 23,583 | 3,183 | 32 | 64 | 8.6 | 10 |
| Marin | 14.5 | 15.4 | 50,981 | 3,516 | 38 | 52,399 | 3,403 | 29 | 137 | 8.9 | 8 |
| Mariposa | 2.1 | 2.2 | 1,613 | 768 | 51 | 1,285 | 574 | 48 | 2. | 0.9 | 49 |
| Mendocino | 8.3 | 9.4 | 29,781 | 3,588 | 37 | 28,100 | 3,000 | 35 | 39 | 4.2 | 31 |
| Merced | 9.7 | 10.5 | 62,860 | 6,501 | 2 | 51,072 | 4,880 | 5 | 38 | 3.6 | 33 |
| Modoc | 2.0 | 2.6 | (i) 1,699 | | | (i) 1,552 | .,000 | _ | (i) 16 | _ | _ |
| Mono | 2.0 | 2.2 | 6,020 | 2,995 | 46 | 5,689 | 2,565 | 41 | 3 | 1.4 | 47 |
| Monterey | 19.0 | 18.5 | 95,056 | 5,003 | 10 | 90,564 | 4,900 | 4 | 98 | 5.3 | 21 |
| Napa | 8.0 | 8.6 | 25,761 | 3,220 | 43 | 23,717 | 2,742 | 38 | 60 | 6.9 | 12 |
| Nevada | 6.4 | 6.9 | 20,900 | 3,266 | | 18,286 | 2,642 | 39 | 34 | 4.9 | 27 |
| Orange | 143.0 | 153.6 | 674,422 | 4,716 | 12 | 657,435 | 4,280 | 9 | 916 | 6.0 | 19 |
| Placer | 13.0 | 15.0 | 63,881 | 4,914 | 11 | 61,163 | 4,078 | | 35 | 2.3 | 42 |
| Plumas | 3.0 | 3.6 | 7,198 | 2,399 | 49 | 6,224 | 1,721 | 46 | 1 | 0.3 | 50 |
| Riverside | 69.0 | 72.4 | 380,946 | 5,521 | 5 | 334,601 | 4,621 | 8 | 461 | 6.4 | 17 |
| Sacramento | 64.0 | 66.6 | (i) 86,117 | | _ | (i) 71,071 | _ | _ | 1,074 | 16.1 | 1 |
| San Benito | 2.3 | 3.5 | 14,045 | 6,107 | 3 | 13,473 | 3,835 | 20 | 43 | 12.2 | 3 |
| San Bernardino | 74.0 | 82.8 | 427,565 | 5,778 | 4 | 385,554 | 4,655 | 7 | 362 | 4.4 | 30 |
| San Diego | 153.0 | 159.4 | 654,671 | 4,279 | 22 | 620,857 | 3,894 | 17 | 1,098 | 6.9 | 13 |
| San Francisco | 65.0 | | 205,378 | | | (i) 195,374 | | | 360 | 5.1 | 25 |
| San Joaquin | 30.0 | | 139,587 | 4,653 | | 126,144 | | 16 | 95 | 3.0 | |
| San Luis Obispo | 15.0 | | 69,257 | 4,617 | | 74,609 | | 6 | 52 | 3.3 | 36 |
| San Mateo | 33.0 | 37.3 | 147,377 | 4,466 | 18 | 142,881 | 3,827 | 21 | 140 | 3.8 | 32 |
| Santa Barbara | 24.0 | | 106,854 | 4,452 | 19 | (i) 96,607 | _ | _ | (i) 65 | _ | _ |
| Santa Clara | 89.0 | 90.1 | 345,650 | 3,884 | 28 | 350,160 | 3,886 | 18 | 555 | 6.2 | 18 |
| Santa Cruz | 13.0 | 13.4 | 54,330 | 4,179 | 24 | 54,222 | 4,039 | 15 | 71 | 5.3 | 23 |
| Shasta | 11.0 | 12.2 | 42,152 | 3,832 | 30 | 42,032 | 3,433 | 27 | 72 | 5.9 | 20 |
| Sierra | 2.3 | | 1,274 | | | 1,024 | | | 3 | 1.3 | 48 |
| Siskiyou | 5.0 | | (i) 10,887 | _ | _ | (i) 9,692 | | _ | (i) 7 | _ | _ |
| Solano | 22.0 | | (i) 92,293 | _ | _ | (i) 78,571 | | _ | (i) 118 | _ | _ |
| Sonoma | 21.0 | 22.2 | 97,496 | 4,643 | 14 | 94,848 | 4,278 | 10 | 117 | 5.3 | 24 |
| Stanislaus | 21.4 | 22.5 | 79,588 | 3,716 | 34 | 81,532 | 3,631 | 24 | 212 | 9.4 | 7 |
| Sutter | 5.3 | 5.6 | 18,076 | 3,411 | 39 | 17,785 | 3,184 | 31 | 12 | 2.1 | 43 |
| Tehama | 4.3 | 4.2 | 23,203 | 5,396 | 6 | 21,750 | 5,176 | 2 | 27 | 6.4 | 16 |
| Trinity | 2.3 | 2.3 | (i) | | | (i) | | | (i) | | |
| | | | | | | | | | | | |

| | | Judicial | | Filings | | | Dispositions | | | Jury trials | |
|-----------|--------------|-------------|-----------|--------------|------|-----------|--------------|------|--------|--------------|------|
| | Judicial | position | | | | | Per judicial | | | Per judicial | |
| | positions as | equivalents | | Per judicial | | | position | | | position | |
| County | of 6/30/01 | 2000-01 | Total | position | Rank | Total | equivalent | Rank | Total | equivalent | Rank |
| | (A) | (B) | (C) | (D) | (E) | (F) | (G) | (H) | (I) | (J) | (K) |
| Statewide | 1,906.1 | 1,998.0 | 8,112,446 | 4,256 | _ | 7,703,788 | 3,856 | _ | 13,173 | 6.6 | |
| Tulare | 20.0 | 21.5 | 82,964 | 4,148 | 26 | 73,422 | 3,419 | 28 | 217 | 10.1 | 5 |
| Tuolumne | 4.3 | 4.5 | 10,747 | 2,499 | 48 | 10,594 | 2,336 | 43 | 31 | 6.8 | 14 |
| Ventura | 32.0 | 40.3 | 160,529 | 5,017 | 9 | 153,579 | 3,806 | 23 | 265 | 6.6 | 15 |
| Yolo | 11.4 | 11.1 | 35,940 | 3,153 | 45 | 42,268 | 3,822 | 22 | 28 | 2.5 | 41 |
| Yuba | 5.3 | 5.9 | 13,707 | 2,586 | 47 | 12,464 | 2,104 | 44 | 27 | 4.6 | 28 |

(A) Judicial positions include court commissioners and referees in addition to the number of judges authorized for the

court.

(B) Reflects authorized judicial positions adjusted for vacancies, assistance rendered by the court to other courts, and

assistance received by the court from assigned judges, temporary judges, commissioners, and referees.

(D) C/A. (G) F/B. (J) I/B.

Notes:

(i) Reports were either incomplete or not submitted for a full year.0 The court reported that no cases occurred in this category.

— No data reported.

FIGURE 1—Total Filings per Judicial Position and Dispositions per Judicial Position Equivalent Fiscal Years 1991–92 Through 2000–01

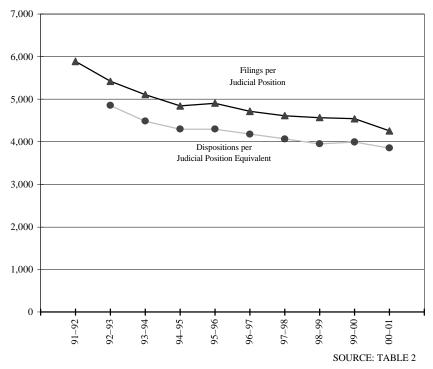
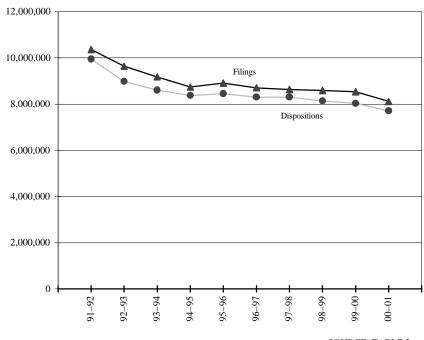


FIGURE 2—Total Filings and Dispositions Fiscal Years 1991–92 Through 2000–01



Fiscal Years 1991-92 Through 2000-01

| | | Fili | ngs | | Dispos | sitions |
|-------------|-----------|------------|--------------|-------------|-----------|--------------|
| | | | | Judicial | | Per judicial |
| | Judicial | | Per judicial | position | | position |
| Fiscal year | positions | Total | position | equivalents | Total | equivalent |
| | (A) | (B) | (<i>C</i>) | (D) | (E) | (F) |
| 2000-01 | 1,906 | 8,112,446 | 4,256 | 1,998 | 7,703,788 | 3,856 |
| 1999–00 | 1,889 | 8,521,723 | 4,512 | 2,020 | 8,030,834 | 3,976 |
| 1998–99 | 1,880 | 8,587,952 | 4,568 | 2,059 | 8,137,159 | 3,952 |
| 1997–98 | 1,870 | 8,629,198 | 4,615 | 2,041 | 8,301,011 | 4,067 |
| 1996–97 | 1,845 | 8,705,197 | 4,718 | 1,986 | 8,304,544 | 4,182 |
| 1995–96 | 1,815 | 8,907,123 | 4,908 | 1,965 | 8,449,423 | 4,300 |
| 1994–95 | 1,805 | 8,737,764 | 4,841 | 1,948 | 8,373,478 | 4,299 |
| 1993–94 | 1,795 | 9,175,646 | 5,112 | 1,918 | 8,604,457 | 4,486 |
| 1992–93 | 1,777 | 9,635,953 | 5,423 | 1,848 | 8,976,566 | 4,857 |
| 1991–92 | 1,759 | 10,361,062 | 5,890 | | 9,948,990 | _ |

Column Key:

- (A) Judicial positions include authorized commissioners and referees in addition to the number of judges authorized for the court.
- (B) For all types of proceedings. Sum of Table 4 column A; Table 7 column A; and Table 12 columns A, D, G, H, I, and J.
- (C) B/A.
- (D) Reflects authorized judicial positions adjusted for assistance rendered by the court and assistance received by the court from assigned judges, temporary judges, temporary commissioners, and referees. Data prior to 1992–93 are not available.
- (E) Sum of Table 4 column A; Table 7 column A; and Table 12 columns A, D, G, H, I, and J.
- (F) E/D.

| Number of j | jury trial: | S | | | | | | |
|-------------|-------------|--------|-------------|-----------|---------------|---------|---------|-----------|
| | | | | | Other | | | |
| | | | | PI/PD/WD | general civil | Civil | | Civil |
| Fiscal year | Total | Felony | Misdemeanor | unlimited | unlimited | limited | Probate | petitions |
| | (A) | (B) | (C) | (D) | (E) | (F) | (G) | (H) |
| 2000-01 | 13,173 | 5,552 | 4,792 | 1,097 | 815 | 817 | 18 | 82 |
| 1999-00 | 14,663 | 6,197 | 4,656 | 1,642 | 1,076 | 1,020 | 20 | 52 |
| 1998–99 | 15,566 | 5,857 | 5,425 | 1,812 | 1,184 | 1,179 | 21 | 88 |
| 1997–98 | 14,813 | 5,424 | 5,018 | 1,902 | 1,218 | 1,162 | 7 | 82 |
| 1996-97 | 15,698 | 5,978 | 5,081 | 1,951 | 1,430 | 1,216 | 22 | 20 |
| 1995–96 | 15,384 | 6,377 | 4,774 | 1,807 | 1,323 | 1,032 | 29 | 42 |
| 1994–95 | 15,277 | 6,233 | 4,561 | 1,809 | 1,311 | 1,275 | 18 | 70 |
| 1993–94 | 15,897 | 5,533 | 5,582 | 2,093 | 1,407 | 1,087 | 103 | 92 |
| 1992-93 | 16,369 | 5,459 | 5,983 | 2,234 | 1,557 | 941 | 109 | 86 |
| 1991–92 | 17,689 | 5,773 | 6,829 | 2,436 | 1,550 | 860 | 130 | 111 |

| Jury trials | as a perc | entage of | total dispositio | ons | | | | |
|-------------|-----------|-----------|------------------|-----------|---------------|---------|---------|-----------|
| | | | | | Other | | | |
| | | | | PI/PD/WD | general civil | Civil | | Civil |
| Fiscal Year | Total | Felony | Misdemeanor | unlimited | unlimited | limited | Probate | petitions |
| | (A) | (B) | (C) | (D) | (E) | (F) | (G) | (H) |
| 2000-01 | 0.6% | 2.9% | 0.4% | 1.9% | 0.9% | 0.2% | 0.0% | 0.0% |
| 1999-00 | 0.6% | 3.1% | 0.4% | 2.6% | 1.1% | 0.2% | 0.1% | 0.0% |
| 1998–99 | 0.6% | 2.8% | 0.4% | 2.7% | 1.3% | 0.2% | 0.0% | 0.0% |
| 1997–98 | 0.6% | 2.5% | 0.4% | 2.7% | 1.3% | 0.2% | 0.0% | 0.0% |
| 1996–97 | 0.6% | 2.8% | 0.4% | 2.6% | 1.5% | 0.2% | 0.0% | 0.0% |
| 1995–96 | 0.6% | 3.0% | 0.3% | 2.1% | 1.3% | 0.2% | 0.1% | 0.0% |
| 1994–95 | 0.5% | 2.9% | 0.3% | 1.7% | 1.2% | 0.2% | 0.0% | 0.0% |
| 1993–94 | 0.6% | 2.7% | 0.4% | 1.7% | 1.2% | 0.2% | 0.2% | 0.0% |
| 1992-93 | 0.6% | 2.5% | 0.4% | 1.5% | 1.3% | 0.1% | 0.2% | 0.0% |
| 1991–92 | 0.5% | 2.7% | 0.4% | 1.4% | 1.4% | 0.1% | 0.2% | 0.1% |

⁽A) Total number of jury trials is the sum of columns B through H. Percentage of total dispositions is the total number of jury trials divided by total dispositions for the case types in columns B through H.

⁽B) Includes trials where felonies were reduced to misdemeanors.

⁽C) Actions for damages in excess of \$25,000 for physical injury to persons and property, and actions for wrongful death.

⁽D) Includes eminent domain and civil complaints where the claim was for more than \$25,000.

| - | | | | | | | | |
|-----------------|-----------|--------|-------------|-----------|---------------|---------|---------|-----------|
| | | | | | Other | | | |
| | | | | PI/PD/WD | General Civil | Civil | | Civil |
| COUNTY | Total | Felony | Misdemeanor | Unlimited | Unlimited | Limited | Probate | Petitions |
| | (A) | (B) | (C) | (D) | (E) | (F) | (G) | (H) |
| STATEWIDE | 13,173 | 5,552 | 4,792 | 1,097 | 815 | 817 | 18 | 82 |
| ALAMEDA | 304 | 107 | 78 | 29 | 33 | 57 | _ | |
| ALPINE | 0 | 0 | 0 | 0 | 0 | 0 | 0 | 0 |
| AMADOR | 15 | 5 | 9 | 0 | | 0 | 0 | 0 |
| BUTTE | 68 | 21 | 20 | 6 | 3 | 14 | 2 | 2 |
| CALAVERAS | 9 | 5 | 2 | 0 | 1 | 1 | _ | 0 |
| COLUSA | 5 | 1 | 2 | 1 | _ | _ | 1 | 0 |
| CONTRA COSTA | (i) 288 | 104 | 144 | 10 | 7 | 11 | (i) 0 | (i) 12 |
| DEL NORTE | 11 | 9 | 2 | 0 | | _ | _ | |
| EL DORADO | 41 | 6 | 21 | 1 | 2 | 11 | _ | |
| FRESNO | 123 | 77 | 27 | 9 | 5 | 5 | 0 | 0 |
| GLENN | _ | _ | | _ | _ | _ | _ | |
| HUMBOLDT | 113 | 51 | 28 | 13 | 19 | 0 | _ | 2 |
| IMPERIAL | 24 | 9 | 11 | 1 | 1 | _ | _ | 2 |
| INYO | 4 | 2 | 1 | 1 | _ | _ | _ | |
| KERN | 372 | 236 | 66 | 37 | 15 | 18 | _ | |
| KINGS | 80 | 41 | 36 | 3 | 0 | 0 | 0 | 0 |
| LAKE | 57 | 25 | 19 | 1 | 2 | 7 | 1 | 2 |
| LASSEN | 10 | 4 | 5 | 1 | | _ | _ | |
| LOS ANGELES | 4,694 | 2,573 | 1,414 | 249 | 70 | 388 | 0 | 0 |
| MADERA | 64 | 28 | 8 | 9 | 19 | 0 | 0 | 0 |
| MARIN | 137 | 40 | 59 | 15 | 10 | 2 | 9 | 2 |
| MARIPOSA | 2 | 1 | | 0 | 1 | _ | _ | |
| MENDOCINO | 39 | 17 | 19 | (i) 2 | _ | _ | _ | 1 |
| MERCED | 38 | 14 | 19 | 3 | 2 | 0 | _ | |
| MODOC | (i) 16 | 5 | 10 | 1 | 0 | 0 | 0 | 0 |
| MONO | 3 | 0 | | 3 | _ | _ | _ | |
| MONTEREY | 98 | 30 | 48 | 13 | 7 | 0 | _ | |
| NAPA | 60 | 22 | 31 | 3 | 4 | 0 | 0 | 0 |
| NEVADA | 34 | 12 | 12 | 7 | 3 | 0 | | 0 |
| ORANGE | 916 | 177 | 384 | 145 | 114 | 86 | 0 | 10 |
| PLACER | 35 | 12 | 16 | 3 | 3 | 1 | _ | |
| PLUMAS | 1 | 1 | | 0 | | _ | _ | |
| RIVERSIDE | 461 | 236 | 136 | 38 | 41 | 8 | _ | 2 |
| SACRAMENTO | (i) 1,074 | 101 | (i) 890 | 40 | 35 | 8 | 0 | 0 |
| SAN BENITO | 43 | 32 | 10 | 1 | | _ | _ | |
| SAN BERNARDINO | 362 | 176 | 97 | 23 | 24 | 15 | 1 | 26 |
| SAN DIEGO | 1,098 | 367 | 414 | 149 | 130 | 38 | 0 | 0 |
| SAN FRANCISCO | 360 | 63 | 70 | 91 | 57 | 79 | _ | |
| SAN JOAQUIN | 95 | 49 | 23 | 7 | 5 | 10 | 1 | 0 |
| SAN LUIS OBISPO | 52 | 8 | 18 | 15 | 6 | 1 | | 4 |
| SAN MATEO | 140 | 49 | 75 | 4 | 7 | 5 | 0 | 0 |
| SANTA BARBARA | (i) 65 | 1 | 50 | (i) 5 | (i) 5 | 2 | (i) 0 | (i) 2 |
| SANTA CLARA | 555 | 319 | 83 | 42 | 110 | 1 | 0 | 0 |
| SANTA CRUZ | 71 | 12 | 39 | 9 | 10 | 1 | _ | _ |
| SHASTA | 72 | 47 | 19 | 3 | 2 | 1 | | 0 |
| SIERRA | 3 | 2 | 1 | 0 | | _ | | _ |
| SISKIYOU | 7 | 7 | _ | 0 | | _ | | 0 |
| SOLANO | 118 | 62 | 53 | 0 | 1 | _ | 2 | _ |

| | | | | | Other | | | |
|------------|--------|--------|-------------|-----------|---------------|---------|---------|-----------|
| | | | | PI/PD/WD | General Civil | Civil | | Civil |
| COUNTY | Total | Felony | Misdemeanor | Unlimited | Unlimited | Limited | Probate | Petitions |
| | (A) | (B) | (C) | (D) | (E) | (F) | (G) | (H) |
| STATEWIDE | 13,173 | 5,552 | 4,792 | 1,097 | 815 | 817 | 18 | 82 |
| SONOMA | 117 | 39 | 26 | 18 | 10 | 11 | | 13 |
| STANISLAUS | 212 | 88 | 59 | 31 | 24 | 10 | 0 | 0 |
| SUTTER | 12 | 5 | 2 | 3 | 1 | 1 | _ | _ |
| TEHAMA | 27 | 19 | 4 | 2 | 1 | _ | | 1 |
| TRINITY | _ | | | | | _ | | _ |
| TULARE | 217 | 142 | 52 | 9 | 2 | 11 | 0 | 1 |
| TUOLUMNE | 31 | 12 | 15 | 1 | 1 | 2 | 0 | 0 |
| VENTURA | 265 | 57 | 144 | 34 | 18 | 11 | 1 | 0 |
| YOLO | 28 | 10 | 15 | 2 | 1 | 0 | 0 | 0 |
| YUBA | 27 | 14 | 6 | 4 | 2 | 1 | _ | 0 |

(A) Sum of columns B through H.

(B) Includes trials for defendants where felony charges were reduced to misdemeanors before the start of trial.

(D) Actions for damages in excess of \$25,000 for physical injury to persons and property, and actions for wrongful death.

(E) Includes eminent domain and civil complaints where the claim is for more than \$25,000.

Notes:

(i) Incomplete data; reports were submitted for less than a full year.
 0 The court reported that no cases occurred in this category.
 The court did not submit a report in this category.

FIGURE3—General Civil Unlimited*
Filings and Dispositions
Fiscal Years 1991–92 Through 2000–01

FIGURE 4—Family Law Filings and Dispositions Fiscal Years 1991–92 Through 2000–01

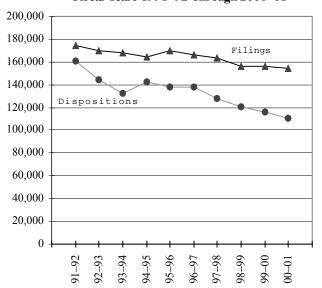


FIGURE 5—Probate and Guardianship Filings and Dispositions Fiscal Years 1991–92 Through 2000–01

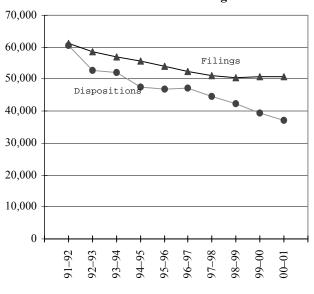
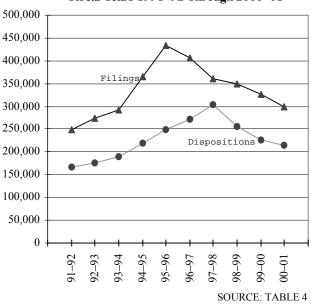


FIGURE 6—Other Civil Petition Filings and Dispositions Fiscal Years 1991–92 Through 2000–01



^{* &}quot;General Civil Unlimited" refers to all general-jurisdiction civil complaints, including all requests for damages in excess of \$25,000.

FIGURE 7—Limited Civil* Filings and Dispositions Fiscal Years 1991–92 Through 2000–01

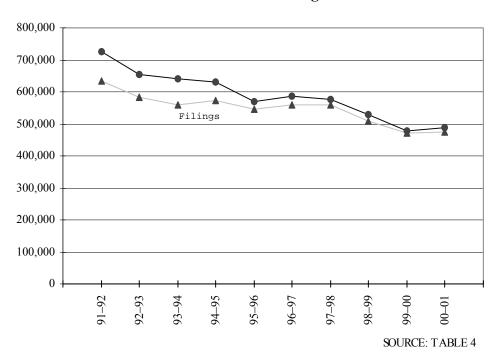
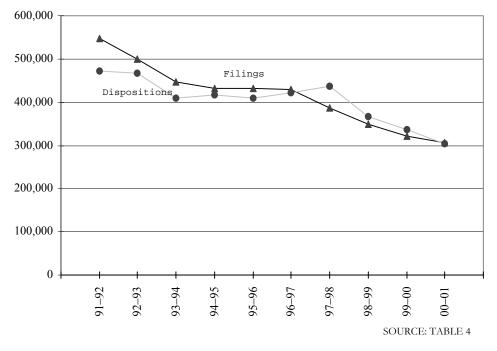


FIGURE 8—Small Claims Filings and Dispositions Fiscal Years 1991–92 Through 2000–01



^{* &}quot;Limited Civil" refers to all civil matters with a value of \$25,000 or less, except small claims.

45

| | | Total | | | | | | | | |
|--------------|--------------|---------|----------|----------|------------|-----------|--------------|---------|---------|---------|
| | | general | Motor | | Other | Other | | | | |
| | Total | civil | vehicle | Other | | civil | | Family | Limited | Small |
| Fiscal year | | | PI/PD/WD | PI/PD/WD | complaints | petitions | Probate | law | civil | claims |
| | (A) | (B) | (C) | (D) | (E) | (F) | (<i>G</i>) | (H) | (I) | (J) |
| Filings | | | | | | | | | | |
| 2000-01 | 1,493,540 | 207,997 | 50,385 | 26,820 | 130,792 | 298,072 | 50,654 | 154,672 | 475,623 | 306,522 |
| 1999–00 | 1,513,598 | 199,256 | 45,782 | 25,359 | 128,115 | 316,096 | 50,750 | 156,078 | 470,768 | 320,650 |
| 1998–99 | 1,592,586 | 179,158 | 44,645 | 25,156 | 109,357 | 348,724 | 50,446 | 156,527 | 508,276 | 349,455 |
| 1997–98 | 1,700,451 | 178,204 | 42,375 | 26,202 | 109,627 | 360,948 | 51,165 | 163,170 | 559,220 | 387,744 |
| 1996–97 | 1,799,785 | 186,044 | 43,947 | 26,152 | 115,945 | 405,373 | 52,355 | 165,846 | 560,140 | 430,027 |
| 1995–96 | 1,831,629 | 196,771 | 47,841 | 29,639 | 119,291 | 433,416 | 54,065 | 169,416 | 546,970 | 430,991 |
| 1994–95 | 1,793,408 | 203,710 | 47,554 | 32,038 | 124,118 | 364,611 | 55,729 | 164,123 | 572,338 | 432,897 |
| 1993–94 | 1,738,323 | 212,974 | 49,513 | 34,048 | 129,413 | 292,816 | 56,923 | 167,956 | 560,724 | 446,930 |
| 1992–93 | 1,795,634 | 209,958 | 55,495 | 35,239 | 119,224 | 274,624 | 58,451 | 169,634 | 584,307 | 498,660 |
| 1991–92 | 1,886,484 | 220,344 | 70,687 | 38,582 | 111,075 | 249,095 | 61,340 | 174,061 | 633,305 | 548,339 |
| Disposition | s | | | | | | | | | |
| 2000-01 | 1,303,927 | 147,430 | 37,511 | 20,261 | 89,658 | 214,138 | 37,172 | 110,771 | 489,825 | 304,591 |
| 1999-00 | 1,353,473 | 159,521 | 40,097 | 22,777 | 96,647 | 224,889 | 39,538 | 115,839 | 477,630 | 336,056 |
| 1998–99 | 1,469,556 | 156,140 | 41,218 | 25,673 | 89,249 | 255,946 | 42,436 | 120,208 | 528,556 | 366,270 |
| 1997–98 | 1,652,680 | 164,349 | 42,849 | 27,254 | 94,246 | 304,203 | 44,458 | 127,509 | 576,270 | 435,891 |
| 1996–97 | 1,636,261 | 172,569 | 46,701 | 29,152 | 96,716 | 271,702 | 47,087 | 137,478 | 586,102 | 421,323 |
| 1995–96 | 1,607,707 | 191,861 | 53,010 | 33,289 | 105,562 | 249,991 | 46,972 | 138,247 | 571,102 | 409,534 |
| 1994–95 | 1,668,346 | 212,381 | 65,658 | 39,861 | 106,862 | 220,248 | 47,555 | 142,126 | 628,936 | 417,100 |
| 1993–94 | 1,658,452 | 234,687 | 76,967 | 43,818 | 113,902 | 190,568 | 51,937 | 132,022 | 640,688 | 408,550 |
| 1992–93 | 1,754,791 | 262,174 | 96,014 | 48,602 | 117,558 | 176,286 | 52,898 | 144,422 | 653,286 | 465,725 |
| 1991–92 | 1,870,370 | 284,613 | 119,026 | 54,985 | 110,602 | 165,929 | 60,616 | 160,813 | 725,629 | 472,770 |
| Dispositions | s per 100 fi | lings | | | | | , | | , | |
| 2000-01 | 87 | 71 | 74 | 76 | 69 | 72 | 73 | 72 | 103 | 99 |
| 1999–00 | 89 | 80 | 88 | 90 | 75 | 69 | 78 | 74 | 101 | 105 |
| 1998–99 | 92 | 87 | 92 | 102 | 82 | 73 | 84 | 77 | 104 | 105 |
| 1997–98 | 97 | 92 | 101 | 104 | 86 | 84 | 87 | 78 | 103 | 112 |
| 1996–97 | 91 | 93 | 106 | 111 | 83 | 67 | 90 | 83 | 105 | 98 |
| 1995–96 | 88 | 98 | 111 | 112 | 88 | 58 | 87 | 82 | 104 | 95 |
| 1994–95 | 93 | 104 | 138 | 124 | 86 | 60 | 85 | 87 | 110 | 96 |
| 1993–94 | 95 | 110 | 155 | 129 | | 65 | 91 | 79 | 114 | 91 |
| 1992–93 | 98 | 125 | 173 | 138 | | 64 | 90 | 85 | 112 | 93 |
| 1991–92 | 99 | 129 | 168 | 143 | 100 | 67 | 99 | 92 | 115 | 86 |

- (A) Sum of C through J.
- (B) C + D + E. "General civil unlimited" refers to all general-jurisdiction civil complaints, including all requests for damages in excess of \$25,000. Does not include columns F, G, H, I, and J.
- (C) Actions for damages in excess of \$25,000 for physical injury to persons and property, and actions for wrongful death related to motor vehicle accidents.
- (D) Actions for damages in excess of \$25,000 for physical injury to persons and property, and actions for wrongful death not related to motor vehicle accidents.
- (I) All civil matters with a value of \$25,000 or less, except small claims.

| | | TD 4 1 | 1 | Ī | | | | | | 1 |
|------------------|-------------------|-----------------|--------------|--------------|--------------|--------------|--------------|-----------------|--------------|---------------|
| | | Total | 3.5 | | 0.1 | 0.1 | | | | |
| | | General | Motor | | Other | Other | | | | ~ |
| | Total | Civil | Vehicle | Other | Civil | Civil | | Family | Limited | Small |
| COUNTY | Civil | Unlimited | PI/PD/WD | PI/PD/WD | Complaints | Petitions | Probate | Law | Civil | Claims |
| | (A) | (B) | (C) | (D) | (E) | (F) | (G) | (H) | (I) | (J) |
| STATEWIDE | 1,493,540 | 207,997 | 50,385 | 26,820 | 130,792 | 298,072 | 50,654 | 154,672 | 475,623 | 306,522 |
| ALAMEDA | 51,941 | 10,481 | 2,363 | 1,305 | 6,813 | 6,361 | 2,594 | 5,666 | 16,582 | 10,257 |
| ALPINE | 83 | 17 | 2 | 4 | 11 | 11 | 6 | 7 | 38 | 4 |
| AMADOR | 1,226 | 305 | 12 | 8 | 285 | 158 | 80 | 244 | 173 | 266 |
| BUTTE | 10,169 | 948 | 331 | 109 | 508 | 2,973 | 684 | 1,148 | 2,947 | 1,469 |
| CALAVERAS | 2,072 | 410 | 27 | 25 | 358 | 683 | 108 | 252 | 381 | 238 |
| COLUSA | 573 | 208 | 19 | 5 | 184 | 59 | 41 | 71 | 129 | 65 |
| CONTRA COSTA | (i) 33,468 | 7,535 | 1,197 | 568 | (i) 5,770 | (i) 3,890 | 1,402 | 4,396 | 9,815 | 6,430 |
| DEL NORTE | 1,465 | 494 | 10 | 12 | 472 | 356 | 65 | 152 | 248 | 150 |
| EL DORADO | 5,769 | 620 | 217 | 197 | 206 | 1,173 | 275 | 578 | 1,068 | 2,055 |
| FRESNO | 31,147 | 6,012 | 1,470 | 573 | 3,969 | 1,717 | 1,199 | 1,984 | 13,043 | 7,192 |
| GLENN | _ | _ | _ | _ | | _ | | | _ | |
| HUMBOLDT | 5,685 | 1,410 | 107 | 99 | 1,204 | 844 | 433 | 757 | 1,193 | 1,048 |
| IMPERIAL | 5,498 | 393 | 130 | 88 | 175 | 2,137 | 172 | 497 | 1,297 | 1,002 |
| INYO | 749 | 47 | 8 | 2 | 37 | 88 | 40 | 303 | 113 | 158 |
| KERN | 28,991 | 2,210 | 741 | 343 | 1,126 | 8,633 | 855 | 3,558 | 9,524 | 4,211 |
| KINGS | 5,929 | 325 | 127 | 72 | 126 | 2,191 | 154 | 623 | 2,016 | 620 |
| LAKE | 2,840 | 226 | 57 | 44 | 125 | 1,179 | 201 | 305 | 566 | 363 |
| LASSEN | 1,275 | 245 | 31 | 13 | 201 | 363 | 82 | 179 | 198 | 208 |
| LOS ANGELES | 495,000 | 54,627 | 14,851 | 9,956 | 29,820 | 106,101 | 12,691 | 38,850 | 177,149 | 105,582 |
| MADERA | 6,093 | 2,920 | 163 | 38 | 2,719 | 1,486 | 222 | 579 | 42 | 844 |
| MARIN | 7,653 | 1,872 | 483 | 246 | 1,143 | 857 | 520 | 1,092 | 1,854 | 1,458 |
| MARIPOSA | 450 | 76 | 17 | 7 | 52 | 161 | 24 | 79 | 77 | 33 |
| MENDOCINO | 3,230 | (i) 410 | 106 | 39 | 265 | 478 | 162 | 473 | 1,099 | 608 |
| MERCED | 9,605 | 503 | 200 | 73 | 230 | 2,415 | 298 | 930 | 3,413 | 2,046 |
| MODOC | (i) 319 | (i) 150 | (i) 0 | (i) 1 | (i) 149 | (i) 17 | (i) 24 | (i) 23 | (i) 35 | (i) 70 |
| MONO | 423 | 123 | 10 | 17 | 96 | 59 | 17 | 54 | 67 | 103 |
| MONTEREY | 12,166 | 3,141 | 411 | 224 | 2,506 | 3,015 | 596 | 1,478 | 1,467 | 2,469 |
| NAPA NEVADA | 3,734 | 1,156 | 139 129 | 58 82 | 959 208 | 443 | 295 221 | 536 | 785 | 519 |
| | 3,387 | 419 | | | | 763 | | 514 | 798 | 672 |
| ORANGE PLACER | 112,593 10,037 | 16,120 1.491 | 4,302 499 | 2,625 193 | 9,193 799 | 16,692 | 1,673 324 | 11,785 1,399 | 36,208 | 30,115 |
| PLUMAS | 904 | 1,491 | 13 | 193 | 42 | 2,454 366 | 59 | 1,399 | 2,305 173 | 2,064 |
| RIVERSIDE | 79,232 | 18,323 | 1.618 | 753 | 15,952 | 7,984 | 2,637 | 8,143 | 24,824 | 154 17,321 |
| SACRAMENTO | 68.179 | 8.971 | 3,587 | 1.426 | 3,958 | 14.024 | 1.768 | 8,442 | 24,824 | 10,850 |
| SAN BENITO | 1,966 | 284 | 53 | 1,426 | 218 | 221 | 1,768 | 362 | 422 | 612 |
| SAN BERNARDINO | 89,508 | 6,154 | 1,626 | 676 | 3,852 | 23,638 | 2,073 | 8,617 | 31,543 | 17,483 |
| SAN DIEGO | 118,596 | 13,077 | 3,615 | 1,619 | 7,843 | 28,050 | 4,218 | 14,082 | 33,196 | 25,973 |
| SAN FRANCISCO | 33,594 | 7,395 | 2,060 | 1,009 | 4,326 | 4,818 | 2,576 | 2,821 | 10,394 | 5,590 |
| SAN JOAQUIN | 27,831 | 7,011 | 846 | 355 | 5,810 | 2,302 | 1,298 | 2,826 | 8,060 | 6,334 |
| SAN LUIS OBISPO | 7,671 | 1,837 | 230 | 145 | 1,462 | 738 | 398 | 1,089 | 2,018 | 1,591 |
| SAN MATEO | 20,327 | 2,931 | 832 | 350 | 1,749 | 3,300 | | 3,017 | 5,824 | 4,004 |
| SANTA BARBARA | 13.289 | 1,710 | 462 | 314 | 934 | 3,547 | 651 | 1,632 | 3,083 | 2,666 |
| SANTA CLARA | 49,501 | 7,878 | 2,381 | 846 | 4,651 | 8,803 | 2,550 | 6,700 | 14,278 | 9,292 |
| SANTA CRUZ | 7,655 | 1,022 | 324 | 120 | 578 | 1,702 | 502 | 1,065 | 1,669 | 1,695 |
| SHASTA | 8,389 | 862 | 314 | 142 | 406 | 2,650 | 392 | 723 | 2,165 | 1,597 |
| SIERRA | 122 | 45 | 2 | 2 | 41 | 27 | 7 | 15 | 13 | 1,377 |
| SISKIYOU | 1,941 | 370 | 28 | 23 | 319 | 646 | 137 | 205 | 359 | 224 |
| SOLANO | 9,718 | 1,612 | 428 | 306 | 878 | 4,068 | 631 | 3,407 | | 227 |
| DOLANO | 2,110 | 1,012 | 740 | 500 | 070 | 7,000 | 031 | 3,707 | _ | |

| | | Total | | | | | | | | |
|------------|-----------|-----------|----------|----------|------------|-----------|--------------|---------|---------|---------|
| | | General | Motor | | Other | Other | | | | |
| | Total | Civil | Vehicle | Other | Civil | Civil | | Family | Limited | Small |
| COUNTY | Civil | Unlimited | PI/PD/WD | PI/PD/WD | Complaints | Petitions | Probate | Law | Civil | Claims |
| | (A) | (B) | (C) | (D) | (E) | (F) | (<i>G</i>) | (H) | (I) | (J) |
| STATEWIDE | 1,493,540 | 207,997 | 50,385 | 26,820 | 130,792 | 298,072 | 50,654 | 154,672 | 475,623 | 306,522 |
| SONOMA | 15,491 | 4,468 | 909 | 412 | 3,147 | 1,648 | 861 | 2,372 | 3,620 | 2,522 |
| STANISLAUS | 21,051 | 2,095 | 717 | 247 | 1,131 | 4,547 | 689 | 2,181 | 7,722 | 3,817 |
| SUTTER | 4,525 | 514 | 240 | 57 | 217 | 1,573 | 195 | 464 | 975 | 804 |
| TEHAMA | 2,772 | 793 | 71 | 27 | 695 | 289 | 176 | 338 | 570 | 606 |
| TRINITY | _ | _ | _ | _ | | _ | _ | _ | _ | _ |
| TULARE | 18,643 | 1,087 | 476 | 161 | 450 | 5,700 | 424 | 2,361 | 6,351 | 2,720 |
| TUOLUMNE | 2,370 | 164 | 61 | 27 | 76 | 690 | 147 | 319 | 527 | 523 |
| VENTURA | 27,761 | 3,176 | 1,047 | 630 | 1,499 | 6,352 | 1,095 | 3,843 | 6,407 | 6,888 |
| YOLO | 5,074 | 507 | 180 | 74 | 253 | 1,389 | 264 | 693 | 1,603 | 618 |
| YUBA | 3,860 | 749 | 106 | 47 | 596 | 1,243 | 132 | 359 | 1,073 | 304 |

(A) Sum of C through J.

(B) C + D + E. "General civil unlimited" is the number of all general-jurisdiction civil complaints, including all requests for

damages in excess of \$25,000, excluding probate and family law.

(C) Actions for damages in excess of \$25,000 for physical injury to persons and property, and actions for wrongful death related to

motor vehicle accidents.

(D) Actions for damages in excess of \$25,000 for physical injury to persons and property, and actions for wrongful death not related

to motor vehicle accidents.

(I) All civil matters with a value of \$25,000 or less, except small claims.

Notes:

(i) Incomplete data; reports were submitted for less than a full year.
 0 The court reported that no cases occurred in this category.
 The court did not submit a report in this category.

| Г Г | | | | | |
|--------------------------------|----------------|----------------|------------|------------|-----------|
| | | Dissolution of | Legal | Nullity of | Combined |
| COUNTY | Total | Marriage | Separation | Marriage | Marital |
| | (A) | (B) | (C) | (D) | (E) |
| STATEWIDE | 154,672 | 143,943 | 6,654 | 2,134 | 1,941 |
| ALAMEDA | 5,666 | 5,341 | 188 | 137 | |
| ALPINE | 7 | 7 | 0 | 0 | |
| AMADOR | 244 | 224 | 14 | 6 | |
| BUTTE | 1,148 | 1,056 | 61 | 31 | |
| CALAVERAS | 252 | 236 | 15 | 1 | |
| COLUSA | 71 | 68 | 3 | 0 | |
| CONTRA COSTA | 4,396 | 4,396 | 0 | 0 | |
| DEL NORTE | 152 | 150 | _ | 2 | |
| EL DORADO | 578 | 536 | 36 | 6 | |
| FRESNO | (i) 1,984 | (i) 888 | (i) 66 | (i) 8 | (i) 1,022 |
| GLENN | _ | _ | _ | _ | |
| HUMBOLDT | 757 | 705 | 37 | 15 | |
| IMPERIAL | 497 | 485 | 7 | 5 | |
| INYO | 303 | 302 | 1 | 0 | |
| KERN | 3,558 | 3,320 | 125 | 113 | |
| KINGS | 623 | 605 | 13 | 5 | |
| LAKE | 305 | 287 | 13 | 5 | |
| LASSEN | 179 | 81 | 4 | 3 | 91 |
| LOS ANGELES | 38,850 | 37,890 | 643 | 317 | |
| MADERA | 579 | 539 | 30 | 10 | |
| MARIN | 1,092 | 1,047 | 28 | 17 | |
| MARIPOSA | 79 | 70 | 3 | 6 | |
| MENDOCINO | 473 | 443 | 20 | 10 | |
| MERCED | 930 | 888 | 30 | 12 | |
| MODOC | (i) 23 | (i) 23 | (i) 0 | (i) 0 | |
| MONO | 54 | 52 | 2 | | |
| MONTEREY | 1,478 | 1,435 | 27 | 16 | |
| NAPA | 536 | 499 | 29 | 8 | |
| NEVADA | 514 | 466 | 38 | 10 | |
| ORANGE | 11,785 | 11,785 | 0 | 0 | |
| PLACER | 1,399 | 1,295 | 80 | 24 | |
| PLUMAS | 84 | 78 | 3 | 3 | |
| RIVERSIDE | 8,143 | 7,700 | 313 | 130 | |
| SACRAMENTO | 8,442 | 7,929 | 186 | 327 | |
| SAN BENITO | 362 | 356 | 4 | 2 | |
| SAN BERNARDINO | 8,617 | 8,218 | 269 | 130 | |
| SAN DIEGO | 14,082 | 13,353 | 500 | 229 | |
| SAN FRANCISCO | 2,821 | 2,667 | 83 | 71 40 | |
| SAN JOAQUIN SAN LUIS OBISPO | 2,826 1,089 | 2,700 | 86 | | |
| | | 1,015 | 2.741 | 20 | |
| SAN MATEO | 3,017 | 274 1,544 | 2,741 | 2 25 | |
| SANTA GLABA | 1,632 6,700 | | 63 178 | 130 | |
| SANTA CLARA SANTA CRUZ | 1,065 | 6,392 999 | 51 | 150 | |
| SHASTA | 723 | 78 | 6 | 2 | 637 |
| SIERRA | 15 | 15 | _ | ۷. | 037 |
| SISKIYOU | 205 | 196 | 4 | 5 | |
| SOLANO | 3,407 | 3,269 | 94 | 44 | |
| SONOMA | 2,372 | 2,199 | 124 | 49 | |
| STANISLAUS | 2,372 | 2,199 | 107 | 32 | |
| SUTTER | 464 | 451 | 5 | 8 | |
| TEHAMA | 338 | 315 | 15 | 8 | |

| COUNTY | Total (A) | Dissolution of Marriage (B) | U | • | |
|----------|-----------|-----------------------------------|-----|----|-----|
| TRINITY | _ | _ | | | |
| TULARE | 2,361 | 2,361 | 0 | 0 | |
| TUOLUMNE | 319 | 305 | 9 | 5 | |
| VENTURA | 3,843 | 3,512 | 242 | 89 | |
| YOLO | 693 | 693 | 0 | 0 | |
| YUBA | 359 | 163 | 4 | 1 | 191 |

(A) Sum of B through E.

(E) "Combined marital" represents the family law cases filed during the fiscal year in courts that were not able to distinguish

among dissolution, separation, and nullity filings.

Notes:

(i) Incomplete data; reports were submitted for less than a full year.

The court reported that no cases occurred in this category.

The court did not submit a report in this category.

| 1 | | T . 1 | 1 | | 1 | 1 | | 1 | | |
|----------------------------|----------------|--------------------|---------------------|----------------|----------------|------------------|----------------|------------------|------------------------|--------------------|
| | | Total | Motor | | Othor | Other | | | | |
| | T-4-1 | General | Motor | 041 | Other | Civil | | F31 | T ::4 | C11 |
| COUNTY | Total Civil | Civil Unlimited | Vehicle PI/PD/WD | Other PI/PD/WD | Civil | Petitions | Probate | Family | Limited Civil | Small Claims |
| COUNTI | (A) | (B) | (C) | (D) | Complaints (E) | (F) | (G) | Law (H) | (I) | (J) |
| CIT A PROVINCE | ` ′ | \ / | 1 / | | ` ' | ` ′ | \ / | 1 / | | ` ' |
| STATEWIDE | 1,303,927 | 147,430 | 37,511 | 20,261 | 89,658 | 214,138 | 37,172 | 110,771 | 489,825 | 304,591 |
| ALAMEDA | 41,452 | 7,045 | 648 | 1512 | 4,885 | 2,017 | 1,702 | 2,066 | 18,377 | 10,245 |
| ALPINE | 12 | 2 2 2 2 2 | 0 | 0 | 225 | 25 | 2 | 70 | 5 | 202 |
| AMADOR | 718 | 260 | 16 | 9 | 235 | 35 | 23 | 79 | 118 | 203 |
| BUTTE | 8,800 | 765 | 308 | 115 | 342 | 2,081 | 644 | 976 | 2,950 | 1,384 |
| CALAVERAS COLUSA | 1,930 545 | 481 201 | 22 25 | 11 | 448 171 | 669 | 108 | 192 | 266 133 | 214 61 |
| | | | | 5 | | (:) 21 | (:) 0 | 63 | | 6,749 |
| CONTRA COSTA | (i) 16,646 | 17 | 6 | 4 | (i) 7 | (i) 21 | (i) 0 | | 9,859 | |
| DEL NORTE | 911 | 414 520 | 2 | 1 | 411 | 136 | 24 | 98 | 165 | 74 |
| EL DORADO | 4,944 | 539 | 195 | 61 | 283 | 811 | 219 | 449 | 937 | 1,989 |
| FRESNO | (i) 24,320 | 3,930 | 1,386 | 60 | 2,484 | 263 | 803 | (i) 1,081 | 12,353 | 5,890 |
| GLENN | | 1 200 | 92 | 107 | 1 000 | 745 | 451 | | 1 150 | |
| HUMBOLDT | 5,201 | 1,280 | 83 | 107 | 1,090 | 745 | 451 | 668 | 1,159 | 898 |
| IMPERIAL | 3,858 | 279 | 102 | 75 | 102 | 1,464 | 85 | 378 | 847 | 805 |
| INYO | 958 | 2 110 | 5 | 6 | 29 | 134 | 34 | 460 | 116 | 174 |
| KERN | 28,126 | 2,110 | 658 | 348 | 1,104 | 8,241 | 499 | 3,076 | 9,881 | 4,319 |
| KINGS | 5,244 | 189 | 77 | 36 | 76 | 1,788 | 112 | 556 | 2,008 | 591 |
| LAKE | 2,930 | 219 | 76 | 32 | 111 | 1,197 | 160 | 339 | 647 | 368 |
| LASSEN | 1,186 | 235 | 41 | 14 | 180 | 355 | 55 | 143 | 174 | 224 |
| LOS ANGELES | 447,561 | 26,187 | 8,604 | 5,365 | 12,218 1477 | 81,044 1233 | 11,408 274 | 24,912 482 | 197,001 | 107,009 |
| MADERA | 4,321 | 1,638 | 119 | 42 | | | | | 33 | 661 |
| MARIN MARIPOSA | 7,728 | 1,852 | 423 10 | 260 | 1,169 56 | 1102 159 | 493 10 | 1083 | 1,848 108 | 1,350 |
| MENDOCINO | 2,389 | 75 | | | | | | (i) 292 | | (i) 406 |
| MERCED | | 137 374 | (i) 50 140 | (i) 1 | (i) 86 131 | (i) 242 2.041 | (i) 215 212 | (i) 382 | (i) 1,007 | 2.025 |
| MODOC | 8,314 | | | 103 | | , - | | 734 | 2,928 | , |
| MONO | (i) 236 262 | (i) 121 62 | (i) 1 11 | (i) 3 22 | (i) 117 29 | (i) 5 | (i) 19 0 | (i) 6 28 | (i) 28 58 | (i) 57 96 |
| MONTEREY | 11,449 | 3,138 | 424 | 196 | 2,518 | 18 3,110 | 462 | 1,179 | 1,603 | 1,957 |
| NAPA | 3,223 | 888 | 149 | 78 | , | 3,110 | 192 | 535 | 736 | 485 |
| NEVADA | 2,997 | 280 | 97 | 52 | 661 131 | 713 | 169 | 437 | 699 | 699 |
| ORANGE | 103,097 | 14,131 | 4,168 | 2,551 | 7,412 | 8,566 | 153 | 6,238 | 36,548 | 37,461 |
| PLACER | 9,235 | 1.124 | 4,108 | 169 | 505 | 2,879 | 360 | 954 | 2.065 | 1,853 |
| PLUMAS | 655 | 1,124 | 12 | 6 | 26 | 2,879 | 26 | 78 | 170 | 1,833 |
| RIVERSIDE | 64,152 | 16,926 | 1,330 | 613 | 14,983 | 2,930 | 1.001 | 4,349 | 22,599 | 16,347 |
| SACRAMENTO | 51,934 | 6,786 | 3.062 | 1.207 | 2,517 | 6,671 | 1,001 | 5,126 | 22,399 | 8,440 |
| SAN BENITO | 1,491 | 211 | 5,002 | 3 | 2,317 | 109 | 44 | 218 | 378 | 531 |
| SAN BERNARDINO | 78,249 | 7,025 | 2,156 | 829 | 4,040 | 18,016 | 1,417 | 6,818 | 28,220 | 16,753 |
| SAN DIEGO | 115,583 | 12,659 | 3,521 | 1.517 | 7,621 | 24.721 | 2,851 | 16,479 | 32,978 | 25,895 |
| SAN FRANCISCO | 26,980 | 3,255 | (i) 1,007 | (i) 810 | (i) 1,438 | 2,823 | 2,577 | 2,910 | 10.035 | 5,380 |
| SAN JOAQUIN | 24,376 | 5,805 | 557 | 258 | 4,990 | 1,490 | 1,007 | 2,446 | 7,617 | 6,011 |
| SAN LUIS OBISPO | 8,409 | 1,717 | 220 | 141 | 1,356 | 575 | 332 | 1,210 | 3,011 | 1,564 |
| ~ | | | | | | | -0.0 | | | |
| SAN MATEO SANTA BARBARA | (i) 6,166 | 2,457 (i) 237 | (i) 67 | (i) 48 | (i) 122 | 836 (i) 547 | 689 (i) 106 | 1,832 (i) 185 | (i) 4,767 (i) 2,555 | 3,303 (i) 2,536 |
| SANTA CLARA | 49,907 | 7,479 | 2,402 | 990 | 4,087 | 8,813 | 3,131 | 6,734 | 13,945 | 9,805 |
| SANTA CLARA SANTA CRUZ | 9,014 | 1,823 | 562 | 295 | 966 | 1,465 | 449 | 1,515 | 2,100 | 1,662 |
| SHASTA | 6,959 | 647 | 224 | 133 | 290 | 2,462 | 84 | 768 | 1,832 | 1,166 |
| SIERRA | 49 | 8 | 1 | 0 | 7 | | 5 | 3 | 7 | 9 |
| SISKIYOU | 1,283 | 395 | 22 | 19 | 354 | 176 | 47 | 201 | 306 | 158 |
| SOLANO | 7,139 | 1,135 | 385 | 330 | 420 | | 536 | 1,809 | 500 | 136 |
| BOLAINO | 7,139 | 1,133 | 363 | 330 | 420 | 3,039 | 550 | 1,009 | | |

| | | Total | | | | | | | | |
|------------|-----------|-----------|----------|----------|------------|-----------|--------------|---------|---------|---------|
| | | General | Motor | | Other | Other | | | | |
| | Total | Civil | Vehicle | Other | Civil | Civil | | Family | Limited | Small |
| COUNTY | Civil | Unlimited | PI/PD/WD | PI/PD/WD | Complaints | Petitions | Probate | Law | Civil | Claims |
| | (A) | (B) | (C) | (D) | (E) | (F) | (<i>G</i>) | (H) | (I) | (J) |
| STATEWIDE | 1,303,927 | 147,430 | 37,511 | 20,261 | 89,658 | 214,138 | 37,172 | 110,771 | 489,825 | 304,591 |
| SONOMA | 14,182 | 3,667 | 819 | 360 | 2,488 | 932 | 657 | 2,122 | 4,247 | 2,557 |
| STANISLAUS | 21,925 | 1,682 | 640 | 244 | 798 | 4,901 | 617 | 1,697 | 9,862 | 3,166 |
| SUTTER | 4,508 | 430 | 180 | 56 | 194 | 1,477 | 187 | 495 | 1057 | 862 |
| TEHAMA | 2,145 | 688 | 52 | 18 | 618 | 137 | 120 | 256 | 473 | 471 |
| TRINITY | _ | | _ | _ | _ | _ | | _ | _ | _ |
| TULARE | 10,442 | 636 | 292 | 86 | 258 | 96 | 4 | 1,332 | 6,439 | 1,935 |
| TUOLUMNE | 2,743 | 219 | 57 | 37 | 125 | 879 | 123 | 244 | 482 | 796 |
| VENTURA | 24,645 | 2,901 | 955 | 555 | 1,391 | 5,544 | 706 | 3,616 | 5,992 | 5,886 |
| YOLO | 3,772 | 110 | 7 | 29 | 74 | 1,708 | 169 | 57 | 1,166 | 562 |
| YUBA | 4,297 | 475 | 70 | 48 | 357 | 1420 | 138 | 622 | 1,236 | 406 |

(A) Sum of C through J.

(B) C + D + E. "General civil unlimited" is the number of all general-jurisdiction civil complaints, including all requests for

damages in excess of \$25,000, excluding probate and family law.

(C) Actions for damages in excess of \$25,000 for physical injury to persons and property, and actions for wrongful death related

to motor vehicle accidents.

(D) Actions for damages in excess of \$25,000 for physical injury to persons and property, and actions for wrongful death not

related to motor vehicle accidents.

(I) All civil matters with a value of \$25,000 or less, except small claims.

Notes:

(i) Incomplete data; reports were submitted for less than a full year.
 The court reported that no cases occurred in this category.
 The court did not submit a report in this category.

| | | Dissolution of | Legal | Nullity | Combined |
|-----------------|-----------|----------------|------------|-------------|----------|
| COUNTY | Total | Marriage | Separation | of Marriage | Marital |
| | (A) | (B) | (C) | (D) | (E) |
| STATEWIDE | 110,771 | 104,118 | 3,757 | 1,456 | 1,440 |
| ALAMEDA | 2,066 | 1,982 | 45 | 39 | |
| ALPINE | 0 | 0 | 0 | 0 | |
| AMADOR | 79 | 79 | 0 | 0 | |
| BUTTE | 976 | 905 | 41 | 30 | |
| CALAVERAS | 192 | 153 | 5 | 1 | 33 |
| COLUSA | 63 | 46 | 3 | 0 | 14 |
| CONTRA COSTA | _ | | _ | _ | |
| DEL NORTE | 98 | 98 | | | |
| EL DORADO | 449 | 440 | 6 | 3 | |
| FRESNO | (i) 1,081 | (i) 988 | (i) 23 | (i) 14 | (i) 56 |
| GLENN | (1) 1,001 | (1) 700 | (1) 23 | (1) 14 | (1) 50 |
| HUMBOLDT | 668 | 647 | 16 | 5 | |
| IMPERIAL | 378 | 364 | 10 | 4 | |
| INYO | 460 | 456 | 2 | 2 | |
| KERN | 3,076 | 2,947 | 33 | 96 | |
| KINGS | 556 | 551 | 3 | 2 | |
| LAKE | 339 | 322 | 10 | 7 | |
| LASSEN | 143 | 64 | 1 | 1 | 77 |
| LOS ANGELES | 24,912 | 24,706 | 60 | 146 | - // |
| MADERA | 482 | 470 | 3 | 9 | |
| MARIN | 1,083 | 1009 | 57 | 17 | |
| MARIPOSA | 55 | 54 | | 1 | |
| MENDOCINO | (i) 382 | (i) 362 | (i) 11 | 9 | |
| MERCED | 734 | 713 | 7 | 14 | |
| MODOC | (i) 6 | (i) 6 | (i) 0 | (i) 0 | |
| MONO | 28 | 28 | (1) 0 | (1) 0 | |
| MONTEREY | 1,179 | 1,164 | 9 | 6 | |
| NAPA | 535 | 512 | 15 | 8 | |
| NEVADA | 437 | 413 | 18 | 6 | |
| ORANGE | 6,238 | 6,238 | 0 | 0 | |
| PLACER | 954 | 896 | 44 | 14 | |
| PLUMAS | 78 | 75 | 1 | 2 | |
| RIVERSIDE | 4,349 | 4,221 | 71 | 57 | |
| SACRAMENTO | 5,126 | 4,825 | 111 | 190 | |
| SAN BENITO | 218 | 218 | | | |
| SAN BERNARDINO | 6,818 | 6,728 | 40 | 50 | |
| SAN DIEGO | 16,479 | 15,614 | 568 | 297 | |
| SAN FRANCISCO | 2,910 | 2,896 | 2 | 12 | |
| SAN JOAQUIN | 2,446 | 2,327 | 80 | 39 | |
| SAN LUIS OBISPO | 1,210 | 669 | 12 | 14 | 515 |
| SAN MATEO | 1,832 | 0 | 1832 | _ | 313 |
| SANTA BARBARA | (i) 185 | (i) 172 | (i) 11 | (i) 2 | |
| SANTA CLARA | 6,734 | 6,398 | 226 | 110 | |
| SANTA CRUZ | 1,515 | 1,414 | 79 | 22 | |
| SHASTA | 768 | 431 | 27 | 10 | 300 |
| SIERRA | 3 | 3 | | | 500 |
| SISKIYOU | 201 | 171 | 0 | 3 | 27 |
| SOLANO | 1,809 | 1,733 | 31 | 45 | |

| | | Dissolution of | Legal | Nullity | Combined |
|------------|---------|----------------|------------|-------------|----------|
| COUNTY | Total | Marriage | Separation | of Marriage | Marital |
| | (A) | (B) | (C) | (D) | (E) |
| STATEWIDE | 110,771 | 104,118 | 3,757 | 1,456 | 1,440 |
| SONOMA | 2,122 | 1,998 | 80 | 44 | |
| STANISLAUS | 1,697 | 1,668 | 17 | 12 | |
| SUTTER | 495 | 470 | 14 | 11 | |
| TEHAMA | 256 | 215 | 11 | 4 | 26 |
| TRINITY | _ | _ | | _ | |
| TULARE | 1,332 | 1,324 | 0 | 8 | |
| TUOLUMNE | 244 | 238 | 3 | 3 | |
| VENTURA | 3,616 | 3,427 | 117 | 72 | |
| YOLO | 57 | 42 | 0 | 15 | |
| YUBA | 622 | 228 | 2 | 0 | 392 |

Sum of B through E. (A)

"Combined marital" represents the family law cases disposed during the fiscal year in courts that were not able to distinguish among dissolution, separation, and nullity dispositions. (E)

Notes:

Incomplete data; reports were submitted for less than a full year. The court reported that no cases occurred in this category. 0 The court did not submit a report in this category.

| Number of dispositions | | | | | | | |
|-----------------------------------|-----------|----------------|--------------------|---------|----------|--|--|
| - | | Dismissals for | Other | Aftei | er trial | | |
| | Reported | delay in | before | | | | |
| Type of proceeding | total | prosecution | trial ^a | By jury | By court | | |
| | (A) | (B) | (C) | (D) | (E) | | |
| (1) All civil | 1,303,927 | 100,170 | 769,922 | 2,829 | 431,006 | | |
| (2) Total general civil unlimited | 147,430 | 7,880 | 128,718 | 1,912 | 8,920 | | |
| (3) Total PI/PD/WD | 57,772 | 3,470 | 51,609 | 1,097 | 1,596 | | |
| (4) Motor vehicles | 37,511 | 2,198 | 34,032 | 539 | 742 | | |
| (5) Other | 20,261 | 1,272 | 17,577 | 558 | 854 | | |
| (6) Other civil complaints | 89,658 | 4,410 | 77,109 | 815 | 7,324 | | |
| (7) Probate | 37,172 | 286 | 9,663 | 18 | 27,205 | | |
| (8) Family law | 110,771 | 5,193 | 62,469 | | 43,109 | | |
| (9) Other civil petitions | 214,138 | 11,000 | 97,443 | 82 | 105,613 | | |
| (10) Limited civil | 489,825 | 41,865 | 380,571 | 817 | 66,572 | | |
| (11) Small claims | 304,591 | 33,946 | 91,058 | _ | 179,587 | | |

| Percentage of dispositions | | | | | | | |
|-----------------------------------|-------|----------------|--------------------|---------|-------------|--|--|
| | | Dismissals for | Other | After | After trial | | |
| | | delay in | before | | | | |
| Type of proceeding | Total | prosecution | trial ^a | By jury | By court | | |
| | (A) | (B) | (C) | (D) | (E) | | |
| (1) All civil | 100% | 7.7% | 59.0% | 0.2% | 33.1% | | |
| (2) Total general civil unlimited | 100% | 5.3% | 87.3% | 1.3% | 6.1% | | |
| (3) Total PI/PD/WD | 100% | 6.0% | 89.3% | 1.9% | 2.8% | | |
| (4) Motor vehicles | 100% | 5.9% | 90.7% | 1.4% | 2.0% | | |
| (5) Other | 100% | 6.3% | 86.8% | 2.8% | 4.2% | | |
| (6) Other civil complaints | 100% | 4.9% | 86.0% | 0.9% | 8.2% | | |
| (7) Probate | 100% | 0.8% | 26.0% | 0.0% | 73.2% | | |
| (8) Family law | 100% | 4.7% | 56.4% | | 38.9% | | |
| (9) Other civil petitions | 100% | 5.1% | 45.5% | 0.0% | 49.3% | | |
| (10) Limited civil | 100% | 8.5% | 77.7% | 0.2% | 13.6% | | |
| (11) Small claims | 100% | 11.1% | 29.9% | | 59.0% | | |

(A) Sum of B through E. Percentages may not add to total due to rounding.

Row Key:

- (1) Sum of (4) through (11).
- (2) Sum of (4) through (6).
- (3) Sum of (4) and (5).
- (4) Actions for damages in excess of \$25,000 for physical injury to persons and property, and actions for wrongful death related to motor vehicle accidents.
- (5) Actions for damages in excess of \$25,000 for physical injury to persons and property, and actions for wrongful death not related to motor vehicle accidents.

Notes:

- ^a "Other before trial" includes other dismissals and transfers, summary judgments, and all other judgments before trial.
- There are no jury trials in family law and small claims.

| C | | | | | After Trial | | |
|--|-----------|------------|----------------------|--------------------|-------------|-----------|--|
| C | | | Dismissals for Delay | | | | |
| STATEWIDE | COUNTY | | in Prosecution | Other Before Trial | | By Court | |
| ALAMEDA 41,452 2,273 29,265 19 9,792 AMADOR 12 0 3 0 0 3 AMADOR 718 6 2273 1 1 433 BUTTE 8,800 2 5,968 27 2,800 COLUSA 5,968 27 2,800 COLUSA 5,968 27 2,800 COLUSA 5,968 10 409 2 133 COLUSA 5,968 10 409 2 133 COLUSA 5,968 10 409 2 133 COLUSA 5,968 11 40 409 2 133 COLUSA 5,968 11 39 740 0 133 ED TORTE 911 39 740 0 133 EL DORADO 4,944 637 2,140 14 2,155 ERESNO (i) 24,320 (i) 132 (i) 18,808 (i) 19 (i) 5,56 ERESNO (i) 24,320 (i) 132 (i) 18,808 (i) 19 (i) 5,56 ERESNO (i) 24,330 (i) 132 (i) 18,808 (i) 19 (i) 5,56 ERESNO (i) 24,330 (i) 132 (i) 18,808 (i) 19 (i) 5,56 ERESNO (i) 33 4,058 34 1,1,077 ERESTAL 3,858 389 1,928 4 1,553 ERESNO (i) 3,608 177 558 1 222 ERESNO (i) 4,544 520 3,568 12,219 70 12,222 ERESNO (i) 4,544 520 3,555 3 1,198 ELASSEN 28,126 3,668 12,219 70 12,225 ERESNO 11,186 11 803 1 1,381 ELASSEN 1,186 11 803 1 1,37 ELASSEN 1,186 11 803 1 1,37 ELASSEN 1,186 11 803 1 1 37 ELASSEN 4,7,561 39,873 225,001 707 181,988 ELASSEN 1,186 11 803 1 1 37 ELASSEN 4,7,561 39,873 225,001 707 181,988 ERESNO 2,330 10 1,7,26 13 1,188 ELASSEN 1,186 11 803 1 1 37 ELOS ANGELES 447,561 39,873 225,001 707 181,988 ERESNO 2,389 123 1,841 3 3 42 ELASSEN 4,4321 49 2,673 28 1,57 ELASSEN 1,186 11 803 1 1 37 ELOS ANGELES 447,561 39,873 225,001 707 181,988 ERESNO 3,223 6 2,756 3,756 38 1,257 ELASSEN 1,186 11 803 1 1 37 ELOS ANGELES 447,561 39,873 225,001 707 181,988 ERESNO 3,223 6 2,756 7 5,756 38 1,257 ERESNO 3,223 6 2,756 7 5,756 38 1,257 ERESNO 3,223 6 2,756 7 20 4,277 ERESNO 3,223 6 2,756 7 20 4,277 ERESNO 3,223 6 2,756 7 2,242 ERECED 3,344 5,344 | | ` ' | (B) | ` ' | \ / | (E) | |
| ALPINE 12 0 3 0 9 9 1 18 6 273 1 1 433 AMADOR 718 6 273 1 1 433 BUTTE 8,800 2 2 5,568 27 2 5,568 27 2 5,568 27 2 5,568 27 2 5,568 2 2 5,568 2 2 7 2,800 2 2 5,568 2 2 7 2,800 2 2 5,568 2 2 7 2 2 5,568 2 2 7 2 2 5,568 2 2 7 2 2 5,568 2 2 7 2 2 5,568 2 2 7 2 2 5,568 2 2 7 2 2 5,568 2 2 2 5,568 2 2 2 5,568 2 2 2 5,568 2 2 2 2 2 5,568 2 2 2 2 2 2 2 2 2 2 2 2 2 2 2 2 2 2 2 | STATEWIDE | / / | / | , | | 431,006 | |
| AMADOR 718 6 273 1 438 BUTTE 8,800 2 5,968 27 2,506 CALAVERAS 1,930 231 1,140 2 555 COLUSA 545 0 409 2 133 COLUSA 545 0 409 2 133 COLUSA 545 0 409 2 1 134 CONTRA COSTA (i) 16,646 (i) 282 (i) 11,345 (i) 40 (i) 4,979 DEL NORTE 911 39 740 0 133 EL DORADO 4,944 637 2,140 14 2,155 FRESNO (i) 24,320 (i) 132 (i) 18,808 (i) 19 (i) 5,36 GLENN ——————————————————————————————————— | | | | 29,265 | | , | |
| BUTTE | | | | | | | |
| CALAVERAS (1930) (231) (1), 140) (2) (557) COUSA (3) (4) (4) (4) (9) (1) (1) (1) (1) (1) (1) (1 | | | | | | 438 | |
| COLUSA COLUSA CONTRA COSTA (i) 16,646 (i) 282 (i) 11,345 (i) 40 (i) 4,97 DEL NORTE 911 39 740 0 133 EL DORADO 4,944 637 2,140 14 2,155 EL DORADO (i) 4,944 637 2,140 14 2,155 EL DORADO (i) 24,320 (i) 132 (i) 18,808 (i) 19 (i) 5,56 ELENN | _ | , | | | | , | |
| CONTRA COSTA (i) 16.646 (i) 282 (i) 11,345 (i) 40 (i) 4,977 DEL NORTE 911 39 740 0 132 LAVA 14 2,155 FRESNO (i) 24,320 (i) 132 (i) 18,808 (i) 19 (i) 5,366 GLENN | | · · | | , . | | | |
| DEL NORTE 911 39 740 0 133 EL DORADO 4,944 637 2,140 14 2,155 FRESNO (1) 24,320 (1) 132 (1) 18,808 (1) 19 (1) 5,36 GLENN ——————————————————————————————————— | | | | | = | | |
| EL DORADO | | (/ / | () | | | (/ / | |
| FRESNO (i) 24,320 (i) 132 (i) 18,808 (i) 19 (i) 5,36 (ILEN) ———————————————————————————————————— | | | | | | | |
| GLENN | | , | | | | | |
| HUMBOLDT 5.201 33 4,058 34 1,077 IMPERIAL 3,858 389 1,928 4 1,537 INYO 958 177 558 1 222 KERN 28,126 3,608 12,219 70 12,225 KERN 28,126 3,608 12,219 70 12,225 KIROS 5.244 520 3,525 3 1,196 LAKE 2,930 10 1,726 13 1,18 1,48 LASSEN 1,186 11 803 1 3,18 LASSEN 1,186 11 803 1 37 LOS ANGELES 447,561 39,873 225,001 707 181,98 MADERA 4,321 49 2,673 28 1,57 MARIN 7,728 675 5,756 38 1,255 MARIN 7,728 675 6,756 38 1,255 MARIN 7,728 675 6,756 38 1,255 MARIPOSA 445 1 307 1 133 MENDOCINO 2,389 123 1,841 3 4 2,24 MERCED 8,314 514 5,704 5 2,091 MODOC (0) 236 (0) 21 (0) 167 (0) 1 (0) 4 MONO 262 45 138 3 7.7 MONOTEREY 11,449 883 6,267 20 4,275 NAPA 3,223 6 6 2,756 7 45 NEVADA 2,997 77 2,354 10 556 NEVADA 3,223 6 6 2,756 7 456 NEVADA 2,997 77 2,354 10 556 NEVADA 3,223 6 6 2,756 7 456 NEVADA 3,223 6 6 2,756 7 7 4,556 NEVADA 3,224 1,227 NEVADA 3,225 1,227 NEVADA 3,225 NEVADA 3,2 | | (i) 24,320 | (i) 132 | (i) 18,808 | (i) 19 | (i) 5,361 | |
| IMPERIAL 3.858 389 | | _ | _ | | _ | _ | |
| INYO | | | | , | | 1,076 | |
| KERN 28,126 3,608 12,219 70 12,229 KINGS 5,244 520 3,525 3 1,198 LAKE 2,930 10 1,726 13 1,18 LASSEN 1,186 11 803 1 37. LOS ANGELES 447,561 39,873 225,001 707 181,98 MADERA 4,321 49 2,673 28 1,57 MARIN 7,728 675 5,756 38 1,259 MARIPOSA 445 1 307 1 13 MENDOCINO 2,389 123 1,841 3 422 MERCED 8,314 514 5,704 5 2,99 MODO (256 ()21 ()167 ()1 ()1 ()1 ()1 ()1 ()1 ()1 ()1 ()1 ()1 ()1 ()1 ()1 ()1 ()2 ()2 4,279 ()2 ()2 4,279 | | | | · | | | |
| KINGS | | | | | 1 | | |
| LAKE 2,930 10 1,726 13 1,18 LASSEN 1,186 11 803 1 37 LOS ANGELES 447,561 39,873 225,001 707 181,98 MADERA 4,321 49 2,673 28 1,57 MARIN 7,728 675 5,756 38 1,25 MARIPOSA 4445 1 307 1 13 MENDOCINO 2,389 123 1,841 3 422 MERCED 8,314 514 5,704 5 2,09 MODOC (j) 236 (j) 21 (j) 167 (j) 1 (j) 4 MONO 262 45 138 3 7 MONTEREY 11,449 883 6,267 20 4,27 NEVADA 2,997 77 2,354 10 55 ORANGE 103,097 18,074 49,740 355 34,92 PLACER 9,235 | | , | , | | | , | |
| LASSEN | | , | | | | | |
| LOS ANGELES 447,561 39,873 225,001 707 181,980 MADERA 4,321 49 2,673 28 1,571 MARIN 7,728 675 5,756 38 1,255 MARIPOSA 445 1 307 1 133 MENDOCINO 2,389 123 1,841 3 422 MERCED 8,314 514 5,704 5 2,091 MODOC (i) 236 (i) 21 (i) 167 (i) 1 (i) 4 MONO 262 45 138 3 7 MONTEREY 11,449 883 6,267 20 4,275 NAPA 3,223 6 2,756 7 4,55 NEVADA 2,997 77 2,354 10 55 ORANGE 103,097 18,074 49,740 355 34,925 PLACER 9,235 349 6,619 7 2,266 PLAGER 9,235 <td></td> <td>/</td> <td></td> <td></td> <td></td> <td></td> | | / | | | | | |
| MADERA 4,321 49 2,673 28 1,571 MARIN 7,728 675 5,756 38 1,255 MARIPOSA 445 1 307 1 133 MENDOCINO 2,389 123 1,841 3 422 MERCED 8,314 514 5,704 5 2,099 MODOC (i) 236 (i) 211 (i) 167 (i) 1 (i) 4 MONO 262 45 138 3 7 MONTEREY 11,449 883 6,267 20 4,279 NAPA 3,223 6 2,756 7 455 NEVADA 2,997 77 2,354 10 555 ORANGE 103,097 18,074 49,740 355 34,922 PLACER 9,235 349 6,619 7 2,266 PLUMAS 655 84 492 0 75 SACRAMENTO 51,934 1,5 | | | | | | | |
| MARIN 7,728 675 5,756 38 1,259 MARIPOSA 445 1 307 1 133 MENDOCINO 2,389 123 1,841 3 422 MERCED 8,314 514 5,704 5 2,09 MODOC (i) 236 (i) 21 (i) 167 (i) 1 (i) 47 MONO 262 45 138 3 7 MONTEREY 11,449 883 6,267 20 4,275 NAPA 3,223 6 2,756 7 452 NEVADA 2,997 77 2,354 10 556 ORANGE 103,097 18,074 49,740 355 34,922 PLACER 9,235 349 6,619 7 2,266 PLUMAS 655 84 492 0 75 RIVERSIDE 64,152 3,206 40,186 89 20,67 SAN BERNATOINO 78,249 | | · · | | | | | |
| MARIPOSA 445 1 307 1 136 MENDOCINO 2,389 123 1,841 3 422 MERCED 8,314 514 5,704 5 2,09 MODOC (i) 236 (i) 21 (i) 167 (i) 1 (i) 4 MONO 262 45 138 3 7 MONTEREY 11,449 883 6,267 20 4,275 NEVADA 3,223 6 2,756 7 455 NEVADA 2,997 77 2,354 10 556 ORANGE 103,097 18,074 49,740 355 34,922 PLACER 9,235 349 6,619 7 2,260 PLUMAS 655 84 492 0 7 RIVERSIDE 64,152 3,206 40,186 89 20,671 SACRAMENTO 51,934 1,575 24,449 83 25,822 SAN BERNARDINO 78,24 | | , | | · | | · | |
| MENDOCINO 2,389 123 1,841 3 422 MERCED 8,314 514 5,704 5 2,099 MODOC (i) 236 (i) 21 (i) 167 (i) 1 (i) 47 MONO 262 45 138 3 7 MONTEREY 11,449 883 6,267 20 4,275 NAPA 3,223 6 2,756 7 45- NEVADA 2,997 77 2,354 10 550 ORANGE 103,097 18,074 49,740 355 34,92 PLACER 9,235 349 6,619 7 2,266 PLUMAS 655 84 492 0 75 RIVERSIDE 64,152 3,206 40,186 89 20,671 SAN BENITO 1,491 77 917 1 496 SAN BERNARDINO 78,249 10,005 51,609 89 16,544 SAN TERNACISCO | | , | | | | , | |
| MERCED 8,314 514 5,704 5 2,091 MODOC (i) 236 (i) 21 (i) 167 (i) 1 (i) 4' MONO 262 45 138 3 7c MONTEREY 11,449 883 6,267 20 4,278 NAPA 3,223 6 2,756 7 454 NEVADA 2,997 77 2,354 10 55 ORANGE 103,097 18,074 49,740 355 34,928 PLACER 9,235 349 6,619 7 2,266 PLUMAS 655 84 492 0 75 RIVERSIDE 64,152 3,206 40,186 89 20,67 SAN BENITO 1,491 77 917 1 49 SAN BERNARDINO 78,249 10,005 51,609 89 16,546 SAN FRANCISCO (i) 26,980 (i) 2,394 (i) 15,531 227 8,822 SAN | | | _ | | | | |
| MODOC (i) 236 (i) 21 (i) 167 (i) 1 (i) 4 MONO 262 45 138 3 7 MONTEREY 11,449 883 6,267 20 4,279 NAPA 3,223 6 2,756 7 45- NEVADA 2,997 77 2,354 10 55- ORANGE 103,097 18,074 49,740 355 34,928 PLACER 9,235 349 6,619 7 2,266 PLUMAS 6555 84 492 0 75 SACRAMENTO 51,934 1,575 24,449 83 25,827 SAN BENITO 1,491 77 917 1 496 SAN DEGO 115,583 7,656 85,904 317 21,700 SAN FRANCISCO (i) 26,980 (i) 2,394 (i) 15,531 227 8,828 SAN JOAQUIN 24,376 326 16,028 23 7,999 <t< td=""><td></td><td>,</td><td></td><td></td><td></td><td></td></t<> | | , | | | | | |
| MONO 262 45 138 3 76 MONTEREY 11,449 883 6,267 20 4,279 NAPA 3,223 6 2,756 7 455 NEVADA 2,997 77 2,354 10 556 ORANGE 103,097 18,074 49,740 355 34,925 PLACER 9,235 349 6,619 7 2,266 PLUMAS 655 84 492 0 79 RIVERSIDE 64,152 3,206 40,186 89 20,67 SACRAMENTO 51,934 1,575 24,449 83 25,827 SAN BERNARDINO 78,249 10,005 51,609 89 16,54 SAN DIEGO 115,583 7,656 85,904 317 21,706 SAN FRANCISCO (i) 26,980 (i) 2,394 (i) 15,531 227 8,821 SAN LUIS OBISPO 8,409 5 6,584 26 1,794 < | | - 1- | | - / | | -, -, - | |
| MONTEREY 11,449 883 6,267 20 4,279 NAPA 3,223 6 2,756 7 45-4 NEVADA 2,997 77 2,354 10 556 ORANGE 103,097 18,074 49,740 355 34,922 PLACER 9,235 349 6,619 7 2,266 PLUMAS 655 84 492 0 75 RIVERSIDE 64,152 3,206 40,186 89 20,671 SACRAMENTO 51,934 1,575 24,449 83 25,827 SAN BENITO 1,491 77 917 1 490 SAN BERNARDINO 78,249 10,005 51,609 89 16,544 SAN DIEGO 115,583 7,656 85,904 317 21,700 SAN FRANCISCO (i) 26,980 (i) 2,394 (i) 15,531 227 8,828 SAN LUIS OBISPO 8,409 5 6,584 26 1,799 | | | | | | | |
| NAPA 3,223 6 2,756 7 456 NEVADA 2,997 77 2,354 10 556 ORANGE 103,097 18,074 49,740 355 34,925 PLACER 9,235 349 6,619 7 2,266 PLUMAS 655 84 492 0 75 RIVERSIDE 64,152 3,206 40,186 89 20,67 SACRAMENTO 51,934 1,575 24,449 83 25,82 SAN BENITO 1,491 77 917 1 496 SAN BERNARDINO 78,249 10,005 51,609 89 16,544 SAN DIEGO 115,583 7,656 85,904 317 21,706 SAN FRANCISCO (i) 26,980 (i) 2,394 (i) 15,531 227 8,828 SAN JOAQUIN 24,376 326 16,028 23 7,999 SAN KUIS OBISPO 8,409 5 6,584 26 1,794 | | | | | | | |
| NEVADA 2,997 77 2,354 10 556 ORANGE 103,097 18,074 49,740 355 34,928 PLACER 9,235 349 6,619 7 2,260 PLUMAS 655 84 492 0 75 RIVERSIDE 64,152 3,206 40,186 89 20,671 SACRAMENTO 51,934 1,575 24,449 83 25,827 SAN BENITO 1,491 77 917 1 496 SAN BERNARDINO 78,249 10,005 51,609 89 16,544 SAN DIEGO 115,583 7,656 85,904 317 21,700 SAN FRANCISCO (i) 26,980 (i) 2,394 (i) 15,531 227 8,828 SAN JOAQUIN 24,376 326 16,028 23 7,999 SAN LUIS OBISPO 8,409 5 6,584 26 1,794 SANTA BARBARA (i) 6,166 (i) 683 (i) 3,898 (i) 1 | | , | | | | , | |
| ORANGE 103,097 18,074 49,740 355 34,925 PLACER 9,235 349 6,619 7 2,260 PLUMAS 655 84 492 0 75 RIVERSIDE 64,152 3,206 40,186 89 20,67 SACRAMENTO 51,934 1,575 24,449 83 25,827 SAN BENITO 1,491 77 917 1 496 SAN BERNARDINO 78,249 10,005 51,609 89 16,546 SAN DIEGO 115,583 7,656 85,904 317 221,700 SAN FRANCISCO (i) 26,980 (i) 2,394 (i) 15,531 227 8,825 SAN JOAQUIN 24,376 326 16,028 23 7,995 SAN LUIS OBISPO 8,409 5 6,584 26 1,794 SANTA BARBARA (i) 6,166 (i) 683 (i) 3,898 (i) 14 (i) 1,571 SANTA CLARA 49,907 675 31,010 | | , | | | | | |
| PLACER 9,235 349 6,619 7 2,266 PLUMAS 655 84 492 0 75 RIVERSIDE 64,152 3,206 40,186 89 20,671 SACRAMENTO 51,934 1,575 24,449 83 25,827 SAN BENITO 1,491 77 917 1 496 SAN BERNARDINO 78,249 10,005 51,609 89 16,546 SAN DIEGO 115,583 7,656 85,904 317 21,706 SAN FRANCISCO (i) 26,980 (i) 2,394 (i) 15,531 227 8,828 SAN LUIS OBISPO 8,409 5 6,584 26 1,794 SAN MATEO 13,884 0 9,851 16 4,017 SANTA BARBARA (i) 6,166 (i) 683 (i) 3,898 (i) 14 (i) 1,577 SANTA CLARA 49,907 675 31,010 153 18,069 SANTA CRUZ 9,014 1,350 5,315 | | , | | | | | |
| PLUMAS 655 84 492 0 79 RIVERSIDE 64,152 3,206 40,186 89 20,671 SACRAMENTO 51,934 1,575 24,449 83 25,827 SAN BENITO 1,491 77 917 1 496 SAN BERNARDINO 78,249 10,005 51,609 89 16,546 SAN DIEGO 115,583 7,656 85,904 317 21,706 SAN FRANCISCO (i) 26,980 (i) 2,394 (i) 15,531 227 8,828 SAN LUIS OBISPO 8,409 5 6,584 26 1,796 SAN MATEO 13,884 0 9,851 16 4,017 SANTA BARBARA (i) 6,166 (i) 683 (i) 3,898 (i) 14 (i) 1,571 SANTA CLARA 49,907 675 31,010 153 18,069 SANTA CRUZ 9,014 1,350 5,315 20 2,325 SHASTA 6,959 83 5,092 | | | - , | - / - | | - , | |
| RIVERSIDE 64,152 3,206 40,186 89 20,671 SACRAMENTO 51,934 1,575 24,449 83 25,827 SAN BENITO 1,491 77 917 1 496 SAN BERNARDINO 78,249 10,005 51,609 89 16,546 SAN DIEGO 115,583 7,656 85,904 317 21,706 SAN FRANCISCO (i) 26,980 (i) 2,394 (i) 15,531 227 8,825 SAN JOAQUIN 24,376 326 16,028 23 7,996 SAN LUIS OBISPO 8,409 5 6,584 26 1,794 SAN MATEO 13,884 0 9,851 16 4,017 SANTA BARBARA (i) 6,166 (i) 683 (i) 3,898 (i) 14 (i) 1,571 SANTA CRUZ 9,014 1,350 5,315 20 2,325 SHASTA 6,959 83 5,092 6 1,778 SIERRA 49 0 25 0 22 SISKIYOU 1,283 65 1,038 0 186 | | - , | | | | , | |
| SACRAMENTO 51,934 1,575 24,449 83 25,827 SAN BENITO 1,491 77 917 1 496 SAN BERNARDINO 78,249 10,005 51,609 89 16,546 SAN DIEGO 115,583 7,656 85,904 317 21,706 SAN FRANCISCO (i) 26,980 (i) 2,394 (i) 15,531 227 8,825 SAN JOAQUIN 24,376 326 16,028 23 7,996 SAN LUIS OBISPO 8,409 5 6,584 26 1,794 SAN MATEO 13,884 0 9,851 16 4,017 SANTA BARBARA (i) 6,166 (i) 683 (i) 3,898 (i) 14 (i) 1,571 SANTA CRUZ 9,014 1,350 5,315 20 2,329 SHASTA 6,959 83 5,092 6 1,778 SIERRA 49 0 25 0 22 SISKIYOU 1,283 65 1,038 0 <td></td> <td></td> <td></td> <td>.,-</td> <td></td> <td></td> | | | | .,- | | | |
| SAN BENITO 1,491 77 917 1 496 SAN BERNARDINO 78,249 10,005 51,609 89 16,546 SAN DIEGO 115,583 7,656 85,904 317 21,706 SAN FRANCISCO (i) 26,980 (i) 2,394 (i) 15,531 227 8,828 SAN JOAQUIN 24,376 326 16,028 23 7,999 SAN LUIS OBISPO 8,409 5 6,584 26 1,794 SAN MATEO 13,884 0 9,851 16 4,017 SANTA BARBARA (i) 6,166 (i) 683 (i) 3,898 (i) 14 (i) 1,571 SANTA CLARA 49,907 675 31,010 153 18,069 SANTA CRUZ 9,014 1,350 5,315 20 2,329 SHASTA 6,959 83 5,092 6 1,778 SIERRA 49 0 25 0 22 SISKIYOU 1,283 65 1,038 0 <td></td> <td>,</td> <td>/</td> <td></td> <td></td> <td>,</td> | | , | / | | | , | |
| SAN BERNARDINO 78,249 10,005 51,609 89 16,546 SAN DIEGO 115,583 7,656 85,904 317 21,706 SAN FRANCISCO (i) 26,980 (i) 2,394 (i) 15,531 227 8,828 SAN JOAQUIN 24,376 326 16,028 23 7,999 SAN LUIS OBISPO 8,409 5 6,584 26 1,794 SAN MATEO 13,884 0 9,851 16 4,017 SANTA BARBARA (i) 6,166 (i) 683 (i) 3,898 (i) 14 (i) 1,57 SANTA CLARA 49,907 675 31,010 153 18,069 SANTA CRUZ 9,014 1,350 5,315 20 2,329 SHASTA 6,959 83 5,092 6 1,778 SIERRA 49 0 25 0 22 SISKIYOU 1,283 65 1,038 0 180 | | , | / | , | 1 | , | |
| SAN DIEGO 115,583 7,656 85,904 317 21,706 SAN FRANCISCO (i) 26,980 (i) 2,394 (i) 15,531 227 8,828 SAN JOAQUIN 24,376 326 16,028 23 7,999 SAN LUIS OBISPO 8,409 5 6,584 26 1,794 SAN MATEO 13,884 0 9,851 16 4,017 SANTA BARBARA (i) 6,166 (i) 683 (i) 3,898 (i) 14 (i) 1,571 SANTA CLARA 49,907 675 31,010 153 18,066 SANTA CRUZ 9,014 1,350 5,315 20 2,329 SHASTA 6,959 83 5,092 6 1,778 SIERRA 49 0 25 0 24 SISKIYOU 1,283 65 1,038 0 180 | | / | | | 80 | | |
| SAN FRANCISCO (i) 26,980 (i) 2,394 (i) 15,531 227 8,828 SAN JOAQUIN 24,376 326 16,028 23 7,996 SAN LUIS OBISPO 8,409 5 6,584 26 1,794 SAN MATEO 13,884 0 9,851 16 4,017 SANTA BARBARA (i) 6,166 (i) 683 (i) 3,898 (i) 14 (i) 1,571 SANTA CLARA 49,907 675 31,010 153 18,066 SANTA CRUZ 9,014 1,350 5,315 20 2,325 SHASTA 6,959 83 5,092 6 1,778 SIERRA 49 0 25 0 22 SISKIYOU 1,283 65 1,038 0 180 | | , | / | | | , | |
| SAN JOAQUIN 24,376 326 16,028 23 7,999 SAN LUIS OBISPO 8,409 5 6,584 26 1,794 SAN MATEO 13,884 0 9,851 16 4,017 SANTA BARBARA (i) 6,166 (i) 683 (i) 3,898 (i) 14 (i) 1,57 SANTA CLARA 49,907 675 31,010 153 18,069 SANTA CRUZ 9,014 1,350 5,315 20 2,329 SHASTA 6,959 83 5,092 6 1,778 SIERRA 49 0 25 0 24 SISKIYOU 1,283 65 1,038 0 180 | | | . , | , | | , | |
| SAN LUIS OBISPO 8,409 5 6,584 26 1,794 SAN MATEO 13,884 0 9,851 16 4,017 SANTA BARBARA (i) 6,166 (i) 683 (i) 3,898 (i) 14 (i) 1,57 SANTA CLARA 49,907 675 31,010 153 18,069 SANTA CRUZ 9,014 1,350 5,315 20 2,329 SHASTA 6,959 83 5,092 6 1,778 SIERRA 49 0 25 0 22 SISKIYOU 1,283 65 1,038 0 180 | | | | | | | |
| SAN MATEO 13,884 0 9,851 16 4,017 SANTA BARBARA (i) 6,166 (i) 683 (i) 3,898 (i) 14 (i) 1,57 SANTA CLARA 49,907 675 31,010 153 18,069 SANTA CRUZ 9,014 1,350 5,315 20 2,329 SHASTA 6,959 83 5,092 6 1,778 SIERRA 49 0 25 0 22 SISKIYOU 1,283 65 1,038 0 180 | | | | , | | , | |
| SANTA BARBARA (i) 6,166 (i) 683 (i) 3,898 (i) 14 (i) 1,57 SANTA CLARA 49,907 675 31,010 153 18,069 SANTA CRUZ 9,014 1,350 5,315 20 2,329 SHASTA 6,959 83 5,092 6 1,778 SIERRA 49 0 25 0 22 SISKIYOU 1,283 65 1,038 0 180 | | , | | | | , | |
| SANTA CLARA 49,907 675 31,010 153 18,069 SANTA CRUZ 9,014 1,350 5,315 20 2,329 SHASTA 6,959 83 5,092 6 1,778 SIERRA 49 0 25 0 22 SISKIYOU 1,283 65 1,038 0 180 | | · · | | , | | , | |
| SANTA CRUZ 9,014 1,350 5,315 20 2,329 SHASTA 6,959 83 5,092 6 1,778 SIERRA 49 0 25 0 22 SISKIYOU 1,283 65 1,038 0 180 | | | | | | (/ / | |
| SHASTA 6,959 83 5,092 6 1,778 SIERRA 49 0 25 0 22 SISKIYOU 1,283 65 1,038 0 180 | | , | | | | , | |
| SIERRA 49 0 25 0 22 SISKIYOU 1,283 65 1,038 0 180 | | - , - | | | | | |
| SISKIYOU 1,283 65 1,038 0 180 | | | | | | 24 | |
| | | | | | | | |
| | SOLANO | | | | | | |

| | | | | After Trial | |
|------------|-----------|----------------------|--------------------|-------------|----------|
| | | Dismissals for Delay | | | |
| COUNTY | Total | in Prosecution | Other Before Trial | By Jury | By Court |
| | (A) | (B) | (C) | (D) | (E) |
| STATEWIDE | 1,303,927 | 100,170 | 769,922 | 2,829 | 431,006 |
| SONOMA | 14,182 | 293 | 10,904 | 52 | 2,933 |
| STANISLAUS | 21,925 | 766 | 15,542 | 65 | 5,552 |
| SUTTER | 4,508 | 275 | 1,681 | 5 | 2,547 |
| TEHAMA | 2,145 | 16 | 1,510 | 4 | 615 |
| TRINITY | _ | _ | _ | _ | _ |
| TULARE | 10,442 | 51 | 7,935 | 23 | 2,433 |
| TUOLUMNE | 2,743 | 348 | 1,584 | 4 | 807 |
| VENTURA | 24,645 | 198 | 17,818 | 64 | 6,565 |
| YOLO | 3,772 | 530 | 1,814 | 3 | 1,425 |
| YUBA | 4,297 | 466 | 3,074 | 7 | 750 |

(A) Sum of B through E.

Notes:

(i) Incomplete data; reports were submitted for less than a full year.

O The court reported that no cases occurred in this category.

The court did not submit a report in this category.

| GOVD-TTV | | T | | After Trial | | |
|-----------------|-----------|----------------------|------------------------|----------------|----------|--|
| | T . 1 | Dismissals for Delay | 0.1 P. 6 F. 1 | ъ. т | ъ с | |
| COUNTY | Total (A) | in Prosecution (B) | Other Before Trial (C) | By Jury (D) | By Court | |
| STATEWIDE | 147,430 | 7,880 | 128,718 | 1,912 | 8,920 | |
| ALAMEDA | 7,045 | 879 | 5995 | 62 | 109 | |
| ALPINE | 7,043 | 0 | 1 | 02 | 109 | |
| AMADOR | 260 | 0 | 144 | 1 | 115 | |
| BUTTE | 765 | 1 | 366 | 9 | 389 | |
| CALAVERAS | 481 | 130 | 328 | 1 | 22 | |
| COLUSA | 201 | 0 | 182 | 1 | 18 | |
| CONTRA COSTA | (i) 17 | (i) 0 | (i) 0 | (i) 17 | (i) 0 | |
| DEL NORTE | 414 | 4 | 403 | 0 | 7 | |
| EL DORADO | 539 | 21 | 508 | 3 | | |
| FRESNO | 3,930 | 68 | 3743 | 14 | 105 | |
| GLENN | | _ | _ | _ | | |
| HUMBOLDT | 1,280 | 0 | 1184 | 32 | 64 | |
| IMPERIAL | 279 | 2 | 260 | 2 | 15 | |
| INYO | 40 | 4 | 29 | 1 | 6 | |
| KERN | 2,110 | 46 | 1736 | 52 | 276 | |
| KINGS | 189 | 5 | 165 | 3 | 16 | |
| LAKE | 219 | 0 | 212 | 3 | 4 | |
| LASSEN | 235 | 0 | 216 | 1 | 18 | |
| LOS ANGELES | 26,187 | 1536 | 23319 | 319 | 1013 | |
| MADERA | 1,638 | 3 | 1362 | 28 | 245 | |
| MARIN | 1,852 | 71 | 1649 | 25 | 107 | |
| MARIPOSA | 75 | 0 | 61 | 1 | 13 | |
| MENDOCINO | 137 | 0 | 134 | 2 | 1 | |
| MERCED | 374 | 4 | 340 | 5 | 25 | |
| MODOC | (i) 121 | (i) 8 | (i) 102 | (i) 1 | (i) 10 | |
| MONO | 62 | 0 | 58 | 3 | 1 | |
| MONTEREY | 3,138 | 85 | 2565 | 20 | 468 | |
| NAPA | 888 | 2 | 871 | 7 | 8 | |
| NEVADA | 280 | 2 | 258 | 10 | 10 | |
| ORANGE | 14,131 | 2 | 13329 | 259 | 541 | |
| PLACER | 1,124 | 8 | 1043 | 6 | 67 | |
| PLUMAS | 44 | 1 | 40 | 0 | 3 | |
| RIVERSIDE | 16,926 | 152 | 16197 | 79 | 498 | |
| SACRAMENTO | 6,786 | 7 | 6153 | 75 | 551 | |
| SAN BENITO | 211 | 45 | 152 | 1 | 13 | |
| SAN BERNARDINO | 7,025 | 1019 | 5365 | 47 | 594 | |
| SAN DIEGO | 12,659 | 445 | 11615 | 279 | 320 | |
| SAN FRANCISCO | (i) 3,255 | 1884 | (i) 361 | 148 | 862 | |
| SAN JOAQUIN | 5,805 | 96 | 4940 | 12 | 757 | |
| SAN LUIS OBISPO | 1,717 | 3 | 1590 | 21 | 103 | |
| SAN MATEO | 2,457 | 0 | 2266 | 11 | 180 | |
| SANTA BARBARA | (i) 237 | (i) 3 | (i) 211 | (i) 10 | (i) 13 | |
| SANTA CLARA | 7,479 | 1 | 6552 | 152 | 774 | |
| SANTA CRUZ | 1,823 | 736 | 1022 | 19 | 46 | |
| SHASTA | 647 | 11 | 612 | 5 | 19 | |
| SIERRA | 8 | 0 | 6 | 0 | 2 | |
| SISKIYOU | 395 | 40 | 355 | 0 | 0 | |
| SOLANO | 1,135 | 0 | 1082 | 1 | 52 | |

| | | | | After | Trial |
|------------|---------|----------------------|--------------------|---------|----------|
| | | Dismissals for Delay | | | |
| COUNTY | Total | in Prosecution | Other Before Trial | By Jury | By Court |
| | (A) | (B) | (C) | (D) | (E) |
| STATEWIDE | 147,430 | 7,880 | 128,718 | 1,912 | 8,920 |
| SONOMA | 3,667 | 144 | 3410 | 28 | 85 |
| STANISLAUS | 1,682 | 295 | 1278 | 55 | 54 |
| SUTTER | 430 | 27 | 296 | 4 | 103 |
| TEHAMA | 688 | 1 | 660 | 3 | 24 |
| TRINITY | _ | _ | _ | _ | _ |
| TULARE | 636 | 7 | 598 | 11 | 20 |
| TUOLUMNE | 219 | 5 | 200 | 2 | 12 |
| VENTURA | 2,901 | 19 | 2694 | 52 | 136 |
| YOLO | 110 | 58 | 40 | 3 | 9 |
| YUBA | 475 | 0 | 460 | 6 | 9 |

(A) Sum of B through E.

Notes:

(i) Incomplete data; reports were submitted for less than a full year.

The court reported that no cases occurred in this category.

The court did not submit a report in this category.

| | | | | After Trial | | |
|-----------------------------|----------------|----------------------|--------------------|-------------|-----------|--|
| COUNTY | | Dismissals for Delay | | | | |
| | Total | in Prosecution | Other Before Trial | By Jury | | |
| | (A) | (B) | (C) | (D) | (E) | |
| STATEWIDE | 37,511 | 2,198 | 34,032 | 539 | 742 | |
| ALAMEDA ALPINE | 648 | 6 | 624 | 9 | 9 | |
| AMADOR | | | 15 | 0 | 1 | |
| BUTTE | 16 308 | 0 | 169 | 5 | 134 | |
| CALAVERAS | 22 | 2 | 15 | J | 5 | |
| COLUSA | 25 | | 23 | | 1 | |
| CONTRA COSTA | (i) 6 | (i) 0 | (i) 0 | (i) 6 | (i) 0 | |
| DEL NORTE | 2 | 1 | 1 | (1) 0 | (1) 0 | |
| EL DORADO | 195 | 3 | 192 | | _ | |
| FRESNO | 1,386 | 38 | 1339 | 9 | 0 | |
| GLENN | | _ | | | _ | |
| HUMBOLDT | 83 | _ | 78 | 5 | _ | |
| IMPERIAL | 102 | 2 | 99 | _ | 1 | |
| INYO | 5 | _ | 4 | 1 | _ | |
| KERN | 658 | 2 | 633 | 17 | 6 | |
| KINGS | 77 | 1 | 72 | 2 | 2 | |
| LAKE | 76 | _ | 75 | 1 | _ | |
| LASSEN | 41 | _ | 36 | 1 | 4 | |
| LOS ANGELES | 8,604 | 468 | 7,999 | 107 | 30 | |
| MADERA | 119 | 1 | 108 | 8 | 2 | |
| MARIN | 423 | 27 | 380 | 12 | 4 | |
| MARIPOSA | 10 | _ | 10 | _ | _ | |
| MENDOCINO | 50 | _ | 49 | 1 | _ | |
| MERCED | 140 | 0 | 137 | 2 | 1 | |
| MODOC | (i) 1 | (i) 0 | (i) 0 | (i) 1 | (i) 0 | |
| MONO | 11 | _ | 11 | | _ | |
| MONTEREY | 424 | 13 | 368 | 7 | 36 | |
| NAPA | 149 | 0 | 147 | 1 | 1 | |
| NEVADA | 97 | 2 | 90 | 3 | 2 | |
| ORANGE | 4,168 | 1 | 4,094 | 66 | 7 | |
| PLACER | 450 | _ | 442 | 2 | 6 | |
| PLUMAS | 12 | _ | 12 | | _ | |
| RIVERSIDE | 1,330 | 39 | 1,234 | 22 | 35 | |
| SACRAMENTO | 3,062 | 2 | 2,955 | 26 | 79 | |
| SAN BENITO | 2.156 | 247 | 5 | 1 | | |
| SAN BERNARDINO SAN DIEGO | 2,156 3,521 | 347 | 1,596 3,407 | 13 83 | 200 28 | |
| SAN FRANCISCO | (i) 1,007 | 821 | (i) 94 | 33 | 59 | |
| SAN JOAQUIN | 557 | 26 | 522 | 0 | | |
| SAN LUIS OBISPO | 220 | 20 | 203 | 9 | 8 | |
| SAN MATEO | 609 | 0 | 596 | 1 | 12 | |
| SANTA BARBARA | (i) 67 | (i) 2 | (i) 64 | (i) 1 | | |
| SANTA CLARA | 2,402 | 0 | 2,364 | 26 | | |
| SANTA CRUZ | 562 | 223 | 332 | 5 | | |
| SHASTA | 224 | 6 | 215 | 1 | 2 | |
| SIERRA | 1 | _ | 1 | _ | _ | |
| SISKIYOU | 22 | _ | 22 | _ | _ | |
| SOLANO | 385 | _ | 385 | _ | _ | |
| SONOMA | 819 | 22 | 776 | 7 | 14 | |
| STANISLAUS | 640 | 119 | 504 | 15 | 2 | |
| SUTTER | 180 | 4 | 163 | 1 | 12 | |
| TEHAMA | 52 | _ | 51 | 1 | _ | |
| TRINITY | | | _ | | | |
| TULARE | 292 | 3 | 283 | 6 | | |
| TUOLUMNE | 57 | 2 | 54 | 1 | 0 | |
| VENTURA | 955 | 7 | 912 | 20 | | |
| YOLO | 7 | 5 | 2 | 0 | 0 | |
| YUBA | 70 | _ | 70 | | | |

| | | | | After | · Trial |
|-----------|--------|----------------------|--------------------|---------|----------|
| | | Dismissals for Delay | | | |
| COUNTY | Total | in Prosecution | Other Before Trial | By Jury | By Court |
| | (A) | (B) | (C) | (D) | (E) |
| STATEWIDE | 37,511 | 2,198 | 34,032 | 539 | 742 |

(A) Sum of B through E.

Notes:

(i) Incomplete data; reports were submitted for less than a full year.
 The court reported that no cases occurred in this category.
 The court did not submit a report in this category.

— The court did not submit a repo

| | T | | | After Trial | | |
|----------------------|-----------------|----------------------|-----------------------|----------------|--------------|--|
| COLINTEN | T 1 | Dismissals for Delay | Od D.C. T. I | n r | D. C | |
| COUNTY | Total (A) | in Prosecution (B) | Other BeforeTrial (C) | By Jury (D) | By Court (E) | |
| CEL A PERMADE | ` ' | , , | , , | , , | 1 / | |
| STATEWIDE ALAMEDA | 20,261 1.512 | 1,272 21 | 17,577 1,454 | 558 | 854 | |
| ALPINE | 1,312 | 0 | 1,434 | 0 | 0 | |
| AMADOR | 9 | 0 | 7 | 0 | 2 | |
| BUTTE | 115 | 0 | 49 | 1 | 65 | |
| CALAVERAS | 113 | 0 | 9 | 1 | 2 | |
| COLUSA | 5 | | 5 | | | |
| CONTRA COSTA | (i) 4 | (i) 0 | (i) 0 | (i) 4 | (i) 0 | |
| DEL NORTE | 1 | 1 | (1) 0 | (1) + | (1) 0 | |
| EL DORADO | 61 | 10 | 46 | 1 | 4 | |
| FRESNO | 60 | 0 | 60 | 0 | 0 | |
| GLENN | | | | | | |
| HUMBOLDT | 107 | | 85 | 8 | 14 | |
| IMPERIAL | 75 | | 71 | 1 | 3 | |
| INYO | 6 | | 6 | | _ | |
| KERN | 348 | 3 | 312 | 20 | 13 | |
| KINGS | 36 | 3 | 27 | 1 | 5 | |
| LAKE | 32 | _ | 31 | | 1 | |
| LASSEN | 14 | _ | 11 | | 3 | |
| LOS ANGELES | 5,365 | 403 | 4,771 | 142 | 49 | |
| MADERA | 42 | 0 | 40 | 1 | 1 | |
| MARIN | 260 | 13 | 236 | 3 | 8 | |
| MARIPOSA | 9 | _ | 9 | | _ | |
| MENDOCINO | 1 | _ | | 1 | _ | |
| MERCED | 103 | 0 | 102 | 1 | _ | |
| MODOC | (i) 3 | (i) 0 | (i) 3 | (i) 0 | (i) 0 | |
| MONO | 22 | | 18 | 3 | 1 | |
| MONTEREY | 196 | 8 | 164 | 6 | 18 | |
| NAPA | 78 | 1 | 75 | 2 | 0 | |
| NEVADA | 52 | 0 | 47 | 4 | 1 | |
| ORANGE | 2,551 | 0 | 2,442 | 79 | 30 | |
| PLACER | 169 | _ | 167 | 1 | 1 | |
| PLUMAS | 6 | 1 | 5 | _ | _ | |
| RIVERSIDE | 613 | 15 | 557 | 16 | 25 | |
| SACRAMENTO | 1,207 | 2 | 1,147 | 14 | 44 | |
| SAN BENITO | 3 | _ | 3 | | _ | |
| SAN BERNARDINO | 829 | 208 | 560 | 10 | 51 | |
| SAN DIEGO | 1,517 | 12 | 1,421 | 66 | 18 | |
| SAN FRANCISCO | (i) 810 | 321 | (i) 84 | 58 | 347 | |
| SAN JOAQUIN | 258 | 28 | 212 | 7 | 11 | |
| SAN LUIS OBISPO | 141 | 1 | 124 | 6 | 10 | |
| SAN MATEO | 382 | 0 | 356 | 3 | 23 | |
| SANTA BARBARA | (i) 48 | (i) 1 | (i) 43 | (i) 4 | (i) 0 | |
| SANTA CLARA | 990 | 0 | 957 | 16 | 17 | |
| SANTA CRUZ | 295 | 119 | 171 | 4 | 1 | |
| SHASTA | 133 | 2 | 126 | 2 | 3 | |
| SIERRA | _ | _ | _ | | _ | |
| SISKIYOU | 19 | _ | 19 | _ | _ | |
| SOLANO | 330 | _ | 330 | | _ | |

| | | | | After | · Trial |
|------------|--------|----------------------|-------------------|---------|----------|
| | | Dismissals for Delay | | | |
| COUNTY | Total | in Prosecution | Other BeforeTrial | By Jury | By Court |
| | (A) | (B) | (C) | (D) | (E) |
| STATEWIDE | 20,261 | 1,272 | 17,577 | 558 | 854 |
| SONOMA | 360 | 35 | 302 | 11 | 12 |
| STANISLAUS | 244 | 52 | 166 | 16 | 10 |
| SUTTER | 56 | 2 | 45 | 2 | 7 |
| TEHAMA | 18 | _ | 14 | 1 | 3 |
| TRINITY | _ | _ | _ | _ | _ |
| TULARE | 86 | 2 | 79 | 3 | 2 |
| TUOLUMNE | 37 | 1 | 36 | 0 | 0 |
| VENTURA | 555 | 2 | 510 | 14 | 29 |
| YOLO | 29 | 5 | 20 | 2 | 2 |
| YUBA | 48 | _ | 43 | 4 | 1 |

(A) Sum of B through E.

Notes:

| | | | | After Trial | | |
|-----------------|-----------|---|-----------------------|----------------|----------|--|
| COUNTY | Total (A) | Dismissals for Delay in Prosecution (B) | Other BeforeTrial (C) | By Jury (D) | By Court | |
| STATEWIDE | 89,658 | 4,410 | 77,109 | 815 | 7,324 | |
| ALAMEDA | 4,885 | 852 | 3,917 | 33 | 83 | |
| ALPINE | 2 | 0 | 3,517 | 0 | | |
| AMADOR | 235 | 0 | 122 | 1 | 112 | |
| BUTTE | 342 | 1 | 148 | 3 | | |
| CALAVERAS | 448 | 128 | 304 | 1 | 15 | |
| COLUSA | 171 | 0 | 154 | | 17 | |
| CONTRA COSTA | (i) 7 | (i) 0 | (i) 0 | (i) 7 | (i) 0 | |
| DEL NORTE | 411 | 2 | 402 | (1) / | 7 | |
| EL DORADO | 283 | 8 | 270 | 2 | 3 | |
| FRESNO | 2,484 | 30 | 2344 | 5 | 105 | |
| GLENN | | | | _ | _ | |
| HUMBOLDT | 1,090 | | 1,021 | 19 | 50 | |
| IMPERIAL | 102 | | 90 | 1 | 11 | |
| INYO | 29 | 4 | 19 | | 6 | |
| KERN | 1,104 | 41 | 791 | 15 | 257 | |
| KINGS | 76 | 1 | 66 | 0 | | |
| LAKE | 111 | | 106 | 2 | 3 | |
| LASSEN | 180 | 0 | 169 | | 11 | |
| LOS ANGELES | 12,218 | 665 | 10,549 | 70 | 934 | |
| MADERA | 1,477 | 2 | 1,214 | 19 | 242 | |
| MARIN | 1,169 | 31 | 1,033 | 10 | 95 | |
| MARIPOSA | 56 | _ | 42 | 10 | 13 | |
| MENDOCINO | 86 | | 85 | | 1 | |
| MERCED | 131 | 4 | 101 | 2 | 24 | |
| MODOC | (i) 117 | (i) 8 | (i) 99 | (i) 0 | | |
| MONO | 29 | _ | 29 | (-) * | (-) | |
| MONTEREY | 2,518 | 64 | 2,033 | 7 | 414 | |
| NAPA | 661 | 1 | 649 | 4 | 7 | |
| NEVADA | 131 | 0 | 121 | 3 | 7 | |
| ORANGE | 7,412 | 1 | 6,793 | 114 | 504 | |
| PLACER | 505 | 8 | 434 | 3 | 60 | |
| PLUMAS | 26 | _ | 23 | _ | 3 | |
| RIVERSIDE | 14,983 | 98 | 14,406 | 41 | 438 | |
| SACRAMENTO | 2,517 | 3 | 2,051 | 35 | 428 | |
| SAN BENITO | 202 | 45 | 144 | | 13 | |
| SAN BERNARDINO | 4,040 | 464 | 3,209 | 24 | 343 | |
| SAN DIEGO | 7,621 | 430 | 6,787 | 130 | 274 | |
| SAN FRANCISCO | (i) 1,438 | 742 | (i) 183 | 57 | 456 | |
| SAN JOAQUIN | 4,990 | 42 | 4206 | 5 | 737 | |
| SAN LUIS OBISPO | 1,356 | 2 | 1263 | 6 | 85 | |
| SAN MATEO | 1,466 | 0 | 1,314 | 7 | 145 | |
| SANTA BARBARA | (i) 122 | (i) 0 | (i) 104 | (i) 5 | (i) 13 | |
| SANTA CLARA | 4,087 | 1 | 3,231 | 110 | 745 | |
| SANTA CRUZ | 966 | 394 | 519 | 10 | 43 | |
| SHASTA | 290 | 3 | 271 | 2 | 14 | |
| SIERRA | 7 | | 5 | | 2 | |
| SISKIYOU | 354 | 40 | 314 | 0 | _ | |
| SOLANO | 420 | | 367 | 1 | 52 | |

| | | | | After | : Trial |
|------------|-----------|-----|-----------------------|----------------|----------|
| COUNTY | Total (A) | | Other BeforeTrial (C) | By Jury (D) | By Court |
| STATEWIDE | 89,658 | | | | |
| SONOMA | 2,488 | 87 | 2,332 | 10 | 59 |
| STANISLAUS | 798 | 124 | 608 | 24 | 42 |
| SUTTER | 194 | 21 | 88 | 1 | 84 |
| TEHAMA | 618 | 1 | 595 | 1 | 21 |
| TRINITY | _ | _ | _ | _ | _ |
| TULARE | 258 | 2 | 236 | 2 | 18 |
| TUOLUMNE | 125 | 2 | 110 | 1 | 12 |
| VENTURA | 1,391 | 10 | 1,272 | 18 | 91 |
| YOLO | 74 | 48 | 18 | 1 | 7 |
| YUBA | 357 | 0 | 347 | 2 | 8 |

(A) Sum of B through E.

Notes:

| | | | | After | Trial |
|-----------------|---------|----------------------|-------------------|---------|--------|
| COLDIENT | | Dismissals for Delay | 01 7 7 7 1 | | |
| COUNTY | Total | in Prosecution | Other BeforeTrial | By Jury | |
| | (A) | (B) | (C) | (D) | (E) |
| STATEWIDE | 37,172 | 286 | 9,663 | 18 | |
| ALAMEDA | 1,702 | 154 | 19 | _ | 1,529 |
| ALPINE | 2 | 0 | 0 | 0 | |
| AMADOR | 23 | 0 | 2 | 0 | |
| BUTTE | 644 | 0 | 16 | 2 | 626 |
| CALAVERAS | 108 | 1 | 6 | | 101 |
| COLUSA | 44 | | 4 | 1 | 39 |
| CONTRA COSTA | (i) 0 | (i) 0 | (i) 0 | (i) 0 | (i) 0 |
| DEL NORTE | 24 | 1 | 23 | | _ |
| EL DORADO | 219 | _ | 83 | _ | 136 |
| FRESNO | 803 | 0 | 732 | 0 | 71 |
| GLENN | _ | | | | _ |
| HUMBOLDT | 451 | _ | 356 | | 95 |
| IMPERIAL | 85 | _ | 21 | | 64 |
| INYO | 34 | | 32 | | 2 |
| KERN | 499 | _ | 88 | _ | 411 |
| KINGS | 112 | 0 | 30 | 0 | |
| LAKE | 160 | | 41 | 1 | 118 |
| LASSEN | 55 | _ | 4 | _ | 51 |
| LOS ANGELES | 11,408 | 12 | 918 | 0 | 10,478 |
| MADERA | 274 | 0 | 12 | 0 | 262 |
| MARIN | 493 | 0 | 477 | 9 | 7 |
| MARIPOSA | 10 | _ | 5 | _ | 5 |
| MENDOCINO | 215 | 2 | 136 | _ | 77 |
| MERCED | 212 | _ | 117 | _ | 95 |
| MODOC | (i) 19 | (i) 0 | (i) 16 | (i) 0 | (i) 3 |
| MONO | _ | _ | _ | _ | _ |
| MONTEREY | 462 | | 38 | _ | 424 |
| NAPA | 192 | 0 | 189 | 0 | 3 |
| NEVADA | 169 | 1 | 166 | 0 | 2 |
| ORANGE | 153 | 0 | 132 | 0 | 21 |
| PLACER | 360 | | 360 | | _ |
| PLUMAS | 26 | | 26 | | _ |
| RIVERSIDE | 1,001 | | 209 | | 792 |
| SACRAMENTO | 1,217 | 0 | 25 | 0 | 1,192 |
| SAN BENITO | 44 | | 36 | _ | 8 |
| SAN BERNARDINO | 1,417 | 110 | 1,203 | 1 | 103 |
| SAN DIEGO | 2,851 | 3 | 2,285 | 0 | 563 |
| SAN FRANCISCO | 2,577 | 0 | 329 | | 2,248 |
| SAN JOAQUIN | 1,007 | | 228 | 1 | 778 |
| SAN LUIS OBISPO | 332 | | 14 | _ | 318 |
| SAN MATEO | 689 | 0 | 16 | 0 | |
| SANTA BARBARA | (i) 106 | (i) 0 | (i) 106 | (i) 0 | (i) 0 |
| SANTA CLARA | 3,131 | 0 | 399 | 0 | 2,732 |
| SANTA CRUZ | 449 | | 35 | _ | 414 |
| SHASTA | 84 | _ | 78 | _ | 6 |
| SIERRA | 5 | _ | 5 | _ | |
| SISKIYOU | 47 | | 46 | | 1 |
| SOLANO | 536 | _ | 155 | | 379 |
| BOLANO | 330 | | 133 | Z | 3/9 |

| | | | | After | · Trial | |
|------------|--------|-------------------------------------|-------------------|---------|----------|--|
| COUNTY | Total | Dismissals for Delay in Prosecution | Other BeforeTrial | By Jury | By Court | |
| | (A) | (B) | (C) | (D) | (E) | |
| STATEWIDE | 37,172 | 286 | 9,663 | 18 | 27,205 | |
| SONOMA | 657 | _ | 173 | _ | 484 | |
| STANISLAUS | 617 | 1 | 16 | 0 | 600 | |
| SUTTER | 187 | _ | 4 | _ | 183 | |
| TEHAMA | 120 | _ | 7 | _ | 113 | |
| TRINITY | _ | _ | _ | _ | _ | |
| TULARE | 4 | 0 | 4 | 0 | 0 | |
| TUOLUMNE | 123 | 1 | 12 | 0 | 110 | |
| VENTURA | 706 | 0 | 42 | 1 | 663 | |
| YOLO | 169 | 0 | 51 | 0 | 118 | |
| YUBA | 138 | _ | 136 | _ | 2 | |

(A) Sum of B through E.

Notes:

| COLDITAL | TD 1 | Dismissals for Delay | 04 7 6 75 1 | A.C. 771 1 |
|------------------------|----------------|----------------------|-------------|---------------|
| COUNTY | Total | in Prosecution | | After Trial |
| STATEWIDE | (A) | (B) | (C) | (D) 43,109 |
| STATEWIDE | 110,771 | 5,193 | 62,469 | |
| ALAMEDA | 2,066 | | 1,913 | 153 |
| ALPINE AMADOR | 0 79 | 0 | 21 | 0 58 |
| BUTTE | 976 | | 816 | 159 |
| CALAVERAS | 192 | 1 | 189 | |
| COLUSA | | 0 | | 3 |
| COLUSA CONTRA COSTA | 63 | Ü | 63 | 0 |
| DEL NORTE | | | | |
| | 98 449 | 8 | 75 | 26 |
| EL DORADO | | 8 | 415 | |
| FRESNO | (i) 1,081 | (i) 0 | (i) 1,081 | (i) 0 |
| GLENN HUMBOLDT | | | _ | |
| | 668 | _ | 667 | 1 |
| IMPERIAL | 378 | 152 | 335 | 43 |
| INYO KERN | 460 | 153 | 266 | 2,395 |
| | 3,076 | 7 | 674 | |
| KINGS | 556 | 2 | 477 | 77 |
| LAKE | 339 | _ | 301 | 38 |
| LASSEN | 143 | 0 | 142 | 21.010 |
| LOS ANGELES | 24,912 | 761 | 3,141 | 21,010 |
| MADERA | 482 | 1 | 334 | 147 |
| MARIN | 1,083 | 95 | 982 | 6 |
| MARIPOSA MENDOCINO | 55 | _ | 40 | 15 |
| | 382 | | 376 | 6 21 |
| MERCED | 734 | 5 | 708 | |
| MODOC | (i) 6 | (i) 1 | (i) 4 | (i) 1 |
| MONO | 28 | | 28 | 1 020 |
| MONTEREY NAPA | 1,179 | 11 | 138 489 | 1,030 |
| | | 0 | | 46 |
| NEVADA ORANGE | 6,238 | 0 | 939 | 5,299 |
| PLACER | 954 | Ü | 939 | 5,299 |
| PLUMAS | 78 | | 74 | |
| RIVERSIDE | 4,349 | 28 | 3,633 | 4 688 |
| SACRAMENTO | 5,126 | 0 | 201 | 4,925 |
| SAN BENITO | 218 | U | 201 | 4,923 |
| SAN BERNARDINO | 6,818 | 120 | 5,408 | 1,290 |
| SAN DIEGO | · · | 3,561 | 12,187 | 731 |
| SAN FRANCISCO | 16,479 | 3,301 | , | |
| SAN JOAQUIN | 2,910 2,446 | 2 | 2,839 | 347 |
| SAN LUIS OBISPO | 1,210 | 0 | | 28 |
| | | | | 126 |
| SAN MATEO | 1,832 | (i) 0 | 1,706 | |
| SANTA GLABA | (i) 185 | (i) 0 | (i) 185 | (i) 0 |
| SANTA CLARA | 6,734 | 199 | 4,393 | 2,341 |
| SANTA CRUZ | 1,515 | | 1,027 | 289 |
| SHASTA | 768 | 0 | 753 | 15 |
| SIERRA | 3 | | 2 | 1 |
| SISKIYOU | 201 | 4 | 176 | |
| SOLANO | 1,809 | 3 | 1,519 | 287 |

| | | Dismissals for Delay | | |
|------------|---------|----------------------|-------------------|-------------|
| COUNTY | Total | in Prosecution | Other BeforeTrial | After Trial |
| | (A) | (B) | (C) | (D) |
| STATEWIDE | 110,771 | 5,193 | 62,469 | 43,109 |
| SONOMA | 2,122 | 11 | 2,089 | 22 |
| STANISLAUS | 1,697 | 5 | 1,344 | 348 |
| SUTTER | 495 | 79 | 38 | 378 |
| TEHAMA | 256 | 0 | 252 | 4 |
| TRINITY | _ | _ | _ | _ |
| TULARE | 1,332 | 0 | 1,299 | 33 |
| TUOLUMNE | 244 | 23 | 185 | 36 |
| VENTURA | 3,616 | 78 | 3,139 | 399 |
| YOLO | 57 | 6 | 2 | 49 |
| YUBA | 622 | 19 | 576 | 27 |

(A) Sum of B through D. Does not equal the sum of columns A of Tables 5g.fl1 through 5g.fl3, because combined

marital dispositions cannot be defined.

Notes:

(i) Incomplete data; reports were submitted for less than a full year.

The court reported that no cases occurred in this category.

— The court did not submit a report in this category.

| | | Dismissals for Delay | | |
|-----------------|---------|----------------------|--------------------|-------------|
| COUNTY | Total | in Prosecution | Other Before Trial | After Trial |
| | (A) | (B) | (C) | (D) |
| STATEWIDE | 104,118 | 4,756 | 57,460 | 41,902 |
| ALAMEDA | 1,982 | _ | 1,834 | 148 |
| ALPINE | 0 | 0 | 0 | 0 |
| AMADOR | 79 | 0 | 21 | 58 |
| BUTTE | 905 | 1 | 773 | 131 |
| CALAVERAS | 153 | 0 | 151 | 2 |
| COLUSA | 46 | _ | 46 | 0 |
| CONTRA COSTA | _ | _ | _ | _ |
| DEL NORTE | 98 | 8 | 75 | 15 |
| EL DORADO | 440 | 7 | 408 | 25 |
| FRESNO | (i) 988 | _ | (i) 957 | (i) 31 |
| GLENN | _ | | _ | · — |
| HUMBOLDT | 647 | _ | 647 | _ |
| IMPERIAL | 364 | _ | 323 | 41 |
| INYO | 456 | 153 | 263 | 40 |
| KERN | 2,947 | 6 | 672 | 2,269 |
| KINGS | 551 | 2 | 474 | 75 |
| LAKE | 322 | | 288 | 34 |
| LASSEN | 64 | 0 | 63 | 1 |
| LOS ANGELES | 24,706 | 758 | 3,135 | 20,813 |
| MADERA | 470 | 1 | 333 | 136 |
| MARIN | 1,009 | 87 | 918 | 4 |
| MARIPOSA | 54 | | 39 | 15 |
| MENDOCINO | 362 | | (i) 356 | (i) 6 |
| MERCED | 713 | 5 | 692 | 16 |
| MODOC | 6 | 1 | 4 | 1 |
| MONO | 28 | | 28 | |
| MONTEREY | 1,164 | 11 | 135 | 1018 |
| NAPA | 512 | 0 | 466 | 46 |
| NEVADA | 413 | 2 | 407 | 40 |
| ORANGE | 6,238 | 0 | 939 | 5,299 |
| PLACER | 896 | 0 | 848 | 48 |
| PLUMAS | 75 | _ | 71 | 46 |
| RIVERSIDE | 4,221 | 28 | 3,531 | 662 |
| SACRAMENTO | 4,825 | 0 | 185 | 4,640 |
| SAN BENITO | 218 | U | 218 | 4,040 |
| SAN BERNARDINO | 6,728 | 111 | 5,375 | 1,242 |
| | | 111 | | · |
| SAN DIEGO | 15,614 | 3,214 | 11,707 | 693 |
| SAN FRANCISCO | 2,896 | 0 | 2,835 | 61 |
| SAN JOAQUIN | 2,327 | 2 | 1,998 | 327 |
| SAN LUIS OBISPO | 669 | | 662 | 7 |
| SAN MATEO | (*) 170 | () (| (*) 170 | |
| SANTA BARBARA | (i) 172 | (i) 0 | (i) 172 | (i) 0 |
| SANTA CLARA | 6,398 | 0 | 4,246 | 2,152 |
| SANTA CRUZ | 1,414 | 166 | 977 | 271 |
| SHASTA | 431 | | 358 | 73 |
| SIERRA | 3 | | 2 | 1 |
| SISKIYOU | 171 | 2 | 148 | 21 |
| SOLANO | 1,733 | 3 | 1,472 | 258 |

| | | Dismissals for Delay | | |
|------------|---------|----------------------|--------------------|-------------|
| COUNTY | Total | in Prosecution | Other Before Trial | After Trial |
| | (A) | (B) | (C) | (D) |
| STATEWIDE | 104,118 | 4,756 | 57,460 | 41,902 |
| SONOMA | 1,998 | 10 | 1,974 | 14 |
| STANISLAUS | 1,668 | 4 | 1322 | 342 |
| SUTTER | 470 | 73 | 36 | 361 |
| TEHAMA | 215 | | 212 | 3 |
| TRINITY | _ | _ | _ | _ |
| TULARE | 1,324 | 0 | 1,291 | 33 |
| TUOLUMNE | 238 | 23 | 181 | 34 |
| VENTURA | 3,427 | 72 | 2,994 | 361 |
| YOLO | 42 | 6 | 1 | 35 |
| YUBA | 228 | 0 | 197 | 31 |

(A) Sum of B through D.

Notes:

| | 1 | | | |
|-----------------|--------|----------------------|--------------------|-------------|
| | | Dismissals for Delay | | |
| COUNTY | Total | in Prosecution | Other Before Trial | After Trial |
| | (A) | (B) | (C) | (D) |
| STATEWIDE | 3,757 | 284 | 2,916 | 557 |
| ALAMEDA | 45 | _ | 42 | 3 |
| ALPINE | 0 | 0 | 0 | 0 |
| AMADOR | 0 | 0 | 0 | 0 |
| BUTTE | 41 | 0 | 33 | 8 |
| CALAVERAS | 5 | _ | 5 | 0 |
| COLUSA | 3 | _ | 3 | 0 |
| CONTRA COSTA | | _ | | |
| DEL NORTE | 0 | _ | | |
| EL DORADO | 6 | 1 | 5 | |
| FRESNO | (i) 23 | _ | (i) 23 | |
| GLENN | | _ | _ | _ |
| HUMBOLDT | 16 | _ | 16 | _ |
| IMPERIAL | 10 | _ | 10 | |
| INYO | 2 | _ | 2 | |
| KERN | 33 | 1 | 1 | 31 |
| KINGS | 3 | 0 | 2 | 1 |
| LAKE | 10 | _ | 8 | 2 |
| LASSEN | 1 | _ | 1 | 0 |
| LOS ANGELES | 60 | 2 | 6 | 52 |
| MADERA | 3 | 0 | 1 | 2 |
| MARIN | 57 | 5 | 51 | 1 |
| MARIPOSA | _ | | _ | _ |
| MENDOCINO | 11 | _ | 11 | _ |
| MERCED | 7 | _ | 7 | _ |
| MODOC | 0 | 0 | 0 | 0 |
| MONO | _ | _ | _ | _ |
| MONTEREY | 9 | _ | 3 | 6 |
| NAPA | 15 | 0 | 15 | 0 |
| NEVADA | 18 | 0 | 18 | 0 |
| ORANGE | 0 | 0 | 0 | 0 |
| PLACER | 44 | _ | 39 | 5 |
| PLUMAS | 1 | _ | 1 | |
| RIVERSIDE | 71 | _ | 65 | 6 |
| SACRAMENTO | 111 | 0 | 4 | 107 |
| SAN BENITO | _ | _ | _ | _ |
| SAN BERNARDINO | 40 | 7 | 24 | 9 |
| SAN DIEGO | 568 | 234 | 309 | 25 |
| SAN FRANCISCO | 2 | 0 | | |
| SAN JOAQUIN | 80 | 0 | | |
| SAN LUIS OBISPO | 12 | _ | 12 | 0 |
| SAN MATEO | 1,832 | 0 | 1,706 | 126 |
| SANTA BARBARA | (i) 11 | (i) 0 | | (i) 0 |
| SANTA CLARA | 226 | 0 | 121 | 105 |
| SANTA CRUZ | 79 | 23 | 48 | 8 |
| SHASTA | 27 | _ | 20 | 7 |
| SIERRA | | _ | _ | _ |
| SISKIYOU | 0 | _ | 0 | 0 |
| SOLANO | 31 | _ | 19 | 12 |

| COUNTY | Total | Dismissals for Delay in Prosecution | Other Before Trial | |
|------------|-------|-------------------------------------|--------------------|-----|
| | (A) | (B) | (C) | (D) |
| STATEWIDE | 3,757 | 284 | 2,916 | 557 |
| SONOMA | 80 | 1 | 71 | 8 |
| STANISLAUS | 17 | 1 | 16 | 0 |
| SUTTER | 14 | 4 | 2 | 8 |
| TEHAMA | 11 | | 11 | |
| TRINITY | | _ | _ | _ |
| TULARE | 0 | 0 | 0 | 0 |
| TUOLUMNE | 3 | 0 | 3 | 0 |
| VENTURA | 117 | 5 | 102 | 10 |
| YOLO | 0 | 0 | 0 | 0 |
| YUBA | 2 | 0 | 2 | 0 |

(A) Sum of B through D.

Notes:

| | | Dismissals for Delay | | |
|-----------------|--------|----------------------|--------------------|-------------|
| COUNTY | Total | in Prosecution | Other Before Trial | After Trial |
| COUNTI | (A) | (B) | (C) | (D) |
| STATEWIDE | 1,456 | 133 | 588 | 735 |
| ALAMEDA | 39 | | 37 | 2 |
| ALPINE | 0 | 0 | 0 | 0 |
| AMADOR | 0 | 0 | 0 | 0 |
| BUTTE | 30 | 0 | 10 | 20 |
| CALAVERAS | 1 | _ | 1 | 0 |
| COLUSA | 0 | _ | 0 | _ |
| CONTRA COSTA | _ | _ | _ | _ |
| DEL NORTE | _ | _ | _ | _ |
| EL DORADO | 3 | _ | 2 | 1 |
| FRESNO | (i) 14 | | (i) 14 | |
| GLENN | _ | _ | _ | |
| HUMBOLDT | 5 | _ | 4 | 1 |
| IMPERIAL | 4 | _ | 2 | 2 |
| INYO | 2 | _ | 1 | 1 |
| KERN | 96 | _ | 1 | 95 |
| KINGS | 2 | 0 | 1 | 1 |
| LAKE | 7 | _ | 5 | 2 |
| LASSEN | 1 | _ | 1 | _ |
| LOS ANGELES | 146 | 1 | 0 | 145 |
| MADERA | 9 | 0 | 0 | 9 |
| MARIN | 17 | 3 | 13 | 1 |
| MARIPOSA | 1 | _ | 1 | _ |
| MENDOCINO | 9 | _ | 9 | _ |
| MERCED | 14 | _ | 9 | 5 |
| MODOC | (i) 0 | (i) 0 | (i) 0 | (i) 0 |
| MONO | _ | _ | _ | |
| MONTEREY | 6 | _ | _ | 6 |
| NAPA | 8 | 0 | 8 | 0 |
| NEVADA | 6 | 0 | 6 | 0 |
| ORANGE | 0 | 0 | 0 | 0 |
| PLACER | 14 | _ | 13 | 1 |
| PLUMAS | 2 | _ | 2 | |
| RIVERSIDE | 57 | _ | 37 | 20 |
| SACRAMENTO | 190 | 0 | 12 | 178 |
| SAN BENITO | _ | _ | _ | |
| SAN BERNARDINO | 50 | 2 | 9 | 39 |
| SAN DIEGO | 297 | 113 | 171 | 13 |
| SAN FRANCISCO | 12 | 0 | 2 | 10 |
| SAN JOAQUIN | 39 | _ | 34 | 5 |
| SAN LUIS OBISPO | 14 | _ | 14 | 0 |
| SAN MATEO | _ | _ | _ | _ |
| SANTA BARBARA | (i) 2 | (i) 0 | (i) 2 | (i) 0 |
| SANTA CLARA | 110 | 0 | 26 | 84 |
| SANTA CRUZ | 22 | 10 | 2 | 10 |
| SHASTA | 10 | _ | 2 | 8 |
| SIERRA | _ | _ | _ | _ |
| SISKIYOU | 3 | 1 | 2 | 0 |
| SOLANO | 45 | | 28 | 17 |

| | | Dismissals for Delay | | |
|------------|-------|----------------------|--------------------|-------------|
| COUNTY | Total | in Prosecution | Other Before Trial | After Trial |
| | (A) | (B) | (C) | (D) |
| STATEWIDE | 1,456 | 133 | 588 | 735 |
| SONOMA | 44 | | 44 | _ |
| STANISLAUS | 12 | 0 | 6 | 6 |
| SUTTER | 11 | 2 | _ | 9 |
| TEHAMA | 4 | | 4 | _ |
| TRINITY | | | | _ |
| TULARE | 8 | 0 | 8 | 0 |
| TUOLUMNE | 3 | 0 | 1 | 2 |
| VENTURA | 72 | 1 | 43 | 28 |
| YOLO | 15 | 0 | 1 | 14 |
| YUBA | 0 | 0 | 0 | 0 |

(A) Sum of B through D.

Notes:

| | | | | After Trial | | |
|-----------------|-----------|----------------------|-----------------------|----------------|-----------------|--|
| COLDUTTY | T 1 | Dismissals for Delay | | ъ. | P. C. | |
| COUNTY | Total (A) | in Prosecution (B) | Other BeforeTrial (C) | By Jury (D) | By Court (E) | |
| STATEWIDE | 214,138 | 11,000 | 97,443 | 82 | 105,613 | |
| ALAMEDA | 2,017 | 1,093 | 621 | 02 | 303 | |
| ALPINE | 2,017 | 0 | 1 | 0 | 1 | |
| AMADOR | 35 | 1 | 12 | 0 | 22 | |
| BUTTE | 2,081 | 0 | 1,545 | 2 | 534 | |
| CALAVERAS | 669 | 100 | 342 | 0 | 227 | |
| | | 0 | 30 | 0 | | |
| COLUSA | 43 | | | · · | 13 | |
| CONTRA COSTA | (i) 21 | (i) 0 | (i) 9 | (i) 12 | (i) 0 | |
| DEL NORTE | 136 | 11 | 115 | _ | 10 | |
| EL DORADO | 811 | 87 | 578 | _ | 146 | |
| FRESNO | 263 | 0 | 208 | 0 | 55 | |
| GLENN | | _ | _ | _ | | |
| HUMBOLDT | 745 | _ | 668 | 2 | 75 | |
| IMPERIAL | 1,464 | 18 | 962 | 2 | 482 | |
| INYO | 134 | 20 | 87 | _ | 27 | |
| KERN | 8,241 | 7 | 2,501 | _ | 5,733 | |
| KINGS | 1,788 | 42 | 1,411 | 0 | 335 | |
| LAKE | 1,197 | _ | 784 | 2 | 411 | |
| LASSEN | 355 | | 240 | _ | 115 | |
| LOS ANGELES | 81,044 | 5,062 | 10,067 | 0 | 65,915 | |
| MADERA | 1,233 | 0 | 835 | 0 | 398 | |
| MARIN | 1,102 | 300 | 628 | 2 | 172 | |
| MARIPOSA | 159 | 1 | 90 | _ | 68 | |
| MENDOCINO | 242 | _ | 207 | 1 | 34 | |
| MERCED | 2,041 | 7 | 1,990 | _ | 44 | |
| MODOC | (i) 5 | (i) 0 | (i) 5 | (i) 0 | (i) 0 | |
| MONO | 18 | 1 | 16 | | 1 | |
| MONTEREY | 3,110 | 287 | 2,120 | | 703 | |
| NAPA | 387 | 0 | 362 | 0 | 25 | |
| NEVADA | 713 | 49 | 645 | 0 | 19 | |
| ORANGE | 8,566 | 0 | 1,211 | 10 | 7,345 | |
| PLACER | 2,879 | 5 | 2,253 | _ | 621 | |
| PLUMAS | 233 | 21 | 200 | _ | 12 | |
| RIVERSIDE | 2,930 | 44 | 1,349 | 2 | 1,535 | |
| SACRAMENTO | 6,671 | 3 | 2,679 | 0 | 3,989 | |
| SAN BENITO | 109 | 14 | 81 | _ | 14 | |
| SAN BERNARDINO | 18,016 | 2,912 | 14,316 | 26 | 762 | |
| SAN DIEGO | 24,721 | 283 | 23,553 | 0 | 885 | |
| SAN FRANCISCO | 2,823 | 190 | 1,904 | _ | 729 | |
| SAN JOAQUIN | 1,490 | 0 | 1473 | 0 | 17 | |
| SAN LUIS OBISPO | 575 | 2 | 426 | 4 | 143 | |
| SAN MATEO | 836 | 0 | 334 | 0 | 502 | |
| SANTA BARBARA | (i) 547 | (i) 0 | (i) 544 | (i) 2 | (i) 1 | |
| SANTA CLARA | 8,813 | 0 | 2,483 | 0 | 6,330 | |
| SANTA CRUZ | 1,465 | | 929 | _ | 536 | |
| SHASTA | 2,462 | 0 | 2,147 | 0 | 315 | |
| SIERRA | 17 | | 3 | _ | 14 | |
| SISKIYOU | 176 | 16 | 160 | 0 | 0 | |
| SOLANO | 3,659 | | 3,144 | _ | 515 | |

| | | | | After | Trial |
|------------|-----------|---|-----------------------|----------------|--------------|
| COUNTY | Total (A) | Dismissals for Delay in Prosecution (B) | Other BeforeTrial (C) | By Jury (D) | By Court (E) |
| STATEWIDE | 214,138 | 11,000 | 97,443 | 82 | 105,613 |
| SONOMA | 932 | 32 | 353 | 13 | 534 |
| STANISLAUS | 4,901 | 26 | 3,418 | 0 | 1,457 |
| SUTTER | 1,477 | 17 | 401 | | 1,059 |
| TEHAMA | 137 | 0 | 117 | 1 | 19 |
| TRINITY | _ | _ | | | _ |
| TULARE | 96 | 0 | 82 | 1 | 13 |
| TUOLUMNE | 879 | 43 | 656 | 0 | 180 |
| VENTURA | 5,544 | 76 | 4,465 | 0 | 1,003 |
| YOLO | 1,708 | 230 | 529 | 0 | 949 |
| YUBA | 1,420 | 0 | 1,154 | 0 | 266 |

(A) Sum of B through E.

Notes:

| | | | | After | Trial |
|-----------------|-----------|----------------------|---------------------------------------|----------------|-----------------|
| COLINERY | T 1 | Dismissals for Delay | Od DC Til | ъ. т | D. C. A |
| COUNTY | Total (A) | in Prosecution (B) | Other BeforeTrial (C) | By Jury (D) | By Court (E) |
| STATEWIDE | 489,825 | 41,865 | 380,571 | 817 | 66,572 |
| ALAMEDA | 18,377 | 114 | 17,271 | 57 | 935 |
| ALAMEDA | 5 | 0 | | 0 | 933 |
| AMADOR | 118 | 4 | 76 | 0 | 38 |
| BUTTE | 2,950 | 0 | | 14 | 310 |
| CALAVERAS | 2,930 | 0 | , | 14 | 42 |
| COLUSA | 133 | 0 | 115 | 1 | 18 |
| CONTRA COSTA | 9,859 | 11 | 8,766 | 11 | 1,071 |
| DEL NORTE | 165 | 10 | 118 | | 37 |
| EL DORADO | 937 | 143 | 492 | 11 | 291 |
| FRESNO | 12,353 | 60 | | 5 | 782 |
| GLENN | | _ | | _ | |
| HUMBOLDT | 1,159 | 5 | 985 | 0 | 169 |
| IMPERIAL | 847 | 205 | | _ | 294 |
| INYO | 116 | | 98 | | 18 |
| KERN | 9,881 | 2,288 | 6,693 | 18 | 882 |
| KINGS | 2,008 | 382 | 1,350 | 0 | 276 |
| LAKE | 647 | 0 | · | 7 | 330 |
| LASSEN | 174 | _ | 149 | _ | 25 |
| LOS ANGELES | 197,001 | 27,579 | 148,222 | 388 | 20,812 |
| MADERA | 33 | 2 | 12 | 0 | 19 |
| MARIN | 1,848 | 110 | 1,544 | 2 | 192 |
| MARIPOSA | 108 | _ | 100 | _ | 8 |
| MENDOCINO | 1,007 | 95 | 871 | _ | 41 |
| MERCED | 2,928 | 54 | 2,272 | 0 | 602 |
| MODOC | (i) 28 | (i) 8 | (i) 16 | (i) 0 | (i) 4 |
| MONO | 58 | 20 | 36 | | 2 |
| MONTEREY | 1,603 | 92 | 1,298 | 0 | 213 |
| NAPA | 736 | 4 | 662 | 0 | 70 |
| NEVADA | 699 | 1 | 590 | 0 | 108 |
| ORANGE | 36,548 | 3,633 | 27,320 | 86 | 5,509 |
| PLACER | 2,065 | 7 | 1,674 | 1 | 383 |
| PLUMAS | 170 | 10 | 142 | _ | 18 |
| RIVERSIDE | 22,599 | 1,264 | 15,488 | 8 | 5,839 |
| SACRAMENTO | 23,694 | 1,524 | 13,321 | 8 | 8,841 |
| SAN BENITO | 378 | 11 | 339 | _ | 28 |
| SAN BERNARDINO | 28,220 | 2,294 | 19,098 | 15 | 6,813 |
| SAN DIEGO | 32,978 | 97 | 28,435 | 38 | 4,408 |
| SAN FRANCISCO | 10,035 | | 9,619 | | 296 |
| SAN JOAQUIN | 7,617 | 18 | | | 1,429 |
| SAN LUIS OBISPO | 3,011 | _ | 2,649 | | 361 |
| SAN MATEO | 4,767 | 0 | | 5 | 310 |
| SANTA BARBARA | 2,555 | 442 | 1,960 | | 151 |
| SANTA CLARA | 13,945 | 169 | · · · · · · · · · · · · · · · · · · · | 1 | 802 |
| SANTA CRUZ | 2,100 | | · · · · · · · · · · · · · · · · · · · | | 200 |
| SHASTA | 1,832 | 57 | 1,344 | 1 | 430 |
| SIERRA | 7 | _ | 7 | | _ |
| SISKIYOU | 306 | 4 | 248 | _ | 54 |
| SOLANO | _ | _ | _ | _ | _ |

| | | | | After | : Trial |
|------------|---------|-------------------------------------|-------------------|---------|----------|
| COUNTY | Total | Dismissals for Delay in Prosecution | Other BeforeTrial | By Jury | By Court |
| | (A) | (B) | (C) | (D) | (E) |
| STATEWIDE | 489,825 | 41,865 | 380,571 | 817 | 66,572 |
| SONOMA | 4,247 | 106 | 3,855 | 11 | 275 |
| STANISLAUS | 9,862 | 431 | 8,474 | 10 | 947 |
| SUTTER | 1,057 | 26 | 792 | 1 | 238 |
| TEHAMA | 473 | 15 | 395 | _ | 63 |
| TRINITY | _ | _ | _ | _ | _ |
| TULARE | 6,439 | 42 | 5,785 | 11 | 601 |
| TUOLUMNE | 482 | 160 | 218 | 2 | 102 |
| VENTURA | 5,992 | 24 | 5,359 | 11 | 598 |
| YOLO | 1,166 | 7 | 1,137 | 0 | 22 |
| YUBA | 1,236 | 296 | 678 | 1 | 261 |

(A) Sum of B through E.

Notes:

| | | Dismissals for Delay | | |
|-----------------|---------|----------------------|--------------------|-------------|
| COUNTY | Total | in Prosecution | Other Before Trial | After Trial |
| | (A) | (B) | (C) | (D) |
| STATEWIDE | 304,591 | 33,946 | 91,058 | 179,587 |
| ALAMEDA | 10,245 | 33 | 3,446 | 6,766 |
| ALPINE | 1 | 0 | 0 | 1 |
| AMADOR | 203 | 1 | 18 | 184 |
| BUTTE | 1,384 | 0 | 599 | 785 |
| CALAVERAS | 214 | 0 | 52 | 162 |
| COLUSA | 61 | _ | 15 | 46 |
| CONTRA COSTA | 6,749 | 271 | 2,570 | 3,908 |
| DEL NORTE | 74 | 5 | 6 | 63 |
| EL DORADO | 1,989 | 378 | 64 | 1,547 |
| FRESNO | 5,890 | 4 | 1,538 | 4,348 |
| GLENN | _ | _ | _ | _ |
| HUMBOLDT | 898 | 28 | 198 | 672 |
| IMPERIAL | 805 | 164 | 2 | 639 |
| INYO | 174 | _ | 46 | 128 |
| KERN | 4,319 | 1,260 | 527 | 2,532 |
| KINGS | 591 | 89 | 92 | 410 |
| LAKE | 368 | 10 | 78 | 280 |
| LASSEN | 224 | 11 | 52 | 161 |
| LOS ANGELES | 107,009 | 4,923 | 39,334 | 62,752 |
| MADERA | 661 | 43 | 118 | 500 |
| MARIN | 1,350 | 99 | 476 | 775 |
| MARIPOSA | 38 | | 11 | 27 |
| MENDOCINO | 406 | 26 | 117 | 263 |
| MERCED | 2,025 | 444 | 277 | 1,304 |
| MODOC | (i) 57 | (i) 4 | (i) 24 | (i) 29 |
| MONO | 96 | 24 | (-) - | 72 |
| MONTEREY | 1,957 | 408 | 108 | 1,441 |
| NAPA | 485 | 0 | 183 | 302 |
| NEVADA | 699 | 22 | 264 | 413 |
| ORANGE | 37,461 | 14,439 | 6,809 | 16,213 |
| PLACER | 1,853 | 329 | 389 | 1,135 |
| PLUMAS | 104 | 52 | 10 | 42 |
| RIVERSIDE | 16,347 | 1,718 | 3,310 | 11,319 |
| SACRAMENTO | 8,440 | 41 | 2,070 | 6,329 |
| SAN BENITO | 531 | 7 | 91 | 433 |
| SAN BERNARDINO | 16,753 | 3,550 | 6,219 | 6,984 |
| SAN DIEGO | 25,895 | 3,267 | 7,829 | 14,799 |
| SAN FRANCISCO | 5,380 | 279 | 479 | 4,622 |
| SAN JOAQUIN | 6,011 | 210 | 1,130 | 4,671 |
| SAN LUIS OBISPO | 1,564 | _ | 723 | 841 |
| SAN MATEO | 3,303 | 0 | 1,077 | 2,226 |
| SANTA BARBARA | 2,536 | 238 | 892 | 1,406 |
| SANTA CLARA | 9,805 | 505 | 4,210 | 5,090 |
| SANTA CRUZ | 1,662 | 415 | 403 | 844 |
| SHASTA | 1,166 | 15 | 158 | 993 |
| SIERRA | 9 | _ | 2 | 7 |
| SISKIYOU | 158 | 1 | 53 | 104 |
| SOLANO | _ | _ | _ | _ |
| · | | | | |

| | | Dismissals for Delay | | |
|------------|---------|----------------------|--------------------|-------------|
| COUNTY | Total | in Prosecution | Other Before Trial | After Trial |
| | (A) | (B) | (C) | (D) |
| STATEWIDE | 304,591 | 33,946 | 91,058 | 179,587 |
| SONOMA | 2,557 | _ | 1,024 | 1,533 |
| STANISLAUS | 3,166 | 8 | 1,012 | 2,146 |
| SUTTER | 862 | 126 | 150 | 586 |
| TEHAMA | 471 | | 79 | 392 |
| TRINITY | _ | | | _ |
| TULARE | 1,935 | 2 | 167 | 1,766 |
| TUOLUMNE | 796 | 116 | 313 | 367 |
| VENTURA | 5,886 | 1 | 2,119 | 3,766 |
| YOLO | 562 | 229 | 55 | 278 |
| YUBA | 406 | 151 | 70 | 185 |

(A) Sum of B through D.

Notes:

Table 6

| | Genera | al civil unl | imited | Limited civil | | | Unlawful | detainers | Small claims | |
|-------------|--------|--------------|--------|---------------|---------------|------|----------|------------|--------------|------------|
| | dispo | osed of in | less | dispo | osed of in | less | disposed | of in less | disposed | of in less |
| | tha | an _ mont | hs | th | than _ months | | | days | than _ | days |
| Fiscal year | 12 | 18 | 24 | 12 | 18 | 24 | 30 | 45 | 70 | 90 |
| | (A) | (B) | (C) | (D) | (E) | (F) | (G) | (H) | (I) | (J) |
| 2000-01 | 64% | 83% | 90% | 85% | 92% | 95% | 56% | 74% | 74% | 85% |
| 1999–00 | 60% | 81% | 89% | 82% | 90% | 94% | 54% | 71% | 69% | 84% |
| 1998–99 | 59% | 79% | 88% | 81% | 89% | 94% | 54% | 73% | 71% | 83% |
| 1997–98 | 56% | 76% | 86% | 77% | 87% | 93% | 50% | 69% | 67% | 76% |
| 1996–97 | 56% | 76% | 86% | 76% | 85% | 89% | 49% | 68% | 77% | 87% |

| | | al Civil Unli | | | Limited Civi | | | Detainers Of in Less | Small Disposed | |
|-----------------|------------|---------------|--------------|------------|--------------|------------|--------------|-------------------------|----------------|------------|
| | _ | han _ Month | | | Γhan _ Month | | Than | _ Days | Than _ | _ Days |
| COUNTY | 12 | 18 | 24 | 12 | 18 | 24 | 30 | 45 | 70 | 90 |
| | (A) | (B) | (<i>C</i>) | (D) | (E) | (F) | (<i>G</i>) | (H) | (I) | (J) |
| STATEWIDE | 64% | 83% | 90% | 85% | 92% | 95% | 56% | 74% | 74% | 85% |
| ALAMEDA | (i) | (i) | (i) | 86% | 92% | 96% | 41% | 56% | 68% | 77% |
| ALPINE | 78% | 84% | 88% | | _ | _ | 100% | 100% | 100% | 100% |
| AMADOR | (i) | (i) | (i) | 93% | 96% | 98% | 52% | 70% | 80% | 89% |
| BUTTE | 65% | 84% | 91% | 95% | 98% | 98% | 52% | 68% | 67% | 76% |
| CALAVERAS | 52% | 72% | 80% | 89% | 92% | 95% | 57% | 77% | 77% | 86% |
| COLUSA | 75% | 97% | 98% | 98% | 98% | 100% | 39% | 68% | 82% | 88% |
| CONTRA COSTA | _ | _ | | 94% | 96% | 97% | 44% | 65% | 74% | 84% |
| DEL NORTE | _ | _ | | _ | | | | | _ | |
| EL DORADO | 68% | 86% | 91% | 61% | 85% | 97% | 77% | 96% | 63% | 86% |
| FRESNO | 63% | 84% | 93% | 96% | 99% | 99% | 61% | 80% | 41% | 78% |
| GLENN | _ | _ | _ | _ | _ | _ | _ | _ | _ | _ |
| HUMBOLDT | _ | _ | _ | 94% | 98% | 99% | 64% | 85% | 60% | 87% |
| IMPERIAL | 41% | 56% | 72% | 96% | 97% | 98% | 81% | 90% | 93% | 97% |
| INYO | 87% | 100% | 100% | 100% | 100% | 100% | 35% | 73% | 96% | 98% |
| KERN | 69% | 87% | 94% | 89% | 94% | 97% | 68% | 83% | 78% | 96% |
| KINGS | 74% | 90% | 94% | 91% | 94% | 95% | 57% | 73% | 89% | 97% |
| LAKE | 52% | 72% | 88% | 94% | 97% | 98% | 48% | 72% | 55% | 74% |
| LASSEN | 58% | 75% | 83% | 94% | 98% | 99% | 71% | 88% | 73% | 81% |
| LOS ANGELES | 62% | 85% | 94% | 78% | 88% | 92% | 53% | 71% | 79% | 89% |
| MADERA | _ | _ | _ | _ | _ | _ | _ | _ | _ | |
| MARIN | 62% | 82% | 90% | 89% | 94% | 96% | 37% | 51% | 77% | 86% |
| MARIPOSA | 42% | 58% | 60% | 53% | 64% | 66% | 73% | 93% | 100% | 100% |
| MENDOCINO | | | | | | | | | | |
| MERCED | 52% | 70% | 80% | 95% | 99% | 100% | 60% | 83% | 60% | 74% |
| MODOC | 77% | 81% | 100% | 100% | 100% | 100% | 38% | 63% | 89% | 93% |
| MONO | 43% | 59% | 68% | 84% | 89% | 97% | 35% | 41% | 27% | 62% |
| MONTEREY | 72% 79% | 87% 90% | 93% 95% | 54% 89% | 72% 92% | 77% 94% | 41% | 54% 76% | 78% 75% | 86% 88% |
| NAPA NEVADA | 67% | 84% | 93% | 94% | 92% | 94% | 60% 65% | 83% | 59% | 69% |
| ORANGE | 67% | 84% | 93% | 94% | 98% | 99% | 61% | 81% | 70% | 74% |
| PLACER | 84% | 96% | 90% | 98% | 99% | 99% | 59% | 76% | 70% | 85% |
| PLUMAS | 59% | 86% | 95% | 96% | 97% | 98% | 43% | 65% | 63% | 66% |
| RIVERSIDE | 56% | 74% | 84% | 92% | 96% | 98% | 68% | 84% | 76% | 86% |
| SACRAMENTO | 46% | 71% | 86% | 7270 | 7070 | 7870 | 0070 | 0470 | 7070 | 0070 |
| SAN BENITO | 49% | 71% | 78% | 91% | 95% | 98% | 63% | 92% | 85% | 88% |
| SAN BERNARDINO | 58% | 77% | 87% | 84% | 94% | 98% | 66% | 87% | 61% | 77% |
| SAN DIEGO | 81% | 95% | 98% | 93% | 98% | 99% | 64% | 87% | 84% | 92% |
| SAN FRANCISCO | _ | _ | | 87% | 95% | 98% | 42% | 58% | 21% | 73% |
| SAN JOAQUIN | 67% | 77% | 84% | 83% | 89% | 92% | 58% | 79% | 74% | 82% |
| SAN LUIS OBISPO | 61% | 83% | 92% | 56% | 60% | 62% | 44% | 60% | 60% | 73% |
| SAN MATEO | 71% | 75% | 75% | 88% | 89% | 89% | 59% | 78% | 82% | 89% |
| SANTA BARBARA | | | | 84% | 91% | 96% | 45% | 64% | 78% | 83% |
| SANTA CLARA | 59% | 76% | 86% | 89% | 93% | 97% | 45% | 51% | 59% | 100% |
| SANTA CRUZ | 29% | 42% | 48% | 88% | 93% | 98% | 17% | 24% | 68% | 77% |
| SHASTA | 22% | 67% | 88% | 96% | 99% | 100% | 71% | 88% | 81% | 86% |
| SIERRA | 43% | 71% | 86% | 80% | 100% | 100% | 0% | 75% | 75% | 75% |
| SISKIYOU | 59% | 84% | 93% | 96% | 97% | 100% | 70% | 86% | 82% | 90% |
| SOLANO | | _ | | | _ | _ | _ | | _ | |

| | Gener | ral Civil Unli | mited | | Limited Civil | | Unlawful | Detainers | Small Claims | |
|------------|-------|----------------|-------|-----|---------------------|------|--------------|------------|---------------------|--------|
| | Disp | osed Of in L | ess | Dis | Disposed Of in Less | | | Of in Less | Disposed Of in Less | |
| | T | han _ Month | IS | | Γhan _ Month | IS | Than | _ Days | Than | _ Days |
| COUNTY | 12 | 18 | 24 | 12 | 18 | 24 | 30 | 45 | 70 | 90 |
| | (A) | (B) | (C) | (D) | (E) | (F) | (<i>G</i>) | (H) | (I) | (J) |
| STATEWIDE | 64% | 83% | 90% | 85% | 92% | 95% | 56% | 74% | 74% | 85% |
| SONOMA | 58% | 74% | 84% | 78% | 85% | 88% | 49% | 66% | 82% | 88% |
| STANISLAUS | 63% | 86% | 95% | 91% | 97% | 99% | 47% | 69% | 74% | 85% |
| SUTTER | 61% | 88% | 98% | 89% | 97% | 99% | 63% | 86% | 75% | 80% |
| TEHAMA | 61% | 84% | 93% | 94% | 96% | 99% | 52% | 71% | 85% | 92% |
| TRINITY | _ | _ | _ | _ | _ | _ | _ | _ | _ | _ |
| TULARE | 76% | 92% | 97% | 88% | 96% | 98% | 70% | 84% | 72% | 85% |
| TUOLUMNE | 75% | 95% | 98% | 97% | 99% | 100% | 54% | 83% | 45% | 50% |
| VENTURA | 85% | 95% | 97% | 98% | 100% | 100% | 74% | 86% | 82% | 91% |
| YOLO | 65% | 88% | 97% | | _ | | _ | _ | _ | _ |
| YUBA | _ | _ | _ | 94% | 97% | 98% | 38% | 50% | 47% | 53% |

Note:

— The court did not submit a report in this category.

Superior Courts

FIGURE9—Felony
Filings and Dispositions
Fiscal Years 1991–92 Through 2000–01

300,000
250,000
200,000
Dispositions
150,000
50,000

FIGURE 10—Nontraffic Misdemeanor Filings and Dispositions Fiscal Years 1991–92 Through 2000–01

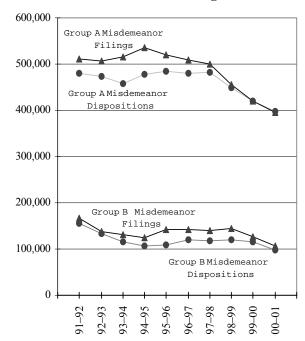


FIGURE 11—Traffic Misdemeanor Filings and Dispositions Fiscal Years 1991–92 Through 2000–01

86-26

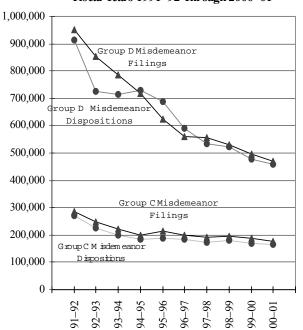
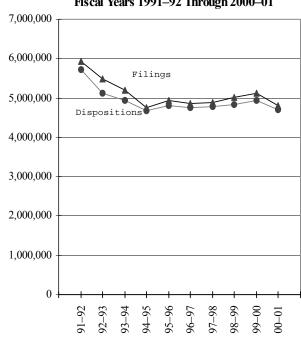


FIGURE 12—Traffic Infraction Filings and Dispositions Fiscal Years 1991–92 Through 2000–01



SOURCE: TABLE 7

Table 7

Fiscal Years 1991-92 Through 2000-01

| | Total | | | Nontraffic | : | | Traffic | | | |
|-------------|--------------|----------|---------|------------|-------------|---------|---------|-------------|-----------|--|
| | excluding | | Misden | eanors | | Misden | neanors | | Parking | |
| Fiscal year | parking | Felonies | Group A | Group B | Infractions | Group C | Group D | Infractions | appeals | |
| | (A) | (B) | (C) | (D) | (E) | (F) | (G) | (H) | (I) | |
| Filings | | | | | | , | | | | |
| 2000-01 | 6,459,351 | 237,491 | 396,251 | 106,231 | 253,812 | 176,374 | 471,011 | 4,818,181 | 984 | |
| 1999-00 | 6,846,062 | 238,685 | 420,329 | 127,157 | 242,917 | 189,282 | 496,896 | 5,130,796 | 3,513 | |
| 1998–99 | 6,824,843 | 244,417 | 455,162 | 145,048 | 245,980 | 196,341 | 531,054 | 5,006,841 | 3,190 | |
| 1997–98 | 6,744,264 | 260,311 | 499,884 | 139,326 | 205,430 | 191,034 | 554,785 | 4,893,494 | 3,385 | |
| 1996–97 | 6,718,377 | 251,575 | 508,294 | 142,802 | 196,770 | 198,602 | 561,823 | 4,858,511 | 3,852 | |
| 1995–96 | 6,894,521 | 245,587 | 520,090 | 141,424 | 201,140 | 213,526 | 623,735 | 4,949,019 | 255,506 | |
| 1994–95 | 6,763,719 | 256,959 | 535,050 | 124,713 | 165,343 | 200,845 | 719,662 | 4,761,147 | 231,165 | |
| 1993–94 | 7,258,858 | 247,589 | 514,981 | 130,858 | 167,511 | 223,410 | 786,266 | 5,188,243 | 1,374,381 | |
| 1992–93 | 7,663,594 | 244,137 | 507,558 | 138,612 | 190,524 | 246,524 | 854,050 | 5,482,189 | 5,158,770 | |
| 1991–92 | 8,294,246 | 243,093 | 511,345 | 165,644 | 205,326 | 286,673 | 952,139 | 5,930,026 | 5,731,351 | |
| Disposition | Dispositions | | | | | | | | | |
| 2000-01 | 6,255,602 | 192,680 | 397,661 | 97,368 | 230,827 | 167,083 | 457,843 | 4,712,140 | 1,573 | |
| 1999–00 | 6,530,198 | 199,799 | 419,541 | 115,186 | 222,039 | 169,922 | 475,685 | 4,928,026 | 3,752 | |
| 1998–99 | 6,511,777 | 209,010 | 448,831 | 120,248 | 208,153 | 179,081 | 521,029 | 4,825,425 | 4,712 | |
| 1997–98 | 6,487,991 | 212,737 | 481,676 | 118,352 | 179,033 | 174,581 | 532,855 | 4,788,757 | 7,497 | |
| 1996–97 | 6,515,968 | 210,282 | 480,031 | 119,329 | 168,083 | 185,160 | 591,117 | 4,761,966 | 7,115 | |
| 1995–96 | 6,684,282 | 215,158 | 484,117 | 109,769 | 194,303 | 189,600 | 689,314 | 4,802,021 | 212,472 | |
| 1994–95 | 6,550,450 | 212,247 | 478,591 | 106,764 | 166,185 | 183,697 | 727,838 | 4,675,128 | 229,092 | |
| 1993–94 | 6,794,419 | 205,787 | 456,767 | 115,193 | 164,928 | 199,540 | 715,836 | 4,936,368 | 1,315,019 | |
| 1992–93 | 7,067,313 | 214,709 | 472,881 | 133,398 | 181,098 | 226,890 | 725,526 | 5,112,811 | 4,515,854 | |
| 1991–92 | 7,925,110 | 211,403 | 480,530 | 155,003 | 171,869 | 269,014 | 912,680 | 5,724,611 | 5,050,351 | |
| Disposition | s per 100 fi | lings | | | | | | | | |
| 2000-01 | 97 | 81 | 100 | 92 | 91 | 95 | 97 | 98 | 160 | |
| 1999-00 | 95 | 84 | 100 | 91 | 91 | 90 | 96 | 96 | 107 | |
| 1998–99 | 95 | 86 | 99 | 83 | 85 | 91 | 98 | 96 | 148 | |
| 1997–98 | 96 | 82 | 96 | 85 | 87 | 91 | 96 | 98 | 221 | |
| 1996–97 | 97 | 84 | 94 | 84 | 85 | 93 | 105 | 98 | 185 | |
| 1995–96 | 97 | 88 | 93 | 78 | 97 | 89 | 111 | 97 | 83 | |
| 1994–95 | 97 | 83 | 89 | 86 | 101 | 91 | 101 | 98 | 99 | |
| 1993–94 | 94 | 83 | 89 | 88 | 98 | 89 | 91 | 95 | 96 | |
| 1992–93 | 92 | 88 | 93 | 96 | 95 | 92 | 85 | 93 | 88 | |
| 1991–92 | 96 | 87 | 94 | 94 | 84 | 94 | 96 | 97 | 88 | |

Column Key:

⁽A) Sum of B through H.

⁽B) Due to trial court unification, AOC reporting practice no longer treats criminal appearances in superior courts as filings separate from the appearance of the same defendant in preliminary proceedings at the former municipal courts. This has resulted in the reporting of fewer criminal filings than would have been reported under the previous practice. Dispositions exclude certified pleas and defendants held to answer at the lower court level.

⁽I) Parking functions, except for parking appeals, were transferred to local government in the early 1990s.

| | Total | I | | Nontraffic | 1 | | Traffic | <u> </u> | |
|-----------------|-----------|----------|---------|------------|-------------|---------|---------|-------------|-------------|
| | Excluding | - | Misdem | | | Misdem | | | Parking |
| COUNTY | Parking | Felonies | Group A | Group B | Infractions | Group C | Group D | Infractions | Appeals |
| COUNTT | | (B) | (C) | (D) | (E) | (F) | (G) | (H) | Appears (I) |
| STATEWIDE | 6,459,351 | 237,491 | 396,251 | 106,231 | 253,812 | 176,374 | 471,011 | 4,818,181 | 984 |
| ALAMEDA | 296,546 | 8,672 | 17,135 | 5,466 | 14,417 | 5,562 | 27,224 | 218,070 | 85 |
| ALPINE | 1,514 | 41 | 36 | 98 | 56 | 44 | 20 | 1,219 | 0 |
| AMADOR | 7,934 | 318 | 504 | 124 | 192 | 192 | 875 | 5,729 | _ |
| BUTTE | 33,624 | 1,548 | 3,240 | 867 | 2,858 | 1,481 | 1,114 | 22,516 | 0 |
| CALAVERAS | 5,257 | 163 | 465 | 120 | 373 | 204 | 283 | 3,649 | 0 |
| COLUSA | 10,990 | 190 | 447 | 139 | 61 | 271 | 348 | 9,534 | _ |
| CONTRA COSTA | 155,452 | 5,010 | 8,465 | 1,634 | 7,755 | 5,022 | 7,687 | 119,879 | 0 |
| DEL NORTE | 8,626 | 422 | 526 | 160 | 98 | 333 | 337 | 6,750 | _ |
| EL DORADO | 22,488 | 740 | 848 | 454 | 289 | 764 | 801 | 18,592 | _ |
| FRESNO | 135,533 | 11,419 | 11,673 | 1,970 | 1,803 | 5,897 | 20,425 | 82,346 | 107 |
| GLENN | _ | _ | _ | _ | _ | _ | _ | _ | _ |
| HUMBOLDT | 22,547 | 986 | 1,781 | 780 | 431 | 1,211 | 1,269 | 16,089 | _ |
| IMPERIAL | 48,662 | 1,121 | 2,629 | 703 | 9 | 1,153 | 2,749 | 40,298 | 18 |
| INYO | 13,506 | 186 | 253 | 356 | 41 | 237 | 490 | 11,943 | _ |
| KERN | 150,713 | 5,805 | 12,801 | 3,309 | 3,899 | 4,522 | 16,627 | 103,750 | 7 |
| KINGS | 26,668 | 1,514 | 1,816 | 107 | 242 | 888 | 1,511 | 20,590 | 0 |
| LAKE | 12,222 | 588 | 1,176 | 196 | 293 | 716 | 959 | 8,294 | 0 |
| LASSEN | 9,037 | 353 | 233 | 127 | 90 | 221 | 219 | 7,794 | _ |
| LOS ANGELES | 2,032,272 | 56,404 | 103,847 | 33,922 | 43,085 | 42,556 | 168,452 | 1,584,006 | 629 |
| MADERA | 21,019 | 1,879 | 1,620 | 1,078 | 212 | 880 | 2,292 | 13,058 | 0 |
| MARIN | 42,165 | 1,015 | 1,949 | 589 | 1,088 | 1,334 | 2,072 | 34,118 | _ |
| MARIPOSA | 1,017 | 206 | 323 | 74 | 36 | 78 | 75 | 225 | _ |
| MENDOCINO | 25,886 | 1,114 | 1,753 | 1,675 | 238 | 1,016 | 2,297 | 17,793 | _ |
| MERCED | 52,177 | 2,941 | 3,617 | 2,037 | 6 | 1,581 | 6,779 | 35,216 | 0 |
| MODOC | (i) 1,335 | (i) 115 | (i) 85 | (i) 23 | (i) 0 | (i) 70 | (i) 91 | (i) 951 | (i) 0 |
| MONO | 5,538 | 161 | 250 | 110 | 237 | 110 | 278 | 4,392 | _ |
| MONTEREY | 81,160 | 2,558 | 5,885 | 1,876 | 1,716 | 3,322 | 5,191 | 60,612 | 0 |
| NAPA | 21,382 | 905 | 1,709 | 36 | 378 | 991 | 1,955 | 15,408 | 0 |
| NEVADA | 17,198 | 514 | 987 | 552 | 338 | 668 | 1,083 | 13,056 | |
| ORANGE | 550,010 | 13,074 | 34,630 | 8,618 | 14,246 | 15,369 | 12,652 | 451,421 | 103 |
| PLACER | 52,401 | 1,537 | 3,485 | 732 | 791 | 1,829 | 2,382 | 41,645 | _ |
| PLUMAS | 6,138 | 190 | 342 | 91 | 630 | 272 | 124 | 4,489 | |
| RIVERSIDE | 293,320 | 13,628 | 17,875 | 3,098 | 13,353 | 8,780 | 28,475 | 208,111 | 0 |
| SACRAMENTO | 11,371 | 11,371 | (i) | (i) | (i) | (i) | (i) | (i) | _ |
| SAN BENITO | 11,973 | 309 | 584 | 166 | 45 | 354 | 298 | 10,217 | |
| SAN BERNARDINO | 328,321 | 15,554 | 25,779 | 5,745 | 29,472 | 10,691 | 35,699 | 205,381 | 0 |
| SAN DIEGO | 525,763 | 16,263 | 30,422 | 3,034 | 42,488 | 13,968 | 26,243 | 393,345 | 0 |
| SAN FRANCISCO | 168,893 | 6,814 | 5,359 | 119 | 31,071 | 1,865 | 3,272 | 120,393 | |
| SAN JOAQUIN | 108,352 | 5,037 | 10,157 | 1,963 | 5,290 | 4,197 | 11,905 | 69,803 | 35 |
| SAN LUIS OBISPO | 60,124 | 1,429 | 4,697 | 2,319 | 2,793 | 2,310 | 2,776 | 43,800 | |
| SAN MATEO | 121,505 | 2,814 | 6,014 | 342 | 917 | 3,786 | 2,638 | 104,994 | 0 |
| SANTA BARBARA | 91,354 | 2,366 | 6,305 | 2,628 | 10,282 | 3,139 | 5,128 | 61,506 | 0 |
| SANTA CLARA | 291,372 | 11,774 | 17,977 | 5,337 | 9,750 | 8,754 | 29,486 | 208,294 | 0 |
| SANTA CRUZ | 45,471 | 2,002 | 3,935 | 252 | 2,434 | 1,794 | 1,589 | 33,465 | 0 |
| SHASTA | 32,068 | 1,758 | 2,523 | 820 | 1,660 | 1,162 | 2,715 | 21,430 | |
| SIERRA | 1,133 | 36 | 61 | 31 | 47 | 35 | 64 | 859 | |
| SISKIYOU | 8,670 | 286 | 295 | 226 | 39 | 191 | 249 | 7,384 | |
| SOLANO | 80,714 | 3,518 | 5,947 | 997 | 1,319 | 1,844 | 3,835 | 63,254 | 0 |

| | Total | | | Nontraffic | | | Traffic | | |
|------------|-----------|----------|---------|------------|-------------|---------|---------|-------------|---------|
| | Excluding | | Misden | neanors | | Misder | neanors | | Parking |
| COUNTY | Parking | Felonies | Group A | Group B | Infractions | Group C | Group D | Infractions | Appeals |
| | (A) | (B) | (C) | (D) | (E) | (F) | (G) | (H) | (I) |
| STATEWIDE | 6,459,351 | 237,491 | 396,251 | 106,231 | 253,812 | 176,374 | 471,011 | 4,818,181 | 984 |
| SONOMA | 79,053 | 2,971 | 7,786 | 1,858 | 1,248 | 3,318 | 4,785 | 57,087 | _ |
| STANISLAUS | 56,394 | 5,520 | 5,520 | 506 | 867 | 2,292 | 2,119 | 39,570 | 0 |
| SUTTER | 13,075 | 1,081 | 869 | 633 | 469 | 438 | 1,148 | 8,437 | 0 |
| TEHAMA | 19,998 | 622 | 1,302 | 405 | 241 | 512 | 1,408 | 15,508 | _ |
| TRINITY | _ | _ | | | | | _ | _ | |
| TULARE | 61,941 | 4,199 | 5,508 | 1,832 | 554 | 2,944 | 8,348 | 38,556 | 0 |
| TUOLUMNE | 7,989 | 399 | 555 | 279 | 310 | 350 | 410 | 5,686 | 0 |
| VENTURA | 129,886 | 2,560 | 9,253 | 1,678 | 2,449 | 3,247 | 6,083 | 104,616 | 0 |
| YOLO | 30,209 | 2,694 | 1,763 | 3,632 | 412 | 1,161 | 2,319 | 18,228 | 0 |
| YUBA | 9,385 | 797 | 1,255 | 308 | 394 | 448 | 1,358 | 4,825 | |

(A) Sum of B through H.

(B) Due to trial court unification, AOC reporting practice no longer treats criminal appearances in superior courts as filings separate

from the appearances of the same defendants in preliminary proceedings at the former municipal courts. This has resulted in the

reporting of fewer criminal filings than would have been reported under the previous practice.

Notes:

| | Total | | | Nontraffic | | | Traffic | | |
|-----------------|------------|----------|---------|------------|-------------|---------|---------|-------------|---------|
| | Excluding | | Misden | | | Misden | | | Parking |
| COUNTY | Parking | Felonies | Group A | Group B | Infractions | Group C | Group D | Infractions | Appeals |
| | (A) | (B) | (C) | (D) | (E) | (F) | (G) | (H) | (I) |
| STATEWIDE | 6,255,602 | 192,680 | 397,661 | 97,368 | 230,827 | 167,083 | 457,843 | 4,712,140 | 1,573 |
| ALAMEDA | 280,606 | 9,024 | 17,488 | 3,503 | 13,245 | 5,633 | 15,422 | 216,291 | 20 |
| ALPINE | 1,511 | 106 | 33 | 56 | 5 | 35 | 16 | 1,260 | 0 |
| AMADOR | 4,412 | 115 | 463 | 96 | 115 | 187 | 648 | 2,788 | _ |
| BUTTE | 32,069 | 1,217 | 3,303 | 702 | 2,603 | 1,355 | 909 | 21,980 | 0 |
| CALAVERAS | 5,353 | 117 | 448 | 178 | 393 | 152 | 361 | 3,704 | 0 |
| COLUSA | 11,471 | 153 | 790 | 158 | 62 | 202 | 1,233 | 8,873 | _ |
| CONTRA COSTA | 159,832 | 4,776 | 8,993 | 939 | 5,513 | 4,165 | 8,765 | 126,681 | 0 |
| DEL NORTE | 8,796 | 316 | 569 | 101 | 39 | 282 | 532 | 6,957 | _ |
| EL DORADO | 16,404 | 244 | 1,145 | 505 | 225 | 926 | 561 | 12,798 | 29 |
| FRESNO | 129,567 | 9,555 | 10,189 | 1,771 | 1,277 | 3,845 | 26,079 | 76,851 | 91 |
| GLENN | _ | _ | _ | _ | _ | | _ | | _ |
| HUMBOLDT | 20,118 | 843 | 1,776 | 744 | 401 | 1,002 | 1,307 | 14,045 | _ |
| IMPERIAL | 40,327 | 931 | 2,410 | 694 | 8 | 1,111 | 2,129 | 33,044 | 13 |
| INYO | 15,555 | 244 | 261 | 379 | 62 | 261 | 490 | 13,858 | _ |
| KERN | 132,762 | 3,352 | 13,093 | 2,437 | 3,908 | 3,889 | 24,759 | 81,324 | 12 |
| KINGS | 27,187 | 1,216 | 1,676 | 90 | 426 | 759 | 1,282 | 21,738 | 0 |
| LAKE | 11,399 | 449 | 1,122 | 174 | 253 | 668 | 787 | 7,946 | 0 |
| LASSEN | 8,439 | 242 | 244 | 124 | 86 | 225 | 175 | 7,343 | _ |
| LOS ANGELES | 2,018,361 | 49,759 | 112,225 | 33,252 | 35,565 | 44,201 | 151,364 | 1,591,995 | 1,184 |
| MADERA | 18,394 | 902 | 1,680 | 846 | 335 | 742 | 3,239 | 10,650 | 0 |
| MARIN | 43,560 | 959 | 1,666 | 407 | 1,093 | 1,104 | 3,227 | 35,104 | _ |
| MARIPOSA | 767 | 133 | 237 | 51 | _ | 50 | 52 | 244 | _ |
| MENDOCINO | 25,133 | (i) 994 | 1,698 | 1,417 | 215 | 874 | 3,161 | 16,774 | 1 |
| MERCED | 41,800 | 2,226 | 3,091 | 1,547 | 36 | 1,256 | 4,410 | 29,234 | 1 |
| MODOC | (i) 1,274 | (i) 59 | (i) 115 | (i) 17 | _ | (i) 59 | (i) 220 | (i) 804 | (i) 0 |
| MONO | 5,424 | 158 | 264 | 97 | 237 | 157 | 197 | 4,314 | _ |
| MONTEREY | 77,914 | 2,321 | 5,099 | 1,778 | 1,427 | 2,694 | 4,217 | 60,378 | 1 |
| NAPA | 19,992 | 793 | 1,602 | 36 | 344 | 889 | 1,741 | 14,587 | 0 |
| NEVADA | 14,961 | 320 | 936 | 484 | 353 | 602 | 2,242 | 10,024 | _ |
| ORANGE | 542,346 | 8,471 | 33,457 | 8,507 | 15,335 | 14,566 | 16,970 | 445,040 | 167 |
| PLACER | 50,726 | 347 | 2,309 | 523 | 334 | 1,382 | 2,030 | 43,801 | _ |
| PLUMAS | 5,401 | 154 | 316 | 79 | 532 | 292 | 100 | 3,928 | _ |
| RIVERSIDE | 263,564 | 11,796 | 17,930 | 2,639 | 10,494 | 8,572 | 40,989 | 171,144 | 0 |
| SACRAMENTO | (i) 11,090 | 10,200 | (i) 686 | (i) 13 | _ | (i) 182 | (i) 9 | _ | _ |
| SAN BENITO | 11,598 | 613 | 553 | 263 | 33 | 306 | 353 | 9,477 | _ |
| SAN BERNARDINO | 294,437 | 13,411 | 26,710 | 5,001 | 30,351 | 10,082 | 23,566 | 185,316 | 0 |
| SAN DIEGO | 496,335 | 15,914 | 29,342 | 3,772 | 30,292 | 12,964 | 24,497 | 379,554 | 0 |
| SAN FRANCISCO | 165,959 | 5,424 | 5,192 | 235 | 34,702 | 1,513 | 2,480 | 116,413 | _ |
| SAN JOAQUIN | 98,488 | 1,982 | 9,014 | 1,952 | 4,454 | 3,004 | 16,970 | 61,112 | 45 |
| SAN LUIS OBISPO | 64,640 | 1,430 | 4,324 | 2,331 | 2,609 | 1,704 | 3,032 | 49,210 | |
| SAN MATEO | 126,188 | 2,628 | 5,606 | 414 | 1,605 | 3,066 | 2,574 | 110,295 | |
| SANTA BARBARA | (i) 90,129 | (i) 456 | 5,746 | 2,279 | 10,339 | 2,523 | 4,231 | 64,555 | 0 |
| SANTA CLARA | 295,156 | 9,859 | 15,863 | 4,932 | 9,109 | 11,472 | 25,890 | 218,031 | 2 |
| SANTA CRUZ | 44,292 | 943 | 3,498 | 271 | 3,300 | 1,766 | 1,416 | 33,098 | 0 |
| SHASTA | 34,053 | 1,069 | 2,351 | 896 | 1,627 | 998 | 2,578 | 24,534 | 1 |
| SIERRA | 968 | 26 | 61 | 32 | 42 | 52 | 52 | 703 | |
| SISKIYOU | 8,193 | 183 | 306 | 294 | 51 | 158 | 175 | 7,026 | |
| SOLANO | 69,539 | 2,803 | 7,188 | 672 | 548 | 2,121 | 2,307 | 53,900 | 6 |

| | Total | | | Nontraffic | | | Traffic | | |
|------------|-----------|----------|---------|------------|-------------|---------|---------|-------------|---------|
| | Excluding | | Misder | neanors | | Misder | neanors | | Parking |
| COUNTY | Parking | Felonies | Group A | Group B | Infractions | Group C | Group D | Infractions | Appeals |
| | (A) | (B) | (C) | (D) | (E) | (F) | (G) | (H) | (I) |
| STATEWIDE | 6,255,602 | 192,680 | 397,661 | 97,368 | 230,827 | 167,083 | 457,843 | 4,712,140 | 1,573 |
| SONOMA | 78,784 | 2,117 | 8,393 | 1,891 | 1,148 | 2,746 | 5,608 | 56,881 | _ |
| STANISLAUS | 57,558 | 2,874 | 6,002 | 448 | 1,188 | 2,118 | 2,230 | 42,698 | 0 |
| SUTTER | 12,832 | 768 | 1,116 | 447 | 475 | 356 | 1,286 | 8,384 | 0 |
| TEHAMA | 19,197 | 553 | 1,305 | 369 | 350 | 460 | 1,142 | 15,018 | _ |
| TRINITY | _ | _ | | | | | _ | _ | _ |
| TULARE | 61,878 | 1,521 | 4,585 | 1,150 | 391 | 2,218 | 5,697 | 46,316 | 0 |
| TUOLUMNE | 7,456 | 378 | 515 | 228 | 225 | 353 | 380 | 5,377 | 0 |
| VENTURA | 126,306 | 2,091 | 8,071 | 1,501 | 2,275 | 3,201 | 6,973 | 102,194 | 0 |
| YOLO | 37,407 | 2,552 | 3,752 | 3,401 | 494 | 1,285 | 3,891 | 22,032 | 0 |
| YUBA | 7,694 | 593 | 854 | 245 | 298 | 298 | 892 | 4,514 | _ |

(A) Sum of B through H.

(B) Felony dispositions include final dispositions only, they exclude certified pleas and defendants held to answer in preunification

municipal courts.

Notes:

(i) Incomplete data; reports were submitted for less than a full year.

10 The court reported that no cases occurred in this category.

— The court did not submit a report in this category.

| Number of dispositions | | | | | | | | |
|------------------------------|----------|-------------|-------------|----------------|--|--|--|--|
| | | | Reduced to | | | | | |
| | Reported | Felony | misdemeanor | Acquittals and | | | | |
| Stage of case at disposition | total | convictions | convictions | dismissals | | | | |
| | (A) | (B) | (C) | (D) | | | | |
| (1) Total | 188,400 | 119,294 | 26,461 | 42,645 | | | | |
| (2) Before trial | 179,729 | 113,531 | 25,738 | 40,460 | | | | |
| (3) After court trial | 3,119 | 1,408 | 472 | 1,239 | | | | |
| (4) After jury trial | 5,552 | 4,355 | 251 | 946 | | | | |

| Percentage of dispositions | | | | | | | | |
|------------------------------|-------|-------------|-------------|----------------|--|--|--|--|
| | | Felony | Misdemeanor | Acquittals and | | | | |
| Stage of case at disposition | Total | convictions | convictions | dismissals | | | | |
| | (A) | (B) | (C) | (D) | | | | |
| (1) Total | 100% | 63% | 14% | 23% | | | | |
| (2) Before trial | 95% | 60% | 14% | 21% | | | | |
| (3) After court trial | 2% | 1% | 0% | 1% | | | | |
| (4) After jury trial | 3% | 2% | 0% | 1% | | | | |

- (A) Sum of B through D. Excludes cases transferred to another court. Percentages may not add to total due to rounding.
- (B) Defendants convicted of one or more felonies.

Row Key:

- Sum of (2) through (4). Percentages may not add to total due to rounding.
 Dispositions before the start of trial. Includes felonies reduced to misdemeanors that subsequently went to trial.

| | | | After Trial | | | |
|--------------------------------|---------------|--------------|-------------|-------------|--|--|
| COUNTY | Total | Before Trial | By Court | By Jury | | |
| | (A) | (B) | (C) | (D) | | |
| STATEWIDE | 188,400 | 179,729 | 3,119 | 5,552 | | |
| ALAMEDA | 8,611 | 8,419 | 85 | 107 | | |
| ALPINE | 104 | 93 | 11 | 0 | | |
| AMADOR | 113 | 107 | 1 | 5 | | |
| BUTTE | 1,207 | 1,179 | 7 | 21 | | |
| CALAVERAS | 117 | 110 | 2 | 5 | | |
| COLUSA | 153 | 150 | 2 | 1 | | |
| CONTRA COSTA | 4,742 | 4,548 | 90 | 104 | | |
| DEL NORTE | 316 | 302 | 5 | 9 | | |
| EL DORADO | 179 | 152 | 21 | 6 | | |
| FRESNO | 9,542 | 9,334 | 131 | 77 | | |
| GLENN | _ | _ | _ | _ | | |
| HUMBOLDT | 842 | 529 | 262 | 51 | | |
| IMPERIAL | 931 | 876 | 46 | 9 | | |
| INYO | 244 | 234 | 8 | 2 | | |
| KERN | 3,278 | 3,016 | 26 | 236 | | |
| KINGS | 1,213 | 1,028 | 144 | 41 | | |
| LAKE | 449 | 419 | 5 | 25 | | |
| LASSEN | 241 | 233 | 4 | 4 | | |
| LOS ANGELES | 47,361 | 44,545 | 243 | 2573 | | |
| MADERA | 898 | 859 | 11 | 28 | | |
| MARIN | 958 | 877 | 41 | 40 | | |
| MARIPOSA | 127 | 126 | - T | 1 | | |
| MENDOCINO MENDOCINO | (i) 991 | 619 | 355 | 17 | | |
| MERCED | 2,150 | 2,098 | 38 | 14 | | |
| MODOC | (i) 59 | (i) 47 | (i) 7 | (i) 5 | | |
| MONO | 158 | 158 | (1) / | (1) 3 | | |
| MONTEREY | 2,319 | 2,241 | 48 | 30 | | |
| NAPA | 773 | 747 | 4 | 22 | | |
| NEVADA | 319 | 295 | 12 | 12 | | |
| ORANGE | 8,235 | 7,845 | 213 | 177 | | |
| PLACER | 343 | 328 | 3 | 12 | | |
| PLUMAS | 78 | 77 | | 12 | | |
| RIVERSIDE | 11,775 | 11,111 | 428 | 236 | | |
| SACRAMENTO | 10,052 | 9,804 | 147 | 101 | | |
| SAN BENITO | 439 | 400 | 7 | 32 | | |
| SAN BERNARDINO | 13,378 | 13,097 | 105 | 176 | | |
| SAN DIEGO | 15,803 | 15,386 | 50 | 367 | | |
| SAN FRANCISCO | 5,416 | 5,300 | 53 | 63 | | |
| SAN JOAQUIN | 1,945 | 1,857 | 39 | 49 | | |
| SAN JOAQUIN SAN LUIS OBISPO | 1,365 | 1,291 | 66 | 8 | | |
| SAN MATEO | 2,609 | 2,532 | 28 | 49 | | |
| SANTA BARBARA | (i) 456 | (i) 455 | (i) 0 | (i) 1 | | |
| SANTA CLARA | 9,818 | 9,427 | 72 | 319 | | |
| SANTA CLARA SANTA CRUZ | 9,818 | 9,427 | 9 | 12 | | |
| SHASTA | 1,056 | 920 | 18 | 47 | | |
| | | | 18 | 47 | | |
| SIERRA SISKIYOU | 26 (i) 183 | (i) 140 | (i) 36 | <u>Z</u> | | |
| SOLANO | 2,735 | 2,613 | 60 | (i) 7 62 | | |

| | | | After | · Trial |
|------------|---------|--------------|----------|---------|
| COUNTY | Total | Before Trial | By Court | By Jury |
| | (A) | (B) | (C) | (D) |
| STATEWIDE | 188,400 | 179,729 | 3,119 | 5,552 |
| SONOMA | 2,117 | 2,029 | 49 | 39 |
| STANISLAUS | 2,871 | 2,777 | 6 | 88 |
| SUTTER | 757 | 750 | 2 | 5 |
| TEHAMA | 553 | 531 | 3 | 19 |
| TRINITY | _ | | | _ |
| TULARE | 1,496 | 1,306 | 48 | 142 |
| TUOLUMNE | 339 | 323 | 4 | 12 |
| VENTURA | 2,090 | 2,003 | 30 | 57 |
| YOLO | 2,541 | 2,506 | 25 | 10 |
| YUBA | 588 | 565 | 9 | 14 |

- (A) Sum of B through D. Excludes cases transferred to another court.
- (B) Dispositions before the start of trial. Includes felonies reduced to misdemeanors that subsequently went to trial.
- (D) Number of felony jury trials. The total is lower than that in column B of table 3a because it does not include felonies reduced to misdemeanors that ultimately go to trial.

Notes:

- (i) Incomplete data; reports were submitted for less than a full year.
- 0 The court reported that no cases occurred in this category.
- The court did not submit a report in this category.

| | | Felony | Misdemeanor | Acquittals and |
|-----------------|---------|-------------|--------------|----------------|
| COUNTY | Total | Convictions | Convictions | Dismissals |
| | (A) | (B) | (<i>C</i>) | (D) |
| STATEWIDE | 188,400 | 119,294 | 26,461 | 42,645 |
| ALAMEDA | 8,611 | 4,622 | 1,538 | 2,451 |
| ALPINE | 104 | 23 | 32 | 49 |
| AMADOR | 113 | 30 | 35 | 48 |
| BUTTE | 1,207 | 886 | 90 | 231 |
| CALAVERAS | 117 | 56 | 27 | 34 |
| COLUSA | 153 | 89 | 18 | 46 |
| CONTRA COSTA | 4,742 | 3,067 | 754 | 921 |
| DEL NORTE | 316 | 219 | 41 | 56 |
| EL DORADO | 179 | 35 | 52 | 92 |
| FRESNO | 9,542 | 5,010 | 2,688 | 1,844 |
| GLENN | _ | _ | _ | _ |
| HUMBOLDT | 842 | 526 | 56 | 260 |
| IMPERIAL | 931 | 530 | 133 | 268 |
| INYO | 244 | 115 | 78 | 51 |
| KERN | 3,278 | 2,055 | 335 | 888 |
| KINGS | 1,213 | 606 | 303 | 304 |
| LAKE | 449 | 167 | 159 | 123 |
| LASSEN | 241 | 68 | 68 | 105 |
| LOS ANGELES | 47,361 | 32,860 | 3,178 | 11,323 |
| MADERA | 898 | 189 | 401 | 308 |
| MARIN | 958 | 392 | 238 | 328 |
| MARIPOSA | 127 | 43 | 63 | 21 |
| MENDOCINO | 991 | 369 | 109 | 513 |
| MERCED | 2,150 | 1,225 | 629 | 296 |
| MODOC | (i) 59 | (i) 14 | (i) 16 | (i) 29 |
| MONO | 158 | 29 | 92 | 37 |
| MONTEREY | 2,319 | 1,499 | 443 | 377 |
| NAPA | 773 | 497 | 94 | 182 |
| NEVADA | 319 | 181 | 32 | 106 |
| ORANGE | 8,235 | 5,058 | 997 | 2,180 |
| PLACER | 343 | 130 | 106 | 107 |
| PLUMAS | 78 | 36 | 0 | 42 |
| RIVERSIDE | 11,775 | 8,390 | 2,084 | 1,301 |
| SACRAMENTO | 10,052 | 5,811 | 1018 | 3,223 |
| SAN BENITO | 439 | 316 | 78 | 45 |
| SAN BERNARDINO | 13,378 | 9,247 | 1,736 | 2,395 |
| SAN DIEGO | 15,803 | 12,901 | 1,494 | 1,408 |
| SAN FRANCISCO | 5,416 | 2,254 | 1,290 | 1,872 |
| SAN JOAQUIN | 1,945 | 948 | 290 | 707 |
| SAN LUIS OBISPO | 1,365 | 758 | 342 | 265 |
| SAN MATEO | 2,609 | 1,982 | 169 | 458 |
| SANTA BARBARA | (i) 456 | (i) 43 | (i) 108 | (i) 305 |
| SANTA CLARA | 9,818 | 7,860 | 973 | 985 |
| SANTA CRUZ | 941 | 353 | 123 | 465 |
| SHASTA | 1,056 | 321 | 416 | 319 |
| SIERRA | 26 | 11 | 10 | 5 |
| SISKIYOU | 183 | 48 | 45 | 90 |
| SOLANO | 2,735 | 1,817 | 395 | 523 |
| DOL41110 | 4,133 | 1,01/ | 393 | .14. |

| | | Felony | Misdemeanor | Acquittals and |
|------------|---------|-------------|-------------|----------------|
| COUNTY | Total | Convictions | Convictions | Dismissals |
| | (A) | (B) | (C) | (D) |
| STATEWIDE | 188,400 | 119,294 | 26,461 | 42,645 |
| SONOMA | 2,117 | 774 | 506 | 837 |
| STANISLAUS | 2,871 | 1,164 | 716 | 991 |
| SUTTER | 757 | 389 | 230 | 138 |
| TEHAMA | 553 | 250 | 159 | 144 |
| TRINITY | _ | _ | _ | _ |
| TULARE | 1,496 | 374 | 610 | 512 |
| TUOLUMNE | 339 | 241 | 46 | 52 |
| VENTURA | 2,090 | 1,724 | 45 | 321 |
| YOLO | 2,541 | 430 | 620 | 1,491 |
| YUBA | 588 | 262 | 153 | 173 |

(A) Sum of B through D. Excludes cases transferred to another court.

(B) Defendants convicted of one or more felonies.

(C) Defendants convicted of one or more misdemeanors but not convicted of a felony.

Notes:

(i) Incomplete data; reports were submitted for less than a full year.

O The court reported that no cases occurred in this category.

— The court did not submit a report in this category.

Table 9

| Number of bindovers, certified pleas, and dismissals at or before preliminary hearing | | | | | | | | |
|---|----------|----------------|----------------|----------------|--|--|--|--|
| | | Held to answer | Felony reduced | | | | | |
| | Reported | or felony | to misdemeanor | Acquittals and | | | | |
| | total | guilty pleas | guilty pleas | dismissals | | | | |
| | (A) | (B) | (<i>C</i>) | (D) | | | | |
| (1) Total | 226,343 | 173,733 | 20,674 | 31,936 | | | | |
| (2) Before preliminary hearing | 160,251 | 109,072 | 20,244 | 30,935 | | | | |
| (3) After preliminary hearing | 66,092 | 64,661 | 430 | 1,001 | | | | |

| Percentage of bindovers, certified pleas, and dismissals at or before preliminary hearing | | | | |
|---|-------|----------------|--------------|----------------|
| | | Held to answer | | |
| | | or felony | Misdemeanor | Acquittals and |
| | Total | guilty plea | convictions | dismissals |
| | (A) | (B) | (<i>C</i>) | (D) |
| (1) Total | 100% | 77% | 9% | 14% |
| (2) Before preliminary hearing | 71% | 48% | 9% | 14% |
| (3) After preliminary hearing | 29% | 29% | 0% | 0% |

Column Key:

- (A) Sum of B through D. Excludes cases transferred to another court. Percentages may not add to total due to rounding.
- (B) Defendants who entered a certified plea, were held to answer, or waived a preliminary hearing.
- (D) Includes felonies reduced to misdemeanors.

Row Key:

(1) Sum of (2) and (3).

| | | D - f | A C |
|------------------------|-------------------------|-----------------------|----------------------|
| | | Before Preliminary | After Preliminary |
| COLINITY | T-4-1 | Hearing | |
| COUNTY | Total | · · | Hearing |
| | (A) | (B) | (C) |
| STATEWIDE | 226,343 9,930 | 160,251 | 66,092 3,046 |
| ALAMEDA ALPINE | 9,930 | 6,884 | |
| AMADOR | 225 | 170 | <u>2</u> 55 |
| | | | |
| BUTTE | 1,313 | 1,017 77 | 296 |
| CALAVERAS COLUSA | 148 127 | 108 | 71 19 |
| | | 2,657 | |
| CONTRA COSTA | 4,596 | 2,037 | 1,939 72 |
| DEL NORTE EL DORADO | 302 | | |
| | 775 | 554 | 221 |
| FRESNO | 10,401 | 8,026 | 2,375 |
| GLENN | 929 | | 205 |
| HUMBOLDT | 838 | 633 | 205 |
| IMPERIAL INYO | 1,007 189 | 899 | 108 54 |
| KERN | 5,465 | 135 3,982 | 1,483 |
| KINGS | 1,372 | 560 | 812 |
| LAKE | 494 | 408 | 86 |
| LASSEN | 337 | 302 | 35 |
| LOS ANGELES | 53,474 | 30,691 | 22,783 |
| MADERA | 1,614 | 1,254 | 360 |
| MARIN | 988 | 826 | 162 |
| MARIPOSA | 17 | 16 | 102 |
| MENDOCINO | 887 | 624 | 263 |
| MERCED | 2,079 | 1,502 | 577 |
| MODOC | (i) 102 | (i) 68 | (i) 34 |
| MONO | 153 | 140 | 13 |
| MONTEREY | 2,272 | 1,786 | 486 |
| NAPA | 795 | 305 | 490 |
| NEVADA | 480 | 224 | 256 |
| ORANGE | 12,238 | 9,452 | 2,786 |
| PLACER | 1,073 | 924 | 149 |
| PLUMAS | 118 | 118 | |
| RIVERSIDE | 12,231 | 9,883 | 2,348 |
| SACRAMENTO | 10,896 | 9,122 | 1,774 |
| SAN BENITO | 81 | | 81 |
| SAN BERNARDINO | 13,559 | 10,986 | 2,573 |
| SAN DIEGO | 25,218 | 17,136 | 8,082 |
| SAN FRANCISCO | 5,604 | 4,008 | 1,596 |
| SAN JOAQUIN | 3,902 | 2,809 | 1,093 |
| SAN LUIS OBISPO | 1,154 | 826 | 328 |
| SAN MATEO | 2,671 | 1,676 | 995 |
| SANTA BARBARA | 1,994 | 1,705 | 289 |
| SANTA CLARA | 9,885 | 7,757 | 2,128 |
| SANTA CRUZ | 1,552 | 1,202 | 350 |
| SHASTA | 1,778 | 1,202 | 576 |
| SIERRA | 28 | 21 | 7 |
| SISKIYOU | 205 | 124 | 81 |
| SOLANO | 2,921 | 2,168 | 753 |

| | | Before | After |
|------------|---------|-------------|-------------|
| | | Preliminary | Preliminary |
| COUNTY | Total | Hearing | Hearing |
| | (A) | (B) | (C) |
| STATEWIDE | 226,343 | 160,251 | 66,092 |
| SONOMA | 2,757 | 2,011 | 746 |
| STANISLAUS | 4,499 | 3,684 | 815 |
| SUTTER | 857 | 692 | 165 |
| TEHAMA | 578 | 480 | 98 |
| TRINITY | _ | | |
| TULARE | 3,048 | 2,547 | 501 |
| TUOLUMNE | 333 | 143 | 190 |
| VENTURA | 2,282 | 1,742 | 540 |
| YOLO | 3,759 | 3,413 | 346 |
| YUBA | 709 | 311 | 398 |

Sum of B through C. Includes numbers of bindovers, certified pleas, and dismissals at or before preliminary hearing. Excludes

cases transferred to another court.

(B) Defendants who were transferred to the superior court after a certified plea, were held to answer, or waived a preliminary hearing.

Notes:

Incomplete data; reports were submitted for less than a full year. The court reported that no cases occurred in this category. (i) 0

| | | Held to Answer | Felony Reduced | |
|-----------------|---------|----------------|----------------|----------------|
| | | or Felony | to Misdemeanor | Acquittals and |
| COUNTY | Total | Guilty Plea | Convictions | Dismissals |
| | (A) | (B) | (C) | (D) |
| STATEWIDE | 226,343 | 173,733 | 20,674 | 31,936 |
| ALAMEDA | 9,930 | 6,588 | 1,408 | 1,934 |
| ALPINE | 33 | 25 | 0 | 8 |
| AMADOR | 225 | 152 | 33 | 40 |
| BUTTE | 1,313 | 1,114 | 64 | 135 |
| CALAVERAS | 148 | 119 | 11 | 18 |
| COLUSA | 127 | 76 | 18 | 33 |
| CONTRA COSTA | 4,596 | 3,529 | 514 | 553 |
| DEL NORTE | 302 | 224 | 27 | 51 |
| EL DORADO | 775 | 632 | 51 | 92 |
| FRESNO | 10,401 | 6,214 | 2,688 | 1,499 |
| GLENN | _ | _ | _ | _ |
| HUMBOLDT | 838 | 657 | 56 | 125 |
| IMPERIAL | 1,007 | 635 | 133 | 239 |
| INYO | 189 | 134 | 29 | 26 |
| KERN | 5,465 | 4,403 | 328 | 734 |
| KINGS | 1,372 | 952 | 217 | 203 |
| LAKE | 494 | 251 | 159 | 84 |
| LASSEN | 337 | 194 | 62 | 81 |
| LOS ANGELES | 53,474 | 43,396 | 1,608 | 8,470 |
| MADERA | 1,614 | 1,004 | 349 | 261 |
| MARIN | 988 | 553 | 230 | 205 |
| MARIPOSA | 17 | 5 | 2 | 10 |
| MENDOCINO | 887 | 548 | 109 | 230 |
| MERCED | 2,079 | 1,264 | 567 | 248 |
| MODOC | (i) 102 | (i) 68 | (i) 12 | (i) 22 |
| MONO | 153 | 27 | 92 | 34 |
| MONTEREY | 2,272 | 1,728 | 328 | 216 |
| NAPA | 795 | 669 | 50 | 76 |
| NEVADA | 480 | 399 | _ | 81 |
| ORANGE | 12,238 | 10,061 | 967 | 1,210 |
| PLACER | 1,073 | 887 | 102 | 84 |
| PLUMAS | 118 | 81 | _ | 37 |
| RIVERSIDE | 12,231 | 9,875 | 1,450 | 906 |
| SACRAMENTO | 10,896 | 7,023 | 1,013 | 2,860 |
| SAN BENITO | 81 | 81 | _ | |
| SAN BERNARDINO | 13,559 | 10,563 | 1,385 | 1,611 |
| SAN DIEGO | 25,218 | 23,643 | 741 | 834 |
| SAN FRANCISCO | 5,604 | 3,035 | 983 | 1,586 |
| SAN JOAQUIN | 3,902 | 3,082 | 289 | 531 |
| SAN LUIS OBISPO | 1,154 | 660 | 293 | 201 |
| SAN MATEO | 2,671 | 2,185 | 120 | 366 |
| SANTA BARBARA | 1,994 | 1,583 | 108 | 303 |
| SANTA CLARA | 9,885 | 8,374 | 765 | 746 |
| SANTA CRUZ | 1,552 | 1,176 | 14 | 362 |
| SHASTA | 1,778 | 1,138 | 368 | 272 |
| SIERRA | 28 | 16 | 10 | 2 |
| SISKIYOU | 205 | 81 | 43 | 81 |
| SOLANO | 2,921 | 2,372 | 244 | 305 |

| | | Held to Answer | Felony Reduced | |
|------------|---------|----------------|----------------|----------------|
| | | or Felony | to Misdemeanor | Acquittals and |
| COUNTY | Total | Guilty Plea | Convictions | Dismissals |
| | (A) | (B) | (C) | (D) |
| STATEWIDE | 226,343 | 173,733 | 20,674 | 31,936 |
| SONOMA | 2,757 | 1,892 | 300 | 565 |
| STANISLAUS | 4,499 | 3,011 | 650 | 838 |
| SUTTER | 857 | 545 | 197 | 115 |
| TEHAMA | 578 | 327 | 137 | 114 |
| TRINITY | _ | _ | _ | _ |
| TULARE | 3,048 | 1,998 | 575 | 475 |
| TUOLUMNE | 333 | 262 | 42 | 29 |
| VENTURA | 2,282 | 2,039 | 12 | 231 |
| YOLO | 3,759 | 1,698 | 601 | 1,460 |
| YUBA | 709 | 485 | 120 | 104 |

(A) Sum of B through D. Includes numbers of bindovers, certified pleas, and dismissals at or before preliminary hearing. Excludes cases transferred to another court.

(B) Defendants who were certified to the superior court after pleading guilty or nolo contendere to felony charges, were held to answer,

or waived a preliminary hearing.

(C) Pleas of guilty.

Notes:

(i) Incomplete data; reports were submitted for less than a full year.

The court reported that no cases occurred in this category.

2002 Court Statistics Report

| Number of dispositions | | | | | | | |
|---------------------------------------|-----------|-------------|--------------|-----------|---------|-------------|--|
| - | | | Before trial | | After | After trial | |
| | Reported | Bail | Guilty | | | | |
| Type of proceeding | total | forfeitures | pleas | Other | By jury | By court | |
| | (A) | (B) | (C) | (D) | (E) | (F) | |
| (1) Group A misdemeanors (nontraffic) | 397,661 | 3,897 | 275,854 | 112,332 | 3,159 | 2,419 | |
| (2) Group B misdemeanors (nontraffic) | 97,368 | 8,629 | 55,427 | 32,102 | 103 | 1,107 | |
| (3) Nontraffic infractions | 230,827 | 66,763 | 92,317 | 52,519 | _ | 19,228 | |
| (4) Group C misdemeanors (traffic) | 167,083 | 177 | 148,786 | 16,139 | 1,350 | 631 | |
| (5) Group D misdemeanors (traffic) | 457,843 | 47,993 | 285,924 | 117,287 | 180 | 6,459 | |
| (6) Traffic infractions | 4,712,140 | 1,889,054 | 722,794 | 1,851,176 | _ | 249,116 | |

| Percentage of dispositions | | | | | | | | | |
|---------------------------------------|-------|-------------|--------------|-------|-------------|----------|--|--|--|
| | | | Before trial | | After trial | | | | |
| | | Bail | Guilty | | | | | | |
| Type of proceeding | Total | forfeitures | pleas | Other | By jury | By court | | | |
| | (A) | (B) | (<i>C</i>) | (D) | (E) | (F) | | | |
| (1) Group A misdemeanors (nontraffic) | 100% | 1.0% | 69.4% | 28.2% | 0.8% | 0.6% | | | |
| (2) Group B misdemeanors (nontraffic) | 100% | 8.9% | 56.9% | 33.0% | 0.1% | 1.1% | | | |
| (3) Nontraffic infractions | 100% | 28.9% | 40.0% | 22.8% | | 8.3% | | | |
| (4) Group C misdemeanors (traffic) | 100% | 0.1% | 89.0% | 9.7% | 0.8% | 0.4% | | | |
| (5) Group D misdemeanors (traffic) | 100% | 10.5% | 62.5% | 25.6% | 0.0% | 1.4% | | | |
| (6) Traffic infractions | 100% | 40.1% | 15.3% | 39.3% | _ | 5.3% | | | |

- **Column Key:** (A) Sum of B through F. Percentages may not add to total due to rounding.
- (D) Includes dismissals and cases transferred to another court.

There are no jury trials in infractions (traffic or nontraffic).

| | | | Before Trial | | After | Trial |
|-----------------|---------|-------------|--------------|---------|---------|----------|
| | | Bail | Guilty | | | |
| COUNTY | Total | Forfeitures | Pleas | Other | By Jury | By Court |
| | (A) | (B) | (C) | (D) | (E) | (F) |
| STATEWIDE | 397,661 | 3,897 | 275,854 | 112,332 | 3,159 | 2,419 |
| ALAMEDA | 17,488 | 590 | 10,706 | 6,092 | 50 | 50 |
| ALPINE | 33 | 9 | 11 | 13 | 0 | 0 |
| AMADOR | 463 | 1 | 326 | 129 | 6 | 1 |
| BUTTE | 3,303 | 5 | 1,982 | 1,187 | 14 | 115 |
| CALAVERAS | 448 | 0 | 262 | 182 | 1 | 3 |
| COLUSA | 790 | 20 | 266 | 503 | | 1 |
| CONTRA COSTA | 8,993 | 107 | 5,454 | 3,162 | 62 | 208 |
| DEL NORTE | 569 | _ | 396 | 172 | 1 | _ |
| EL DORADO | 1,145 | _ | 716 | 415 | 11 | 3 |
| FRESNO | 10,189 | 15 | 4,031 | 6,107 | 13 | 23 |
| GLENN | _ | _ | _ | _ | _ | _ |
| HUMBOLDT | 1,776 | 3 | 1,145 | 573 | 20 | 35 |
| IMPERIAL | 2,410 | 19 | 1,701 | 680 | 4 | 6 |
| INYO | 261 | 1 | 80 | 180 | _ | |
| KERN | 13,093 | 21 | 10,285 | 2,660 | 42 | 85 |
| KINGS | 1,676 | 0 | 1,138 | 391 | 31 | 116 |
| LAKE | 1,122 | 13 | 757 | 331 | 9 | 12 |
| LASSEN | 244 | 1 | 179 | 59 | 1 | 4 |
| LOS ANGELES | 112,225 | 1,189 | 84,854 | 25,006 | 992 | 184 |
| MADERA | 1,680 | 88 | 1,055 | 517 | 4 | 16 |
| MARIN | 1,666 | 219 | 501 | 892 | 23 | 31 |
| MARIPOSA | 237 | 28 | 92 | 116 | | 1 |
| MENDOCINO | 1,698 | 12 | 951 | 726 | 6 | 3 |
| MERCED | 3,091 | 20 | 2,050 | 1,011 | 4 | 6 |
| MODOC | (i) 115 | (i) 1 | (i) 48 | (i) 52 | (i) 7 | (i) 7 |
| MONO | 264 | 38 | 157 | 69 | | _ |
| MONTEREY | 5,099 | _ | 4,232 | 794 | 30 | 43 |
| NAPA | 1,602 | 251 | 626 | 421 | 18 | 286 |
| NEVADA | 936 | 14 | 492 | 258 | 5 | 167 |
| ORANGE | 33,457 | 182 | 25,544 | 7,406 | 241 | 84 |
| PLACER | 2,309 | 3 | 1,668 | 621 | 8 | 9 |
| PLUMAS | 316 | 6 | 222 | 85 | | 3 |
| RIVERSIDE | 17,930 | 59 | 11,439 | 6,194 | 75 | 163 |
| SACRAMENTO | (i) 686 | _ | | | 686 | _ |
| SAN BENITO | 553 | _ | 342 | 195 | 9 | 7 |
| SAN BERNARDINO | 26,710 | 47 | 19,999 | 6,531 | 69 | 64 |
| SAN DIEGO | 29,342 | 277 | 20,363 | 8,371 | 252 | 79 |
| SAN FRANCISCO | 5,192 . | | 1,032 | 4,112 | 45 | 3 |
| SAN JOAQUIN | 9,014 | 118 | 6,858 | 2,000 | 19 | 19 |
| SAN LUIS OBISPO | 4,324 | 159 | 2,631 | 1,511 | 12 | 11 |
| SAN MATEO | 5,606 | 2 | 4,225 | 1,325 | 33 | 21 |
| SANTA BARBARA | 5,746 | 19 | 4,083 | 1,556 | 39 | 49 |
| SANTA CLARA | 15,863 | 11 | 13,090 | 2,707 | 50 | 5 |
| SANTA CRUZ | 3,498 | 0 | 2,306 | 1,147 | 28 | 17 |
| SHASTA | 2,351 | 98 | 1,483 | 752 | 8 | 10 |
| SIERRA | 61 | 2 | 46 | 13 | | |
| SISKIYOU | 306 | 6 | 156 | 143 | | 1 |
| SOLANO | 7,188 | 40 | 4,054 | 2,998 | 37 | 59 |

| | | | Before Trial | After Trial | | |
|------------|---------|-------------|--------------|-------------|---------|----------|
| | | Bail | Guilty | | | |
| COUNTY | Total | Forfeitures | Pleas | Other | By Jury | By Court |
| | (A) | (B) | (C) | (D) | (E) | (F) |
| STATEWIDE | 397,661 | 3,897 | 275,854 | 112,332 | 3,159 | 2,419 |
| SONOMA | 8,393 | 94 | 3,744 | 4,499 | 19 | 37 |
| STANISLAUS | 6,002 | 24 | 4,202 | 1,743 | 29 | 4 |
| SUTTER | 1,116 | 9 | 692 | 415 | 0 | 0 |
| TEHAMA | 1,305 | 4 | 759 | 523 | 1 | 18 |
| TRINITY | _ | _ | _ | _ | _ | _ |
| TULARE | 4,585 | 16 | 3,716 | 789 | 28 | 36 |
| TUOLUMNE | 515 | 0 | 426 | 70 | 10 | 9 |
| VENTURA | 8,071 | 56 | 6,938 | 930 | 97 | 50 |
| YOLO | 3,752 | 0 | 923 | 2,571 | 8 | 250 |
| YUBA | 854 | _ | 420 | 427 | 2 | 5 |

Sum of B through F.

Notes:

Incomplete data; reports were submitted for less than a full year. The court reported that no cases occurred in this category. (i)

0

| | | | Before Trial | After | After Trial | | |
|-----------------|--------|-------------|--------------|--------|-------------|----------|--|
| | | Bail | Guilty | | | | |
| COUNTY | Total | Forfeitures | Pleas | | By Jury | By Court | |
| | (A) | (B) | (C) | (D) | (E) | (F) | |
| STATEWIDE | 97,368 | 8,629 | 55,427 | 32,102 | 103 | 1,107 | |
| ALAMEDA | 3,503 | 435 | 1,689 | 1,333 | 1 | 45 | |
| ALPINE | 56 | 32 | 11 | 11 | 0 | 2 | |
| AMADOR | 96 | 8 | 67 | 21 | 0 | 0 | |
| BUTTE | 702 | 20 | 524 | 129 | 0 | 29 | |
| CALAVERAS | 178 | 0 | 90 | 27 | 1 | 60 | |
| COLUSA | 158 | 22 | 93 | 41 | _ | 2 | |
| CONTRA COSTA | 939 | 215 | 342 | 311 | 1 | 70 | |
| DEL NORTE | 101 | 24 | 62 | 15 | _ | _ | |
| EL DORADO | 505 | _ | 399 | 99 | 7 | _ | |
| FRESNO | 1,771 | 42 | 975 | 731 | 1 | 22 | |
| GLENN | _ | _ | | | _ | _ | |
| HUMBOLDT | 744 | 28 | 432 | 283 | 1 | 0 | |
| IMPERIAL | 694 | 173 | 410 | 107 | | 4 | |
| INYO | 379 | 10 | 85 | 283 | • | 1 | |
| KERN | 2,437 | 15 | 2,018 | 379 | 2 | 23 | |
| KINGS | 90 | 0 | 72 | 14 | . 0 | | |
| LAKE | 174 | 8 | 99 | 61 | 1 | 5 | |
| LASSEN | 124 | 5 | 93 | 20 | 1 | 5 | |
| LOS ANGELES | 33,252 | 4,032 | 17,647 | 11,298 | 13 | 262 | |
| MADERA | 846 | 116 | 482 | 246 | 0 | 2 | |
| MARIN | 407 | 30 | 177 | 199 | 0 | 1 | |
| MARIPOSA | 51 | 1 | 31 | 19 | _ | _ | |
| MENDOCINO | 1,417 | 179 | 841 | 384 | | 12 | |
| MERCED | 1,547 | 18 | 1,281 | 229 | 13 | 6 | |
| MODOC | (i) 17 | (i) 1 | (i) 14 | (i) 2 | _ | _ | |
| MONO | 97 | 54 | 19 | 23 | _ | 1 | |
| MONTEREY | 1,778 | 3 | 1,584 | 186 | | | |
| NAPA | 36 | 0 | 0 | | | | |
| NEVADA | 484 | 68 | 208 | 144 | 4 | 64 | |
| ORANGE | 8,507 | 1,096 | 4,354 | 2,954 | 9 | 94 | |
| PLACER | 523 | 1 | 344 | 177 | _ | 1 | |
| PLUMAS | 79 | 5 | 68 | 6 | | _ | |
| RIVERSIDE | 2,639 | 14 | 1,209 | 1,401 | 1 | 14 | |
| SACRAMENTO | (i) 13 | _ | 210 | | 13 | _ | |
| SAN BENITO | 263 | | 218 | | | 1 | |
| SAN BERNARDINO | 5,001 | 110 | 3,783 | 1,024 | 1 | 83 | |
| SAN DIEGO | 3,772 | 297 | 1,962 | 1,461 | 8 | 44 | |
| SAN FRANCISCO | 235 | | 14 | | | _ | |
| SAN JOAQUIN | 1,952 | | 700 | | | 37 | |
| SAN LUIS OBISPO | 2,331 | 808 | 1,125 | | | 3 | |
| SAN MATEO | 414 | | 334 | | | | |
| SANTA BARBARA | 2,279 | | 1,745 | | | | |
| SANTA CLARA | 4,932 | 69 | 3,677 | | | | |
| SANTA CRUZ | 271 | 0 | 220 | | | | |
| SHASTA | 896 | | 646 | | | 8 | |
| SIERRA | 32 | 3 | 28 | | ļ | | |
| SISKIYOU | 294 | | 192 | | | 2 | |
| SOLANO | 672 | 102 | 351 | 215 | 1 | 3 | |

| | | | Before Trial | After Trial | | |
|------------|--------|-------------|--------------|-------------|---------|----------|
| | | Bail | Guilty | | | |
| COUNTY | Total | Forfeitures | Pleas | Other | By Jury | By Court |
| | (A) | (B) | (C) | (D) | (E) | (F) |
| STATEWIDE | 97,368 | 8,629 | 55,427 | 32,102 | 103 | 1,107 |
| SONOMA | 1,891 | 44 | 987 | 859 | _ | 1 |
| STANISLAUS | 448 | 2 | 347 | 92 | 0 | 7 |
| SUTTER | 447 | 100 | 200 | 132 | 2 | 13 |
| TEHAMA | 369 | 5 | 283 | 71 | _ | 10 |
| TRINITY | _ | | | _ | _ | _ |
| TULARE | 1,150 | 32 | 777 | 317 | 1 | 23 |
| TUOLUMNE | 228 | 35 | 146 | 39 | 0 | 8 |
| VENTURA | 1,501 | 21 | 1,398 | 72 | 2 | 8 |
| YOLO | 3,401 | 19 | 423 | 2,887 | 2 | 70 |
| YUBA | 245 | 3 | 151 | 89 | _ | 2 |

(A)Sum of B through F.

Notes:

Incomplete data; reports were submitted for less than a full year. The court reported that no cases occurred in this category. (i) o´

| | | | Before Trial | | After Trial |
|------------------------------|---------|-------------|--------------|--------|-------------|
| | | Bail | Guilty | | |
| COUNTY | Total | Forfeitures | Pleas | Other | By Court |
| | (A) | (B) | (C) | (D) | (E) |
| STATEWIDE | 230,827 | 66,763 | 92,317 | 52,519 | 19,228 |
| ALAMEDA | 13,245 | 4,077 | 6,025 | 2,753 | 390 |
| ALPINE | 5 | 0 | 1 | 4 | 0 |
| AMADOR | 115 | 60 | 35 | 13 | 7 |
| BUTTE | 2,603 | 580 | 924 | 494 | 605 |
| CALAVERAS | 393 | 145 | 89 | 125 | 34 |
| COLUSA | 62 | 11 | 33 | 17 | 1 |
| CONTRA COSTA | 5,513 | 2,975 | 1,222 | 850 | 466 |
| DEL NORTE | 39 | 22 | 17 | _ | |
| EL DORADO | 225 | 58 | 146 | 5 | 16 |
| FRESNO | 1,277 | 157 | 695 | 396 | 29 |
| GLENN | | | _ | _ | _ |
| HUMBOLDT | 401 | 9 | 193 | 196 | 3 |
| IMPERIAL | 8 | 4 | 3 | 1 | |
| INYO | 62 | 19 | 13 | 28 | 2 |
| KERN | 3,908 | 858 | 937 | 2,005 | 108 |
| KINGS | 426 | 0 | 326 | 43 | 57 |
| LAKE | 253 | 11 | 133 | 101 | 8 |
| LASSEN | 86 | 52 | 28 | 5 | 1 |
| LOS ANGELES | 35,565 | 10,267 | 17,398 | 7,417 | 483 |
| MADERA | 335 | 30 | 134 | 167 | 403 |
| MARIN | 1,093 | 493 | 475 | 47 | 78 |
| MARIPOSA | 1,073 | 7/3 | 7/3 | 77 | 70 |
| MENDOCINO | 215 | 121 | 52 | 37 | |
| MERCED | 36 | 0 | 32 | 37 | 1 |
| MODOC | 30 | U U | | 3 | 1 |
| MONO | 237 | 152 | 55 | 18 | 12 |
| MONTEREY | 1,427 | 705 | 608 | 71 | 43 |
| NAPA | 344 | 86 | 22 | 93 | 143 |
| NEVADA | 353 | 165 | 30 | 1 | 157 |
| ORANGE | 15,335 | 5,301 | 6,114 | 2,330 | 1,590 |
| PLACER | 334 | 3,301 | 122 | 185 | 1,390 |
| PLUMAS | 532 | 149 | 298 | 69 | 16 |
| RIVERSIDE | 10,494 | 3,893 | 3,816 | 2,123 | 662 |
| SACRAMENTO | 10,494 | 3,093 | 5,610 | 2,123 | 002 |
| SAN BENITO | 33 | | 22 | | 1 |
| SAN BERNARDINO | 30,351 | 8,119 | 10,222 | 10,621 | 1,389 |
| SAN DIEGO | 30,292 | 9,179 | 12,798 | 7,179 | 1,136 |
| SAN FRANCISCO | 34,702 | 9,032 | 9,423 | 5,612 | 10,635 |
| SAN JOAQUIN | 4,454 | 589 | 1,117 | 2,643 | 10,033 |
| SAN LUIS OBISPO | 2,609 | 1,274 | 1,018 | 252 | 65 |
| SAN MATEO | 1,605 | 625 | 702 | 254 | 24 |
| SANTA BARBARA | 10,339 | 2,602 | 5,733 | 1,698 | 306 |
| SANTA BARBARA SANTA CLARA | 9,109 | 2,304 | 5,311 | 1,299 | 195 |
| SANTA CLARA SANTA CRUZ | 3,300 | 568 | 1,758 | 851 | 193 |
| SHASTA | 1,627 | 508 | 1,738 | 667 | 37 |
| | 42 | | | 20 | 37 |
| SIERRA | | 17 | 5 | | |
| SISKIYOU | 51 | 9 | 35 | 4 | 3 |
| SOLANO | 548 | 17 | 398 | 89 | 44 |

| | | | Before Trial | | | | |
|------------|---------|-------------|--------------|--------|----------|--|--|
| | | Bail | Guilty | | | | |
| COUNTY | Total | Forfeitures | Pleas | Other | By Court | | |
| | (A) | (B) | (C) | (D) | (E) | | |
| STATEWIDE | 230,827 | 66,763 | 92,317 | 52,519 | 19,228 | | |
| SONOMA | 1,148 | 159 | 389 | 593 | 7 | | |
| STANISLAUS | 1,188 | 71 | 884 | 233 | 0 | | |
| SUTTER | 475 | 112 | 180 | 133 | 50 | | |
| TEHAMA | 350 | 55 | 136 | 122 | 37 | | |
| TRINITY | _ | | | | | | |
| TULARE | 391 | 4 | 242 | 112 | 33 | | |
| TUOLUMNE | 225 | 78 | 101 | 42 | 4 | | |
| VENTURA | 2,275 | 792 | 1,226 | 179 | 78 | | |
| YOLO | 494 | 200 | 106 | 172 | 16 | | |
| YUBA | 298 | 31 | 121 | 137 | 9 | | |

Sum of B through E. (A)

Notes:

(i) 0 Incomplete data; reports were submitted for less than a full year. The court reported that no cases occurred in this category.

| | | | Before Trial | | After | After Trial | | |
|-----------------|---------|-------------|--------------|--------|---------|-------------|--|--|
| | | Bail | Guilty | | | | | |
| COUNTY | Total | Forfeitures | Pleas | Other | By Jury | By Court | | |
| | (A) | (B) | (C) | (D) | (E) | (F) | | |
| STATEWIDE | 167,083 | 177 | 148,786 | 16,139 | 1,350 | 631 | | |
| ALAMEDA | 5,633 | 1 | 4,774 | 830 | 26 | 2 | | |
| ALPINE | 35 | 12 | 20 | 3 | 0 | 0 | | |
| AMADOR | 187 | 0 | 180 | 4 | 3 | 0 | | |
| BUTTE | 1,355 | 0 | 1,252 | 88 | 6 | 9 | | |
| CALAVERAS | 152 | 0 | 138 | 12 | 0 | 2 | | |
| COLUSA | 202 | _ | 194 | 6 | 2 | _ | | |
| CONTRA COSTA | 4,165 | 0 | 3,313 | 760 | 77 | 15 | | |
| DEL NORTE | 282 | 1 | 269 | 10 | 1 | 1 | | |
| EL DORADO | 926 | 3 | 773 | 145 | 3 | 2 | | |
| FRESNO | 3,845 | 1 | 3,332 | 495 | 11 | 6 | | |
| GLENN | _ | _ | _ | _ | _ | _ | | |
| HUMBOLDT | 1,002 | 0 | 904 | 83 | 4 | 11 | | |
| IMPERIAL | 1,111 | 2 | 1,036 | 66 | 6 | 1 | | |
| INYO | 261 | _ | 139 | 121 | 1 | _ | | |
| KERN | 3,889 | 1 | 3,679 | 187 | 20 | 2 | | |
| KINGS | 759 | 0 | 710 | 32 | 3 | 14 | | |
| LAKE | 668 | 0 | 614 | 36 | 9 | 9 | | |
| LASSEN | 225 | _ | 210 | 9 | 2 | 4 | | |
| LOS ANGELES | 44,201 | 8 | 39,185 | 4,593 | 369 | 46 | | |
| MADERA | 742 | 0 | 718 | 21 | 3 | 0 | | |
| MARIN | 1,104 | 1 | 1,012 | 35 | 28 | 28 | | |
| MARIPOSA | 50 | _ | 41 | 9 | _ | | | |
| MENDOCINO | 874 | _ | 814 | 45 | 11 | 4 | | |
| MERCED | 1,256 | 0 | 1,129 | 122 | 2 | 3 | | |
| MODOC | (i) 59 | _ | (i) 57 | (i) 1 | (i) 1 | _ | | |
| MONO | 157 | _ | 151 | 6 | _ | _ | | |
| MONTEREY | 2,694 | 15 | 2,534 | 121 | 16 | 8 | | |
| NAPA | 889 | 0 | 850 | 23 | 10 | 6 | | |
| NEVADA | 602 | 0 | 552 | 39 | 5 | 6 | | |
| ORANGE | 14,566 | 0 | 13,769 | 680 | 111 | 6 | | |
| PLACER | 1,382 | 1 | 1,272 | 101 | 8 | _ | | |
| PLUMAS | 292 | 4 | 276 | 12 | | _ | | |
| RIVERSIDE | 8,572 | 43 | 6,668 | 1,800 | 54 | 7 | | |
| SACRAMENTO | (i) 182 | _ | _ | _ | 182 | _ | | |
| SAN BENITO | 306 | _ | 295 | 10 | 1 | _ | | |
| SAN BERNARDINO | 10,082 | 1 | 9,042 | 972 | 26 | 41 | | |
| SAN DIEGO | 12,964 | 0 | 11,713 | 1,101 | 136 | 14 | | |
| SAN FRANCISCO | 1,513 | _ | 897 | 592 | 23 | | | |
| SAN JOAQUIN | 3,004 | 4 | 2,876 | 119 | 4 | 1 | | |
| SAN LUIS OBISPO | 1,704 | 1 | 1,597 | 92 | 5 | 9 | | |
| SAN MATEO | 3,066 | 0 | 2,878 | 161 | 23 | 4 | | |
| SANTA BARBARA | 2,523 | 0 | 2,400 | 113 | 8 | 2 | | |
| SANTA CLARA | 11,472 | 1 | 10,487 | 962 | 20 | 2 | | |
| SANTA CRUZ | 1,766 | 0 | 1,659 | 95 | 8 | 4 | | |
| SHASTA | 998 | 41 | 905 | 42 | 9 | 1 | | |
| SIERRA | 52 | | 37 | 14 | 1 | _ | | |
| SISKIYOU | 158 | 2 | 139 | 16 | | 1 | | |
| SOLANO | 2,121 | 3 | 2,018 | 70 | 13 | 17 | | |

| | | | Before Trial | | After | Trial |
|------------|---------|-------------|--------------|--------|---------|----------|
| | | Bail | Guilty | | | |
| COUNTY | Total | Forfeitures | Pleas | Other | By Jury | By Court |
| | (A) | (B) | (C) | (D) | (E) | (F) |
| STATEWIDE | 167,083 | 177 | 148,786 | 16,139 | 1,350 | 631 |
| SONOMA | 2,746 | _ | 2,250 | 485 | 5 | 6 |
| STANISLAUS | 2,118 | 0 | 1,968 | 120 | 30 | 0 |
| SUTTER | 356 | 0 | 301 | 55 | 0 | 0 |
| TEHAMA | 460 | 2 | 433 | 20 | 2 | 3 |
| TRINITY | _ | _ | | | | _ |
| TULARE | 2,218 | 28 | 1,997 | 170 | 15 | 8 |
| TUOLUMNE | 353 | 0 | 342 | 5 | 4 | 2 |
| VENTURA | 3,201 | 1 | 3,036 | 110 | 37 | 17 |
| YOLO | 1,285 | 0 | 680 | 298 | 3 | 304 |
| YUBA | 298 | _ | 271 | 22 | 3 | 2 |

Sum of B through F.

Notes:

Incomplete data; reports were submitted for less than a full year. The court reported that no cases occurred in this category. (i)

0

| | | | Before Trial | | After | Trial |
|------------------------|---------|-------------|--------------|---------|---------|----------|
| | | Bail | Guilty | | 1 1101 | ** |
| COUNTY | Total | Forfeitures | Pleas | Other | By Jury | By Court |
| COCIVII | (A) | (B) | (C) | (D) | (E) | (F) |
| STATEWIDE | 457,843 | 47,993 | 285,924 | 117,287 | 180 | 6,459 |
| ALAMEDA | 15,422 | 1,885 | 6,679 | 6,671 | 1 | 186 |
| ALPINE | 16 | 3 | 6 | 5 | 0 | 2 |
| AMADOR | 648 | 15 | 532 | 96 | 0 | 5 |
| BUTTE | 909 | 3 | 620 | 258 | 0 | 28 |
| CALAVERAS | 361 | 1 | 235 | 123 | 0 | 2 |
| COLUSA | 1,233 | 692 | 300 | 240 | _ | 1 |
| CONTRA COSTA | 8,765 | 660 | 5,137 | 2,590 | 4 | 374 |
| DEL NORTE | 532 | 1 | 515 | 14 | _ | 2 |
| EL DORADO | 561 | 5 | 414 | 139 | _ | 3 |
| FRESNO | 26,079 | 4,477 | 14,249 | 7,142 | 2 | 209 |
| GLENN | | | | | _ | |
| HUMBOLDT | 1,307 | 4 | 892 | 392 | 3 | 16 |
| IMPERIAL | 2,129 | 25 | 1,839 | 249 | 1 | 15 |
| INYO | 490 | 97 | 94 | 298 | _ | 1 |
| KERN | 24,759 | 3,502 | 13,318 | 7,608 | 2 | 329 |
| KINGS | 1,282 | 66 | 1,041 | 154 | 2 | 19 |
| LAKE | 787 | 27 | 469 | 243 | 0 | 48 |
| LASSEN | 175 | 1 | 146 | 22 | 1 | 5 |
| LOS ANGELES | 151,364 | 7,691 | 111,939 | 30,313 | 40 | 1,381 |
| MADERA | 3,239 | 314 | 2,524 | 400 | 1 | 0 |
| MARIN | 3,227 | 182 | 2,376 | 611 | 8 | 50 |
| MARIPOSA | 52 | | 28 | 24 | _ | |
| MENDOCINO | 3,161 | 796 | 1,572 | 778 | 1 | 14 |
| MERCED | 4,410 | 299 | 2,808 | 1,264 | 0 | 39 |
| MODOC | (i) 220 | (i) 130 | (i) 43 | (i) 40 | (i) 2 | (i) 5 |
| MONO | 197 | 17 | 128 | 51 | (1) 2 | 1 |
| MONTEREY | 4,217 | 562 | 3,361 | 286 | 1 | 7 |
| NAPA | 1,741 | 404 | 701 | 256 | 3 | 377 |
| NEVADA | 2,242 | 955 | 660 | 513 | 2 | 112 |
| ORANGE | 16,970 | 536 | 10,461 | 5,777 | 23 | 173 |
| PLACER | 2,030 | 84 | 693 | 1,219 | | 34 |
| PLUMAS | 100 | 4 | 88 | 6 | | 2 |
| RIVERSIDE | 40,989 | 11,686 | 20,606 | 8,292 | 6 | 399 |
| SACRAMENTO | (i) 9 | | 20,000 | 0,272 | 9 | 3// |
| SAN BENITO | 353 | | 314 | 21 | | 18 |
| SAN BERNARDINO | 23,566 | 373 | 17,075 | 6,004 | 1 | 113 |
| SAN DIEGO | 24,497 | 2,456 | 13,831 | 7,748 | 18 | 444 |
| SAN FRANCISCO | 2,480 | 2,430 | 702 | 1,776 | 2 | |
| SAN JOAQUIN | 16,970 | 2,516 | 7,108 | 7,190 | | 156 |
| SAN LUIS OBISPO | 3,032 | 424 | 1,940 | 638 | | 30 |
| SAN MATEO | 2,574 | 95 | 1,992 | 467 | 10 | 10 |
| SANTA BARBARA | 4,231 | 90 | 3,333 | 795 | 1 | 12 |
| SANTA CLARA | 25,890 | 4,114 | 13,390 | 8,181 | 8 | 197 |
| SANTA CLARA SANTA CRUZ | 1,416 | 151 | 996 | 202 | 3 | 64 |
| SHASTA | 2,578 | 90 | 1,838 | 642 | 3 | 8 |
| SIERRA | 52 | 1 | 48 | 3 | _ | C |
| SISKIYOU | 175 | 4 | 130 | 34 | _ | 7 |
| SOLANO | 2,307 | 68 | 1,260 | 623 | | 354 |

| | | | Before Trial | | After | Trial |
|------------|---------|-------------|--------------|---------|---------|----------|
| | | Bail | Guilty | | | |
| COUNTY | Total | Forfeitures | Pleas | Other | By Jury | By Court |
| | (A) | (B) | (C) | (D) | (E) | (F) |
| STATEWIDE | 457,843 | 47,993 | 285,924 | 117,287 | 180 | 6,459 |
| SONOMA | 5,608 | 555 | 2,357 | 2,183 | 2 | 511 |
| STANISLAUS | 2,230 | 63 | 1,633 | 387 | 0 | 147 |
| SUTTER | 1,286 | 118 | 901 | 255 | 0 | 12 |
| TEHAMA | 1,142 | 63 | 851 | 146 | 1 | 81 |
| TRINITY | _ | _ | | | _ | _ |
| TULARE | 5,697 | 765 | 4,116 | 734 | 8 | 74 |
| TUOLUMNE | 380 | 0 | 322 | 50 | 1 | 7 |
| VENTURA | 6,973 | 894 | 5,504 | 507 | 8 | 60 |
| YOLO | 3,891 | 24 | 1,253 | 2,298 | 2 | 314 |
| YUBA | 892 | 5 | 556 | 329 | 1 | 1 |

Sum of B through F.

Notes:

Incomplete data; reports were submitted for less than a full year. The court reported that no cases occurred in this category. (i)

0

| | | | Before Trial | | After Trial |
|---------------------------|-----------|-------------|--------------|-----------|-------------|
| | | Bail | Guilty | | |
| COUNTY | Total | Forfeitures | Pleas | Other | By Court |
| | (A) | (B) | (C) | (D) | (E) |
| STATEWIDE | 4,712,140 | 1,889,054 | 722,794 | 1,851,176 | 249,116 |
| ALAMEDA | 216,291 | 80,268 | 39,737 | 88,416 | 7,870 |
| ALPINE | 1,260 | 817 | 59 | 355 | 29 |
| AMADOR | 2,788 | 1,704 | 235 | 774 | 75 |
| BUTTE | 21,980 | 8,309 | 3,671 | 8,531 | 1,469 |
| CALAVERAS | 3,704 | 1,669 | 308 | 1,584 | 143 |
| COLUSA | 8,873 | 4,452 | 761 | 3,475 | 185 |
| CONTRA COSTA | 126,681 | 35,347 | 31,888 | 43,867 | 15,579 |
| DEL NORTE | 6,957 | 3,909 | 943 | 1,589 | 516 |
| EL DORADO | 12,798 | 8,370 | 2,278 | 1,714 | 436 |
| FRESNO | 76,851 | 29,742 | 11,453 | 32,437 | 3,219 |
| GLENN | _ | | _ | _ | |
| HUMBOLDT | 14,045 | 7,349 | 1,970 | 4,030 | 696 |
| IMPERIAL | 33,044 | 18,999 | 3,464 | 9,549 | 1,032 |
| INYO | 13,858 | 12,569 | 314 | 752 | 223 |
| KERN | 81,324 | 37,677 | 11,316 | 29,253 | 3,078 |
| KINGS | 21,738 | 17,575 | 1,440 | 1,556 | 1,167 |
| LAKE | 7,946 | 1,929 | 595 | 3,327 | 2,095 |
| LASSEN | 7,343 | 4.996 | 401 | 1,666 | 280 |
| LOS ANGELES | 1,591,995 | 644,771 | 251,820 | 633,603 | 61,801 |
| MADERA | 10,650 | 5,478 | 1,411 | 3,340 | 421 |
| MARIN | 35,104 | 16,478 | 3,869 | 12,056 | 2,701 |
| MARIPOSA | 244 | 95 | 103 | 12,030 | 40 |
| MENDOCINO | 16,774 | 10,694 | 1,150 | 4,423 | 507 |
| MERCED | 29,234 | 12,828 | 5,775 | 9,946 | 685 |
| MODOC | (i) 804 | (i) 698 | (i) 5 | (i) 93 | (i) 8 |
| MONO | 4,314 | 2,477 | 259 | 1,520 | 58 |
| MONTEREY | 60,378 | 30,148 | 9,114 | 19,134 | 1,982 |
| NAPA | 14,587 | 5,672 | 1,025 | 4,934 | 2,956 |
| NEVADA | 10,024 | 5,559 | 608 | 3,068 | 789 |
| ORANGE | 445,040 | 171,401 | 61,786 | 200,039 | 11,814 |
| PLACER | 43,801 | 16,961 | 8,362 | 16,665 | 1,813 |
| PLUMAS | 3,928 | 2,500 | 1,082 | 287 | 1,813 |
| RIVERSIDE | 171,144 | 83,539 | 17,143 | 64,275 | 6,187 |
| SACRAMENTO | 1/1,144 | 65,559 | 17,143 | 04,273 | 0,167 |
| SAN BENITO | 9,477 | 3,252 | 1,371 | 4,532 | 322 |
| SAN BERNARDINO | 185,316 | 78,289 | 22,959 | 73,706 | 10,362 |
| SAN DIEGO | 379,554 | 125,123 | 49,018 | 174,024 | 31,389 |
| SAN FRANCISCO | 116,413 | 34,106 | | | |
| SAN JOAQUIN | 61,112 | 32,182 | 14,368 | , | 2,240 |
| SAN LUIS OBISPO | 49,210 | 19,294 | 3,352 | 25,604 | 960 |
| SAN MATEO | 110.295 | 35,165 | 31,610 | | 3,637 |
| SANTA BARBARA | 64,555 | 24,447 | 7,187 | 39,883 | 1,987 |
| SANTA CLARA | 218,031 | 72,497 | 33,223 | 104,930 | |
| SANTA CLARA SANTA CRUZ | 33,098 | 14,406 | 5,491 | 11,441 | · |
| | | 11,775 | | | 1,760 |
| SHASTA | 24,534 | , | 5,036 | | 728 |
| SIERRA | 703 | 498 | 12 | 155 | |
| SISKIYOU | 7,026 | 6,107 | 337 | 297 | 285 |
| SOLANO | 53,900 | 22,122 | 25,090 | 5,050 | 1,638 |

| | | | Before Trial | | After Trial |
|------------|-----------|-------------|--------------|-----------|-------------|
| | | Bail | Guilty | | |
| COUNTY | Total | Forfeitures | Pleas | Other | By Court |
| | (A) | (B) | (C) | (D) | (E) |
| STATEWIDE | 4,712,140 | 1,889,054 | 722,794 | 1,851,176 | 249,116 |
| SONOMA | 56,881 | 20,508 | 7,118 | 24,111 | 5,144 |
| STANISLAUS | 42,698 | 11,061 | 13,203 | 15,753 | 2,681 |
| SUTTER | 8,384 | 3,725 | 1,191 | 2,771 | 697 |
| TEHAMA | 15,018 | 9,196 | 944 | 4,506 | 372 |
| TRINITY | _ | | | | _ |
| TULARE | 46,316 | 18,047 | 6,197 | 21,114 | 958 |
| TUOLUMNE | 5,377 | 2,161 | 894 | 1,993 | 329 |
| VENTURA | 102,194 | 50,045 | 9,918 | 37,874 | 4,357 |
| YOLO | 22,032 | 7,932 | 2,653 | 10,415 | 1,032 |
| YUBA | 4,514 | 2,136 | 493 | 1,788 | 97 |

Sum of B through E.

Notes:

Incomplete data; reports were submitted for less than a full year. The court reported that no cases occurred in this category. The court did not submit a report in this category. (i)

0

Table 11

Fiscal Years 1996-97 Through 2000-01

| | Felonies | Felo | onies resultin | g in | | | |
|-------------|----------------|--------|-----------------|---------|---------------------|--------------|---------|
| | disposed of in | bindov | ers or certifie | d pleas | Misder | neanors disp | osed of |
| | less than | in 1 | ess than _ da | ays | in less than _ days | | |
| Fiscal year | 12 months | 30 | 45 | 90 | 30 | 90 | 120 |
| | (A) | (B) | (C) | (D) | (E) | (F) | (G) |
| 2000-01 | 92% | 55% | 66% | 81% | 70% | 87% | 91% |
| 1999–00 | 92% | 57% | 69% | 84% | 70% | 87% | 91% |
| 1998–99 | 93% | 59% | 70% | 85% | 72% | 88% | 92% |
| 1997–98 | 93% | 60% | 72% | 87% | 72% | 88% | 92% |
| 1996_97 | 94% | 62% | 73% | 87% | 74% | 89% | 92% |

Column Key:

- (A) Based on the time from first court appearance to final disposition. Includes only cases with a certified plea or where an information was filed.
- (B) Based on the time from filing of the initial complaint to certified plea, bindover, or dismissal at or before preliminary hearing.

| | Felonies Disposed Of in | Fe | lonies Disposed | Of | Misd | emeanors Dispos | sed Of |
|-----------------|----------------------------|-----|-----------------|-----|------|-----------------|--------|
| | Less Than | in | Less Than _ Da | ys | in | Less Than _ Da | ıys |
| COUNTY | 12 Months | 30 | 45 | 90 | 30 | 90 | 120 |
| | (A) | (B) | (C) | (D) | (E) | (F) | (G) |
| STATEWIDE | 92% | 55% | 66% | 81% | 70% | 87% | 91% |
| ALAMEDA | 86% | 60% | 68% | 83% | 65% | 81% | 85% |
| ALPINE | | 7% | 19% | 35% | 12% | 53% | 62% |
| AMADOR | 90% | 16% | 23% | 46% | 15% | 62% | 74% |
| BUTTE | 89% | 52% | 63% | 81% | 52% | 76% | 82% |
| CALAVERAS | 98% | 56% | 66% | 87% | 55% | 79% | 83% |
| COLUSA | 90% | 42% | 56% | 80% | 63% | 86% | 89% |
| CONTRA COSTA | 92% | 36% | 50% | 75% | 56% | 80% | 87% |
| DEL NORTE | _ | | | | _ | _ | |
| EL DORADO | 79% | 26% | 49% | 77% | 58% | 79% | 91% |
| FRESNO | _ | 55% | 69% | 86% | 77% | 91% | 94% |
| GLENN | _ | _ | | | | | _ |
| HUMBOLDT | _ | 34% | 52% | 78% | 46% | 78% | 87% |
| IMPERIAL | 92% | 11% | 19% | 62% | 9% | 48% | 69% |
| INYO | 67% | 58% | 75% | 93% | 72% | 92% | 99% |
| KERN | 99% | 82% | 88% | 94% | 81% | 91% | 93% |
| KINGS | 97% | 76% | 84% | 94% | 61% | 88% | 93% |
| LAKE | 85% | 33% | 45% | 70% | 49% | 72% | 78% |
| LASSEN | 96% | 35% | 48% | 78% | 56% | 85% | 90% |
| LOS ANGELES | _ | 62% | 72% | 85% | 80% | 93% | 95% |
| MADERA | _ | _ | | | _ | _ | |
| MARIN | 92% | 32% | 46% | 74% | 37% | 64% | 80% |
| MARIPOSA | 97% | 38% | 56% | 88% | 26% | 60% | 74% |
| MENDOCINO | | _ | | _ | _ | _ | _ |
| MERCED | 89% | 29% | 40% | 60% | 52% | 68% | 71% |
| MODOC | 90% | 49% | 64% | 84% | 72% | 89% | 93% |
| MONO | 95% | 33% | 47% | 78% | 64% | 87% | 93% |
| MONTEREY | 97% | 77% | 93% | 97% | 75% | 91% | 96% |
| NAPA | 82% | 23% | 38% | 63% | 27% | 69% | 79% |
| NEVADA | 85% | 40% | 55% | 80% | 63% | 71% | 84% |
| ORANGE | _ | 50% | 61% | 78% | 68% | 85% | 89% |
| PLACER | _ | 15% | 24% | 51% | 56% | 76% | 84% |
| PLUMAS | 86% | 49% | 58% | 73% | 61% | 85% | 88% |
| RIVERSIDE | 93% | 65% | 77% | 88% | 50% | 76% | 80% |
| SACRAMENTO | 87% | - | | | | | |
| SAN BENITO | 100% | 62% | 77% | 90% | 78% | 95% | 99% |
| SAN BERNARDINO | 89% | 66% | 84% | 94% | 67% | 84% | 88% |
| SAN DIEGO | 96% | 51% | 58% | 66% | 78% | 94% | 96% |
| SAN FRANCISCO | 89% | 29% | 43% | 67% | 41% | 75% | 83% |
| SAN JOAQUIN | 97% | 60% | 70% | 84% | 72% | 87% | 90% |
| SAN LUIS OBISPO | 99% | 42% | 69% | 91% | 74% | 93% | 96% |
| SAN MATEO | 96% | 61% | 72% | 86% | 53% | 83% | 89% |
| SANTA BARBARA | | 36% | 48% | 78% | 74% | 90% | 95% |
| SANTA CLARA | 92% | 32% | 45% | 69% | 79% | 90% | 93% |
| SANTA CRUZ | 93% | 63% | 73% | 85% | 69% | 88% | 92% |
| SHASTA | 64% | 59% | 75% | 91% | 72% | 90% | 94% |
| SIERRA | 73% | 35% | 53% | 71% | 67% | 88% | 94% |
| | | | | | | | |
| SISKIYOU | 81% | 47% | 64% | 88% | 60% | 85% | 90% |
| SOLANO | _ | 65% | 83% | 95% | 49% | 84% | 90% |

| | Felonies | | | | | | | |
|------------|----------------|-----|------------------|-----|--------------------------|----------------|-----|--|
| | Disposed Of in | Fe | elonies Disposed | Of | Misdemeanors Disposed Of | | | |
| | Less Than | in | Less Than _ Da | ys | in | Less Than _ Da | ys | |
| COUNTY | 12 Months | 30 | 45 | 90 | 30 | 90 | 120 | |
| | (A) | (B) | (C) | (D) | (E) | (F) | (G) | |
| STATEWIDE | 92% | 55% | 66% | 81% | 70% | 87% | 91% | |
| SONOMA | 88% | 39% | 50% | 76% | 51% | 77% | 85% | |
| STANISLAUS | 74% | 40% | 52% | 72% | 60% | 76% | 84% | |
| SUTTER | 99% | 61% | 73% | 87% | 66% | 87% | 90% | |
| TEHAMA | 97% | 46% | 65% | 87% | 58% | 86% | 90% | |
| TRINITY | _ | _ | _ | _ | _ | _ | _ | |
| TULARE | 93% | 53% | 75% | 89% | 68% | 86% | 92% | |
| TUOLUMNE | 100% | 63% | 77% | 91% | 74% | 92% | 97% | |
| VENTURA | 99% | 47% | 61% | 83% | 66% | 81% | 89% | |
| YOLO | 82% | 33% | 46% | 66% | 47% | 68% | 75% | |
| YUBA | _ | 29% | 51% | 71% | 31% | 63% | 73% | |

Note:

Superior Courts

FIGURE 13—Juvenile Delinquency Filings and Dispositions Fiscal Years 1991-92 Through 2000-01

120,000 100,000 80,000 60,000 40,000 20,000

FIGURE 14—Juvenile Dependency Filings and Dispositions Fiscal Years 1991-92 Through 2000-01

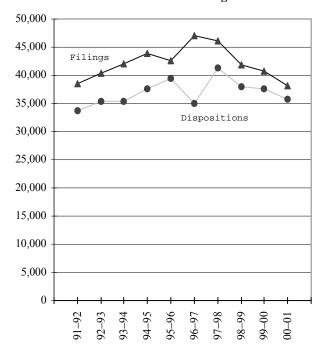


FIGURE 15—Mental Health Filings and Dispositions Fiscal Years 1991-92 Through 2000-01

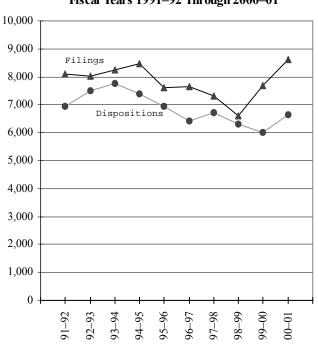
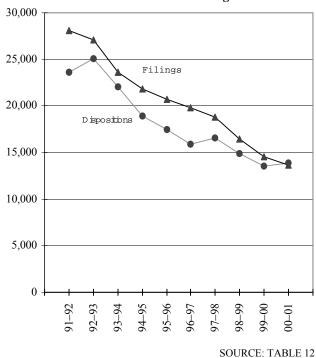


FIGURE 16—Appeal Filings and Dispositions Fiscal Years 1991-92 Through 2000-01



Fiscal Years 1991-92 Through 2000-01

| | Juven | ile delinqı | uency | Juven | ile depend | dency | | App | eals | |
|-------------|-----------|-------------|--------------|----------|------------|--------|--------|--------|----------|--------|
| | Reported | | Subse- | Reported | | Subse- | Mental | | | Habeas |
| Fiscal year | total | Original | quent | total | Original | quent | health | Civil | Criminal | corpus |
| | (A) | (B) | (<i>C</i>) | (D) | (E) | (F) | (G) | (H) | (I) | (J) |
| Filings | | | | | | | | | | |
| 2000-01 | 92,536 | 62,487 | 30,049 | 38,120 | 31,839 | 6,281 | 8,611 | 12,086 | 2,609 | 5,593 |
| 1999-00 | 93,649 | 61,011 | 32,638 | 40,672 | 32,596 | 8,076 | 7,671 | 11,472 | 3,090 | 5,509 |
| 1998–99 | 100,518 | 64,027 | 36,491 | 41,892 | 33,828 | 8,064 | 6,604 | 13,030 | 3,443 | 5,036 |
| 1997–98 | 106,807 | 68,762 | 38,045 | 46,178 | 38,215 | 7,963 | 7,304 | 15,113 | 3,668 | 5,419 |
| 1996–97 | 106,289 | 68,430 | 37,859 | 46,950 | 38,790 | 8,160 | 7,654 | 16,225 | 3,554 | 6,363 |
| 1995–96 | 105,702 | 65,174 | 40,528 | 42,601 | 34,767 | 7,834 | 7,616 | 17,102 | 3,556 | 4,396 |
| 1994–95 | 102,576 | 63,965 | 38,611 | 43,841 | 37,294 | 6,547 | 8,464 | 18,351 | 3,461 | 3,944 |
| 1993–94 | 100,486 | 63,902 | 36,584 | 42,043 | 36,657 | 5,386 | 8,254 | 19,640 | 3,956 | 4,086 |
| 1992–93 | 97,155 | 61,210 | 35,945 | 40,459 | 34,463 | 5,996 | 8,032 | 22,935 | 4,166 | 3,978 |
| 1991–92 | 101,759 | 62,995 | 38,764 | 38,449 | 32,072 | 6,377 | 8,100 | 23,635 | 4,438 | 3,951 |
| Disposition | ıs | | | | | | | | | |
| 2000-01 | 82,863 | 56,273 | 26,590 | 35,787 | 30,402 | 5,385 | 6,643 | 11,038 | 2,807 | 5,121 |
| 1999-00 | 84,987 | 57,084 | 27,903 | 37,648 | 30,665 | 6,983 | 6,008 | 10,385 | 3,136 | 4,999 |
| 1998–99 | 91,992 | 60,280 | 31,712 | 37,975 | 31,493 | 6,482 | 6,290 | 11,707 | 3,170 | 4,692 |
| 1997–98 | 90,871 | 59,453 | 31,418 | 41,377 | 34,549 | 6,828 | 6,708 | 13,064 | 3,557 | 4,823 |
| 1996–97 | 89,551 | 58,710 | 30,841 | 35,086 | 30,583 | 4,503 | 6,412 | 12,576 | 3,276 | 5,414 |
| 1995–96 | 89,617 | 57,613 | 32,004 | 39,409 | 33,253 | 6,156 | 6,958 | 14,134 | 3,344 | 3,972 |
| 1994–95 | 87,249 | 54,226 | 33,023 | 37,657 | 33,058 | 4,599 | 7,392 | 15,316 | 3,656 | 3,412 |
| 1993–94 | 82,744 | 52,836 | 29,908 | 35,368 | 31,011 | 4,357 | 7,774 | 18,082 | 3,957 | 3,661 |
| 1992–93 | 83,048 | 51,996 | 31,052 | 35,362 | 30,683 | 4,679 | 7,486 | 20,867 | 4,192 | 3,507 |
| 1991–92 | 85,951 | 53,986 | 31,965 | 33,724 | 29,113 | 4,611 | 6,938 | 19,445 | 4,155 | 3,297 |
| Disposition | s per 100 | filings | | | • | | | | | |
| 2000-01 | 90 | 90 | 88 | 94 | 95 | 86 | 77 | 91 | 108 | 92 |
| 1999-00 | 91 | 94 | 85 | 93 | 94 | 86 | 78 | 91 | 101 | 91 |
| 1998–99 | 92 | 94 | 87 | 91 | 93 | 80 | 95 | 90 | 92 | 93 |
| 1997–98 | 85 | 86 | 83 | 90 | 90 | 86 | 92 | 86 | 97 | 89 |
| 1996–97 | 84 | 86 | 81 | 75 | 79 | 55 | 84 | 78 | 92 | 85 |
| 1995–96 | 85 | 88 | 79 | 93 | 96 | 79 | 91 | 83 | 94 | 90 |
| 1994–95 | 85 | 85 | 86 | 86 | 89 | 70 | 87 | 83 | 106 | 87 |
| 1993–94 | 82 | 83 | 82 | 84 | 85 | 81 | 94 | 92 | 100 | 90 |
| 1992–93 | 85 | 85 | 86 | 87 | 89 | 78 | 93 | 91 | 101 | 88 |
| 1991–92 | 84 | 86 | 82 | 88 | 91 | 72 | 86 | 82 | 94 | 83 |

Column Key:

- (A) Sum of B and C.
- (D) Sum of E and F.
- (*J*) Habeas corpus petitions of criminal defendants seeking judicial release from alleged illegal restraints. Mental health habeas corpus filings for fiscal year 2000–01, totaling 5,062, are not included because new reporting requirements consider them postdisposition activity.

| | | Filings | | | Dispositions | | Stage of | f Case at Disp | osition |
|-----------------|--------|----------|------------|---------|--------------|------------|--------------|----------------|---------|
| | | | | | | | | Before | After |
| COUNTY | Total | Original | Subsequent | Total | Original | Subsequent | Total | Hearing | Hearing |
| | (A) | (B) | (C) | (D) | (E) | (F) | (<i>G</i>) | (H) | (I) |
| STATEWIDE | 92,536 | 62,487 | 30,049 | 82,863 | 56,273 | 26,590 | 82,863 | 12,600 | 70,263 |
| ALAMEDA | 2,975 | 2,180 | 795 | 3,222 | 1,985 | 1,237 | 3,222 | 70 | 3,152 |
| ALPINE | 1 | 1 | 0 | 0 | 0 | 0 | 0 | 0 | 0 |
| AMADOR | 108 | 59 | 49 | 98 | 51 | 47 | 98 | 9 | 89 |
| BUTTE | 1,364 | 646 | 718 | 1,214 | 587 | 627 | 1,214 | 1 | 1,213 |
| CALAVERAS | 99 | 80 | 19 | 125 | 86 | 39 | 125 | 3 | 122 |
| COLUSA | 106 | 51 | 55 | 86 | 48 | 38 | 86 | 2 | 84 |
| CONTRA COSTA | 1,961 | 1,434 | 527 | 0 | 0 | 0 | 0 | 0 | 0 |
| DEL NORTE | 195 | 87 | 108 | 228 | 89 | 139 | 228 | 63 | 165 |
| EL DORADO | 487 | 262 | 225 | 606 | 325 | 281 | 606 | 75 | 531 |
| FRESNO | 3,051 | 2,213 | 838 | 1,575 | 899 | 676 | 1,575 | 444 | 1,131 |
| GLENN | _ | _ | _ | | _ | _ | _ | _ | |
| HUMBOLDT | 298 | 236 | 62 | 290 | 228 | 62 | 290 | 73 | 217 |
| IMPERIAL | 364 | 297 | 67 | 297 | 273 | 24 | 297 | 230 | 67 |
| INYO | 161 | 117 | 44 | 134 | 81 | 53 | 134 | 56 | 78 |
| KERN | 2,641 | 1,570 | 1,071 | 5,810 | 3,123 | 2,687 | 5,810 | 3,719 | 2,091 |
| KINGS | 705 | 398 | 307 | 492 | 271 | 221 | 492 | 127 | 365 |
| LAKE | 344 | 165 | 179 | 293 | 158 | 135 | 293 | 45 | 248 |
| LASSEN | 160 | 156 | 4 | 212 | 154 | 58 | 212 | 1 | 211 |
| LOS ANGELES | 21,526 | 13,616 | 7,910 | 17,733 | 10,823 | 6,910 | 17,733 | 996 | 16,737 |
| MADERA | 711 | 306 | 405 | 673 | 295 | 378 | 673 | 32 | 641 |
| MARIN | 730 | 374 | 356 | 579 | 321 | 258 | 579 | 578 | 1 |
| MARIPOSA | 107 | 74 | 33 | 60 | 42 | 18 | 60 | 1 | 59 |
| MENDOCINO | 404 | 300 | 104 | 357 | 249 | 108 | 357 | 333 | 24 |
| MERCED | 766 | 570 | 196 | 804 | 400 | 404 | 804 | 37 | 767 |
| MODOC | (i) 24 | (i) 24 | (i) 0 | (i) 25 | (i) 23 | (i) 2 | (i) 25 | (i) 5 | (i) 20 |
| MONO | 35 | 32 | 3 | 3 | 3 | 0 | 3 | 2 | 1 |
| MONTEREY | 1,043 | 635 | 408 | 671 | 304 | 367 | 671 | 338 | 333 |
| NAPA | 410 | 265 | 145 | 335 | 200 | 135 | 335 | 25 | 310 |
| NEVADA | 201 | 131 | 70 | 203 | 139 | 64 | 203 | 46 | 157 |
| ORANGE | 6,497 | 4,565 | 1932 | 6,212 | 4,022 | 2,190 | 6,212 | 7 | 6,205 |
| PLACER | 996 | 472 | 524 | 713 | 320 | 393 | 713 | 56 | 657 |
| PLUMAS | 111 | 93 | 18 | 141 | 74 | 67 | 141 | 40 | 101 |
| RIVERSIDE | 4,305 | 2,926 | 1,379 | 3,730 | 2,816 | 914 | 3,730 | 442 | 3,288 |
| SACRAMENTO | 3,940 | 2,534 | 1,406 | 5,128 | 3,682 | 1,446 | 5,128 | 236 | 4,892 |
| SAN BENITO | 88 | 49 | 39 | 341 | 191 | 150 | 341 | 11 | 330 |
| SAN BERNARDINO | 5,589 | 4,813 | 776 | 7,249 | 6,683 | 566 | 7,249 | 0 | 7,249 |
| SAN DIEGO | 5,310 | 5,310 | 0 | 4,140 | 4,140 | 0 | 4,140 | 367 | 3,773 |
| SAN FRANCISCO | 1,214 | 792 | 422 | 1,071 | 796 | 275 | 1,071 | 222 | 849 |
| SAN JOAQUIN | 1,844 | 996 | 848 | 1,791 | 961 | 830 | 1,791 | 243 | 1,548 |
| SAN LUIS OBISPO | 630 | 432 | 198 | 724 | 356 | 368 | 724 | 130 | 594 |
| SAN MATEO | 4,414 | 1,562 | 2,852 | 1,973 | 1,539 | 434 | 1,973 | 0 | 1,973 |
| SANTA BARBARA | 1,531 | 1,109 | 422 | (i) 237 | (i) 182 | (i) 55 | (i) 237 | (i) 3 | (i) 234 |
| SANTA CLARA | 2,568 | 2,083 | 485 | 3,237 | 2,507 | 730 | 3,237 | 2,032 | 1,205 |
| SANTA CRUZ | 824 | 464 | 360 | 586 | 337 | 249 | 586 | 45 | 541 |
| SHASTA | 1,217 | 609 | 608 | 746 | 358 | 388 | 746 | 295 | 451 |
| SIERRA | 18 | 16 | 2 | 7 | 3 | 4 | 7 | 2 | 5 |
| SISKIYOU | 206 | 197 | 9 | 204 | 194 | 10 | 204 | 186 | 18 |
| SOLANO | 1,221 | 871 | 350 | 1,388 | 706 | 682 | 1,388 | 198 | 1,190 |

| | | Filings | | | Dispositions | | Stage o | Stage of Case at Disposition | | |
|------------|--------|----------|------------|--------|--------------|------------|---------|------------------------------|---------|--|
| | | | | | | | | Before | After | |
| COUNTY | Total | Original | Subsequent | Total | Original | Subsequent | Total | Hearing | Hearing | |
| | (A) | (B) | (C) | (D) | (E) | (F) | (G) | (H) | (I) | |
| STATEWIDE | 92,536 | 62,487 | 30,049 | 82,863 | 56,273 | 26,590 | 82,863 | 12,600 | 70,263 | |
| SONOMA | 2,018 | 1,408 | 610 | 1,568 | 1,137 | 431 | 1,568 | 254 | 1,314 | |
| STANISLAUS | 1,472 | 1,167 | 305 | 1,417 | 1,027 | 390 | 1,417 | 103 | 1,314 | |
| SUTTER | 227 | 170 | 57 | 199 | 131 | 68 | 199 | 20 | 179 | |
| TEHAMA | 290 | 115 | 175 | 281 | 127 | 154 | 281 | 11 | 270 | |
| TRINITY | _ | | | | _ | _ | _ | _ | _ | |
| TULARE | 2,085 | 1,280 | 805 | 902 | 754 | 148 | 902 | 178 | 724 | |
| TUOLUMNE | 152 | 101 | 51 | 147 | 95 | 52 | 147 | 0 | 147 | |
| VENTURA | 2,095 | 1,450 | 645 | 1,779 | 1,203 | 576 | 1,779 | 182 | 1,597 | |
| YOLO | 469 | 469 | 0 | 641 | 640 | 1 | 641 | 0 | 641 | |
| YUBA | 228 | 155 | 73 | 186 | 135 | 51 | 186 | 26 | 160 | |

 $\begin{array}{ccc} (A) & & \text{Sum of } B \text{ and } C. \\ (D) & & \text{Sum of } E \text{ and } F. \\ (G) & & \text{Sum of } H \text{ and } I. \\ \end{array}$

Notes:

(i) Incomplete data; reports were submitted for less than a full year.

The court reported that no cases occurred in this category.

The court did not submit a report in this category.

| | | Filings | | | Dispositions | | Stage o | of Case at Dis | position |
|-----------------|--------|----------|------------|--------|--------------|------------|---------|----------------|----------|
| | | | | | | | | Before | After |
| COUNTY | Total | Original | Subsequent | Total | Original | Subsequent | Total | Hearing | Hearing |
| | (A) | (B) | (C) | (D) | (E) | (F) | (G) | (H) | (I) |
| STATEWIDE | 38,120 | 31,839 | 6,281 | 35,787 | 30,402 | 5,385 | 35,787 | 9,947 | 25,840 |
| ALAMEDA | 1,142 | 1,136 | 6 | 1,673 | 1,484 | 189 | 1,673 | 14 | 1,659 |
| ALPINE | 2 | 2 | 0 | 0 | 0 | 0 | 0 | 0 | 0 |
| AMADOR | 23 | 23 | 0 | 7 | 7 | 0 | 7 | 0 | 7 |
| BUTTE | 479 | 369 | 110 | 381 | 293 | 88 | 381 | 0 | 381 |
| CALAVERAS | 105 | 81 | 24 | 145 | 124 | 21 | 145 | 0 | 145 |
| COLUSA | 29 | 27 | 2 | 21 | 18 | 3 | 21 | 0 | 21 |
| CONTRA COSTA | 1,398 | 1,147 | 251 | 0 | 0 | 0 | 0 | 0 | 0 |
| DEL NORTE | 75 | 72 | 3 | 53 | 51 | 2 | 53 | 24 | 29 |
| EL DORADO | 26 | 24 | 2 | 80 | 69 | 11 | 80 | 4 | 76 |
| FRESNO | 1,082 | 800 | 282 | 656 | 234 | 422 | 656 | 214 | 442 |
| GLENN | _ | _ | _ | | | _ | _ | _ | _ |
| HUMBOLDT | 81 | 72 | 9 | 57 | 50 | 7 | 57 | 2 | 55 |
| IMPERIAL | 324 | 221 | 103 | 124 | 90 | 34 | 124 | 88 | 36 |
| INYO | 47 | 47 | 0 | 14 | 14 | 0 | 14 | 0 | 14 |
| KERN | 1,258 | 1,182 | 76 | 2,043 | 1,954 | 89 | 2,043 | 875 | 1,168 |
| KINGS | 229 | 228 | 1 | 155 | 151 | 4 | 155 | 31 | 124 |
| LAKE | 104 | 100 | 4 | 71 | 71 | 0 | 71 | 4 | 67 |
| LASSEN | 81 | 66 | 15 | 48 | 48 | 0 | 48 | 0 | 48 |
| LOS ANGELES | 11,424 | 7,825 | 3,599 | 10,333 | 7,015 | 3,318 | 10,333 | 7,631 | 2,702 |
| MADERA | 125 | 116 | 9 | 122 | 112 | 10 | 122 | 14 | 108 |
| MARIN | 65 | 65 | 0 | 67 | 64 | 3 | 67 | 65 | 2 |
| MARIPOSA | 33 | 29 | 4 | 12 | 10 | 2 | 12 | 0 | 12 |
| MENDOCINO | 167 | 162 | 5 | 149 | 139 | 10 | 149 | 61 | 88 |
| MERCED | 239 | 239 | _ | 120 | 83 | 37 | 120 | 42 | 78 |
| MODOC | (i) 12 | (i) 12 | (i) 0 | (i) 9 | (i) 9 | (i) 0 | (i) 9 | (i) 2 | (i) 7 |
| MONO | 4 | 4 | _ | 0 | 0 | 0 | 0 | 0 | 0 |
| MONTEREY | 154 | 154 | _ | 81 | 79 | 2 | 81 | 12 | 69 |
| NAPA | 77 | 60 | 17 | 28 | 16 | 12 | 28 | 1 | 27 |
| NEVADA | 45 | 23 | 22 | 49 | 27 | 22 | 49 | 5 | 44 |
| ORANGE | 1,951 | 1889 | 62 | 2,324 | 2,196 | 128 | 2,324 | 71 | 2,253 |
| PLACER | 335 | 281 | 54 | 285 | 281 | 4 | 285 | 30 | 255 |
| PLUMAS | 36 | 36 | _ | 23 | 23 | 0 | 23 | 13 | 10 |
| RIVERSIDE | 2,981 | 2,915 | 66 | 2,115 | 1,975 | 140 | 2,115 | 163 | 1,952 |
| SACRAMENTO | 1,397 | 1,350 | 47 | 1,815 | 1,607 | 208 | 1,815 | 42 | 1,773 |
| SAN BENITO | 18 | 17 | 1 | 43 | 38 | 5 | 43 | 4 | 39 |
| SAN BERNARDINO | 3,381 | 3,227 | 154 | 4,816 | 4,668 | 148 | 4,816 | 0 | 4,816 |
| SAN DIEGO | 2,522 | 2,459 | 63 | 2,083 | 2,079 | 4 | 2,083 | 99 | 1,984 |
| SAN FRANCISCO | 911 | 596 | 315 | 734 | 729 | 5 | 734 | 25 | 709 |
| SAN JOAQUIN | 775 | 751 | 24 | 869 | 869 | 0 | 869 | 249 | 620 |
| SAN LUIS OBISPO | 181 | 175 | 6 | 169 | 168 | 1 | 169 | 2 | 167 |
| SAN MATEO | 582 | 195 | 387 | 407 | 341 | 66 | 407 | 0 | |
| SANTA BARBARA | 147 | 141 | 6 | (i) 12 | (i) 12 | (i) 0 | (i) 12 | (i) 0 | (i) 12 |
| SANTA CLARA | 1,257 | 927 | 330 | 974 | 736 | 238 | 974 | 2 | 972 |
| SANTA CRUZ | 264 | 262 | 2 | 238 | 234 | 4 | 238 | 72 | 166 |
| SHASTA | 271 | 215 | 56 | 109 | 89 | 20 | 109 | 4 | 105 |
| SIERRA | | | | 0 | 0 | 0 | 0 | 0 | 0 |
| SISKIYOU | 65 | 59 | 6 | 12 | 12 | 0 | 12 | 10 | |
| SOLANO | 275 | 254 | 21 | 146 | 143 | 3 | 146 | 9 | 137 |

| | Filings | | | | Dispositions | | Stage of Case at Disposition | | |
|------------|---------|----------|------------|--------|--------------|------------|------------------------------|---------|---------|
| | | | | | | | | Before | After |
| COUNTY | Total | Original | Subsequent | Total | Original | Subsequent | Total | Hearing | Hearing |
| | (A) | (B) | (C) | (D) | (E) | (F) | (G) | (H) | (I) |
| STATEWIDE | 38,120 | 31,839 | 6,281 | 35,787 | 30,402 | 5,385 | 35,787 | 9,947 | 25,840 |
| SONOMA | 232 | 221 | 11 | 238 | 238 | 0 | 238 | 5 | 233 |
| STANISLAUS | 325 | 324 | 1 | 376 | 376 | 0 | 376 | 15 | 361 |
| SUTTER | 164 | 146 | 18 | 159 | 132 | 27 | 159 | 10 | 149 |
| TEHAMA | 127 | 110 | 17 | 115 | 97 | 18 | 115 | 4 | 111 |
| TRINITY | _ | | | | | _ | | _ | _ |
| TULARE | 137 | 135 | 2 | 76 | 75 | 1 | 76 | 11 | 65 |
| TUOLUMNE | 143 | 83 | 60 | 150 | 90 | 60 | 150 | 0 | 150 |
| VENTURA | 497 | 484 | 13 | 479 | 471 | 8 | 479 | 1 | 478 |
| YOLO | 175 | 173 | 2 | 310 | 305 | 5 | 310 | 0 | 310 |
| YUBA | 141 | 128 | 13 | 212 | 206 | 6 | 212 | 17 | 195 |

 $\begin{array}{ccc} (A) & & \text{Sum of } B \text{ and } C. \\ (D) & & \text{Sum of } E \text{ and } F. \\ (G) & & \text{Sum of } H \text{ and } I. \\ \end{array}$

Notes:

(i) Incomplete data; reports were submitted for less than a full year.

The court reported that no cases occurred in this category.

The court did not submit a report in this category.

| | Superior Court A | appellate Division | | Criminal |
|-----------------|------------------|--------------------|--------|----------|
| | Civil | Criminal | Mental | Habeas |
| COUNTY | Appeals | Appeals | Health | Corpus |
| | (A) | (B) | (C) | (D) |
| STATEWIDE | 12,086 | 2,609 | 8,611 | 5,593 |
| ALAMEDA | 548 | 79 | 50 | 227 |
| ALPINE | _ | _ | 0 | _ |
| AMADOR | 0 | 0 | 0 | 64 |
| BUTTE | 48 | 52 | 16 | 23 |
| CALAVERAS | 8 | _ | 1 | 1 |
| COLUSA | 1 | _ | 2 | 4 |
| CONTRA COSTA | 332 | 163 | 567 | 159 |
| DEL NORTE | 6 | 2 | 1 | 161 |
| EL DORADO | 12 | 11 | | 9 |
| FRESNO | 16 | 34 | 151 | 271 |
| GLENN | _ | | | |
| HUMBOLDT | 2 | 16 | 47 | 96 |
| IMPERIAL | 37 | 10 | 30 | 68 |
| INYO | 1 | 10 | 5 | 0 |
| KERN | 105 | 64 | 316 | 284 |
| KINGS | 14 | 11 | 14 | 439 |
| LAKE | 14 | 8 | 26 | 35 |
| LASSEN | 14 | 8 | 1 | 74 |
| | 4.064 | | • | 195 |
| LOS ANGELES | 4,964 | 746 | 1,015 | |
| MADERA | 58 | 3 | 38 | 11 |
| MARIN | 107 | 62 | 196 | 3 |
| MARIPOSA | 0 | 0 | 4 | 2 |
| MENDOCINO | 23 | 24 | 33 | 14 |
| MERCED | 37 | 7 | 4 | 25 |
| MODOC | (i) 1 | (i) 3 | (i) 5 | (i) 0 |
| MONO | 13 | 7 | 0 | |
| MONTEREY | 75 | 15 | 121 | 322 |
| NAPA | 28 | 12 | 76 | 42 |
| NEVADA | 33 | 13 | 19 | 4 |
| ORANGE | 1324 | 211 | 1686 | 150 |
| PLACER | 54 | 3 | 54 | 1 |
| PLUMAS | 3 | 3 | 2 | 1 |
| RIVERSIDE | 312 | 74 | 440 | 282 |
| SACRAMENTO | 477 | 82 | 191 | 480 |
| SAN BENITO | <u> </u> | <u> </u> | _ | |
| SAN BERNARDINO | 280 | 88 | 103 | 295 |
| SAN DIEGO | 1,079 | 301 | 569 | 531 |
| SAN FRANCISCO | 317 | 102 | 212 | |
| SAN JOAQUIN | 314 | 39 | 281 | 151 |
| SAN LUIS OBISPO | 69 | 38 | 504 | 40 |
| SAN MATEO | 220 | 43 | 182 | 104 |
| SANTA BARBARA | 149 | 64 | 248 | |
| SANTA CLARA | 282 | 59 | 271 | 340 |
| SANTA CRUZ | 54 | 32 | | 30 |
| SHASTA | 60 | | 94 | 53 |
| SIERRA | | | | 1 |
| SISKIYOU | (i) 2 | | | (i) 3 |
| SOLANO | 122 | _ | 34 | |

| | Superior Court A | ppellate Division | | Criminal |
|------------|------------------|-------------------|--------|----------|
| | Civil | Criminal | Mental | Habeas |
| COUNTY | Appeals | Appeals | Health | Corpus |
| | (A) | (B) | (C) | (D) |
| STATEWIDE | 12,086 | 2,609 | 8,611 | 5,593 |
| SONOMA | 66 | 9 | 596 | 31 |
| STANISLAUS | 73 | 24 | 215 | 34 |
| SUTTER | 19 | 4 | 51 | 11 |
| TEHAMA | 16 | 0 | 0 | 0 |
| TRINITY | | _ | | _ |
| TULARE | 62 | 8 | 29 | 59 |
| TUOLUMNE | 10 | 11 | 41 | 31 |
| VENTURA | 221 | 64 | 5 | 0 |
| YOLO | 3 | 5 | 5 | 0 |
| YUBA | 15 | 2 | 60 | 16 |

Habeas corpus petitions of criminal defendants seeking judicial release from alleged illegal restraints. Mental health habeas corpus filings for fiscal year 2000-01, totaling 5,062, are not included because new reporting requirements

consider them postdisposition activity.

Notes:

Incomplete data; reports were submitted for less than a full year. The court reported that no cases occurred in this category. (i) 0

Table 13

| Number of dispositions | | | | | |
|--------------------------|--------|---------|---------|--|--|
| | | Before | After | | |
| Type of proceeding | Total | hearing | hearing | | |
| | (A) | (B) | (C) | | |
| (1) Juvenile delinquency | 82,863 | 12,600 | 70,263 | | |
| (2) Juvenile dependency | 35,787 | 9,947 | 25,840 | | |
| (3) Mental health | 6,643 | 2,122 | 4,521 | | |
| (4) Civil appeals | 11,038 | 888 | 10,150 | | |
| (5) Criminal appeals | 2,807 | 945 | 1,862 | | |
| (6) Habeas corpus | 5,121 | 4,302 | 819 | | |

| Percentage of dispositions | | | | |
|----------------------------|-------|---------|---------|--|
| | | Before | After | |
| Type of proceeding | Total | hearing | hearing | |
| | (A) | (B) | (C) | |
| (1) Juvenile delinquency | 100% | 15% | 85% | |
| (2) Juvenile dependency | 100% | 28% | 72% | |
| (3) Mental health | 100% | 32% | 68% | |
| (4) Civil appeals | 100% | 8% | 92% | |
| (5) Criminal appeals | 100% | 34% | 66% | |
| (6) Habeas corpus | 100% | 84% | 16% | |

Column Key:

(A) Sum of B and C.

Row Key

(6) Habeas corpus petitions of criminal defendants seeking judicial release from alleged illegal restraints. Mental health habeas corpus dispositions for fiscal year 2000–01, totaling 4,338, are not included because new reporting requirements consider them postdisposition activity.

| COUNTY | Total | Before Hearing | After Hearing |
|------------------------|--------|----------------|---------------|
| | (A) | (B) | (C) |
| STATEWIDE | 11,038 | 888 | 10,150 |
| ALAMEDA | 309 | 32 | 277 |
| ALPINE | _ | <u> </u> | _ |
| AMADOR | 0 | 0 | 0 |
| BUTTE | 38 | 27 | 11 |
| CALAVERAS | 3 | _ | 3 |
| COLUSA | 1 | _ | 1 |
| CONTRA COSTA | 184 | 4 | 180 |
| DEL NORTE | 1 | — | 1 |
| EL DORADO | 45 | 1 | 44 |
| FRESNO | 21 | 1 | 20 |
| GLENN | _ | _ | _ |
| HUMBOLDT | _ | _ | _ |
| IMPERIAL | 19 | 2 | 17 |
| INYO | 2 | 0 | 2 |
| KERN | 105 | 5 | 100 |
| KINGS | 9 | 0 | 9 |
| LAKE | 2 | 0 | 2 |
| LASSEN | _ | _ | _ |
| LOS ANGELES | 4,818 | 169 | 4,649 |
| MADERA | 46 | 1 | 45 |
| MARIN | 81 | 24 | 57 |
| MARIPOSA | 0 | 0 | 0 |
| MENDOCINO | 54 | _ | 54 |
| MERCED | 15 | _ | 15 |
| MODOC | (i) 0 | (i) 0 | (i) 0 |
| MONO | _ | _ | _ |
| MONTEREY | 57 | 1 | 56 |
| NAPA | 38 | 10 | 28 |
| NEVADA | 37 | 3 | 34 |
| ORANGE | 1,440 | 63 | 1,377 |
| PLACER | 70 | 12 | 58 |
| PLUMAS | 2 | | 2 |
| RIVERSIDE | 376 | 25 | 351 |
| SACRAMENTO | 379 | 5 | 374 |
| SAN BENITO | _ | _ | |
| SAN BERNARDINO | 280 | 15 | 265 |
| SAN DIEGO | 1,081 | 313 | 768 |
| SAN FRANCISCO | 209 | 10 | 199 |
| SAN JOAQUIN | 207 | 102 | 105 |
| SAN LUIS OBISPO | 110 | | 110 |
| SAN MATEO | 122 | 3 | 119 |
| SANTA BARBARA | (i) 24 | (i) 4 | (i) 20 |
| SANTA CLARA | 244 | 4 | 240 |
| SANTA CLARA SANTA CRUZ | 42 | 8 | 34 |
| SHASTA SHASTA | 62 | 14 | 48 |
| SIERRA | 02 | 14 | 46 |
| SISKIYOU | | | |
| SOLANO | 111 | _ | |
| DOLANO | 111 | | 111 |

| COUNTY | Total | Before Hearing | After Hearing |
|------------|--------|----------------|---------------|
| | (A) | (B) | (C) |
| STATEWIDE | 11,038 | 888 | 10,150 |
| SONOMA | 3 | 1 | 2 |
| STANISLAUS | 75 | 3 | 72 |
| SUTTER | 23 | | 23 |
| TEHAMA | 11 | | 11 |
| TRINITY | | _ | _ |
| TULARE | 43 | 8 | 35 |
| TUOLUMNE | 13 | 0 | 13 |
| VENTURA | 189 | 10 | 179 |
| YOLO | 15 | 0 | 15 |
| YUBA | 22 | 8 | 14 |

Sum of B and C.

Notes:

Incomplete data; reports were submitted for less than a full year. The court reported that no cases occurred in this category. The court did not submit a report in this category. (i) 0

| COUNTY | Total | Before Hearing | After Hearing |
|---------------------|----------|----------------|---------------|
| | (A) | (B) | (C) |
| STATEWIDE | 2,807 | 945 | 1,862 |
| ALAMEDA | 87 | 25 | 62 |
| ALPINE | | | |
| AMADOR | 0 | 0 | 0 |
| BUTTE | 49 | 13 | 36 |
| CALAVERAS | | _ | _ |
| COLUSA | | | _ |
| CONTRA COSTA | 168 | 63 | 105 |
| DEL NORTE | 1 | | 1 |
| EL DORADO | 12 | 6 | 6 |
| FRESNO | 2 | 2 | 0 |
| GLENN | | | |
| HUMBOLDT | 9 | 1 | 8 |
| IMPERIAL | 0 | | 0 |
| INYO | 2 | 0 | 2 |
| KERN | 54 | 7 | 47 |
| KINGS | 6 | 5 | |
| LAKE | 3 | 0 | |
| LASSEN | 1 | 0 | 1 |
| LOS ANGELES | 976 | 459 | 517 |
| MADERA | 1 | 437 | 0 |
| MARIN | 147 | 0 | 147 |
| MARIPOSA | 0 | 0 | 0 |
| MENDOCINO MENDOCINO | 0 | 0 | 0 |
| MERCED | | | |
| MODOC | | | (i) 4 |
| MONO | (1) 3 | (1) 1 | (1) 4 |
| MONTEREY | | | 18 |
| NAPA | 13 | 8 | 5 |
| NEVADA | 19 | 2 | 17 |
| ORANGE | 232 | 71 | 161 |
| PLACER | 232 | /1 | 101 |
| PLUMAS | | | |
| RIVERSIDE | | 33 | 42 |
| SACRAMENTO | 80 | 0 | 80 |
| SAN BENITO | 80 | 0 | 80 |
| SAN BERNARDINO | 124 | 30 | 94 |
| SAN DIEGO | 222 | 111 | 111 |
| SAN FRANCISCO | | | |
| | 58 | 21 | 56 |
| SAN JOAQUIN | 39 38 | 21 | 18 |
| SAN LUIS OBISPO | | | |
| SAN MATEO | (2) 10 | 12 | |
| SANTA BARBARA | (i) 19 | | (i) 19 |
| SANTA CLARA | 63 | | |
| SANTA CRUZ | 24 | 13 | 11 |
| SHASTA | _ | _ | _ |
| SIERRA | <u> </u> | | _ |
| SISKIYOU | _ | _ | _ |
| SOLANO | _ | | _ |

| COUNTY | Total | Before Hearing | After Hearing |
|------------|-------|----------------|---------------|
| | (A) | (B) | (C) |
| STATEWIDE | 2,807 | 945 | 1,862 |
| SONOMA | 61 | 6 | 55 |
| STANISLAUS | 16 | 8 | 8 |
| SUTTER | 5 | 5 | 0 |
| TEHAMA | _ | _ | _ |
| TRINITY | _ | _ | _ |
| TULARE | 15 | 1 | 14 |
| TUOLUMNE | 10 | 1 | 9 |
| VENTURA | 85 | 22 | 63 |
| YOLO | 13 | 2 | 11 |
| YUBA | 4 | 4 | |

Sum of B and C.

Notes:

Incomplete data; reports were submitted for less than a full year. The court reported that no cases occurred in this category. (i) 0

| A (B C C C C C C C C C C C C C | | | | |
|--|-----------------|-------|----------------|---------------|
| STATEWIDE | COUNTY | Total | Before Hearing | After Hearing |
| ALAMEDA ALPINE AMADOR AMADOR BUTTE 12 7 CALAVERAS | | (A) | (B) | (C) |
| ALPINE | STATEWIDE | 5,121 | 4,302 | 819 |
| AMADOR BUTTE 12 7 CALAVERAS | ALAMEDA | 221 | 220 | 1 |
| BITTE CALAVERAS COLUSA | ALPINE | _ | _ | _ |
| CALAVERAS | AMADOR | 39 | 38 | 1 |
| COLUSA | BUTTE | 12 | 7 | 5 |
| CONTRA COSTA 157 154 DEL NORTE 102 101 EL DORADO 6 6 6 — — FRESNO 218 218 218 31 31 MERRICIA 60 60 60 60 60 60 60 60 60 6 | CALAVERAS | _ | _ | _ |
| DEL NORTE EL DORADO 6 6 6 6 FRESNO 218 218 218 6 GLENN (0) (0) (0) (0) (0) (0) (0) (| COLUSA | _ | _ | _ |
| EL DORADO 6 6 6 6 6 6 6 6 6 6 6 6 6 6 6 6 6 6 6 | CONTRA COSTA | 157 | 154 | 3 |
| FRESNO 218 218 (1 GLENN 6 GLENN 6 GLENN 6 GLENN 6 GLENN 7 GLEN | DEL NORTE | 102 | 101 | 1 |
| GLENN (i) (i) (i) (ii) (ii) (ii) (ii) (ii) | EL DORADO | 6 | 6 | _ |
| HUMBOLDT | FRESNO | 218 | 218 | 0 |
| IMPERIAL 68 | GLENN | (i) | (i) | (i) |
| NYO | HUMBOLDT | 95 | 43 | 52 |
| KERN | IMPERIAL | 68 | 62 | 6 |
| KINGS | INYO | 0 | 0 | |
| LAKE | KERN | 281 | 280 | 1 |
| LAKE | KINGS | 454 | 452 | 2 |
| LOS ANGELES | LAKE | 41 | 37 | 4 |
| LOS ANGELES | LASSEN | 84 | _ | 84 |
| MADERA 8 7 MARIN 3 1 MARIPOSA 0 0 0 MENDOCINO — — — MERCED 18 18 — MODOC (i)0 (i)0 (i)0 MONO — — — MONTEREY 296 296 296 NAPA 33 33 33 NEVADA 4 3 3 ORANGE 154 139 1: PLACER — — — PLUMAS — — — RIVERSIDE 293 286 28 SACRAMENTO 404 326 7: SAN BERNARDINO 246 245 SAN DIEGO 703 383 32 SAN JOAQUIN 133 128 3 SAN JOAQUIN 133 128 3 SAN LUIS OBISPO 28 25 3 SANTA BARBARA (i) 17 (i) 12 (i) 3 SANTA CRUZ | LOS ANGELES | 0 | 0 | 0 |
| MARIN 3 1 MARIPOSA 0 0 MENDOCINO — — MERCED 18 18 MODOC (i) 0 (i) 0 (i) 0 MONO — — — MONTEREY 296 296 0 NAPA 33 33 33 NEVADA 4 3 0 ORANGE 154 139 15 PLACER — — — PLUMAS — — — RIVERSIDE 293 286 3 SAN BENTO 404 326 7 SAN BERNARDINO 404 326 7 SAN BERNARDINO 246 245 SAN PIGGO 703 383 32 SAN FRANCISCO 136 124 1 SAN FRANCISCO 136 124 1 SAN JOAQUIN 133 128 3 SAN TA BARBARA (i) 17 (i) 12 (i) 3 SANTA BARBARA (i) 17 | MADERA | 8 | 7 | 1 |
| MARIPOSA 0 0 0 MENDOCINO — — — MERCED 18 18 — MODOC (i) 0 (i) 0 (i) 0 MONO — — — MONTEREY 296 296 (e) 0 NAPA 33 33 (g) 0 NEVADA 4 3 3 ORANGE 154 139 19 PLACER — — — PLUMAS — — — SACRAMENTO 404 326 7 SAN BENITO — — — SAN BERNARDINO 246 245 3 SAN FRANCISCO 136 124 11 SAN JOAQUIN 133 128 25 SAN JOAQUIN 133 128 25 SAN MATEO 89 87 3 SANTA BARBARA (i) 17 (i) 12 (i) 3 SANTA | MARIN | 3 | | 2 |
| MENDOCINO — | MARIPOSA | 0 | 0 | 0 |
| MERCED 18 | MENDOCINO | _ | _ | |
| MODOC (i) 0 (i) 0 (i) 0 MONO — — — MONTEREY 296 296 (o MONAPA 33 33 (i) 0 NEVADA 4 3 (i) 0 NEVADA 4 3 (ii) 0 ORANGE 154 139 15 PLACER — — — — PLUMAS — — — — — RIVERSIDE 293 286 286 — | MERCED | 18 | 18 | |
| MONO — — — MONTEREY 296 296 (986) (986) (986) (986) (988) | MODOC | (i) 0 | (i) 0 | (i) 0 |
| NAPA 33 33 33 NEVADA 4 3 ORANGE 154 139 15 PLACER — — — PLUMAS — — — RIVERSIDE 293 286 7 SACRAMENTO 404 326 75 SAN BENITO — — — SAN BERNARDINO 246 245 245 SAN DIEGO 703 383 32 SAN FANCISCO 136 124 12 SAN JOAQUIN 133 128 12 SAN LUIS OBISPO 28 25 25 SAN MATEO 89 87 3 SANTA BARBARA (i) 17 (i) 12 (i) 2 SANTA CLARA 324 322 3 SHASTA 26 26 — SHASTA 26 26 — SIERRA — — — — SISKIYOU — — — — | MONO | _ | | |
| NAPA 33 33 33 NEVADA 4 3 ORANGE 154 139 15 PLACER — — — PLUMAS — — — RIVERSIDE 293 286 7 SACRAMENTO 404 326 75 SAN BENITO — — — SAN BERNARDINO 246 245 245 SAN DIEGO 703 383 32 SAN FANCISCO 136 124 12 SAN JOAQUIN 133 128 12 SAN LUIS OBISPO 28 25 25 SAN MATEO 89 87 3 SANTA BARBARA (i) 17 (i) 12 (i) 2 SANTA CLARA 324 322 3 SHASTA 26 26 — SHASTA 26 26 — SIERRA — — — — SISKIYOU — — — — | MONTEREY | 296 | 296 | 0 |
| ORANGE 154 139 1: PLACER — — — PLUMAS — — — RIVERSIDE 293 286 — SACRAMENTO 404 326 7: SAN BENITO — — — SAN BERNARDINO 246 245 SAN DIEGO 703 383 32 SAN FRANCISCO 136 124 12 SAN JOAQUIN 133 128 12 SAN LUIS OBISPO 28 25 25 SAN ARTEO 89 87 3 SANTA BARBARA (i) 17 (i) 12 (i) 3 SANTA CLARA 324 322 SANTA CRUZ 25 23 3 SHASTA 26 26 — SIERRA — — — SISKIYOU — — — | NAPA | 33 | 33 | 0 |
| PLACER — — — — — — — — — — — — — — — — — — — | NEVADA | 4 | 3 | 1 |
| PLUMAS — — — RIVERSIDE 293 286 SACRAMENTO 404 326 73 SAN BENITO — — — SAN BERNARDINO 246 245 SAN DIEGO 703 383 32 SAN FRANCISCO 136 124 11 SAN JOAQUIN 133 128 25 SAN LUIS OBISPO 28 25 25 SAN MATEO 89 87 324 SANTA BARBARA (i) 17 (i) 12 (i) 3 SANTA CLARA 324 322 32 SANTA CRUZ 25 23 32 SHASTA 26 26 — SIERRA — — — SISKIYOU — — — | ORANGE | 154 | 139 | 15 |
| RIVERSIDE 293 286 SACRAMENTO 404 326 78 SAN BENITO — — — SAN BERNARDINO 246 245 SAN DIEGO 703 383 320 SAN FRANCISCO 136 124 11 SAN JOAQUIN 133 128 25 SAN LUIS OBISPO 28 25 25 SAN MATEO 89 87 32 SANTA BARBARA (i) 17 (i) 12 (i) 3 SANTA CLARA 324 322 32 SANTA CRUZ 25 23 32 SHASTA 26 26 — SIERRA — — — SISKIYOU — — — | PLACER | _ | | |
| SACRAMENTO 404 326 73 SAN BENITO — — — SAN BERNARDINO 246 245 SAN DIEGO 703 383 320 SAN FRANCISCO 136 124 17 SAN JOAQUIN 133 128 25 SAN LUIS OBISPO 28 25 3 SAN MATEO 89 87 3 SANTA BARBARA (i) 17 (i) 12 (i) 3 SANTA CLARA 324 322 3 SANTA CRUZ 25 23 3 SHASTA 26 26 — SIERRA — — — SISKIYOU — — — | PLUMAS | _ | | |
| SAN BENITO — — — SAN BERNARDINO 246 245 SAN DIEGO 703 383 320 SAN FRANCISCO 136 124 17 SAN JOAQUIN 133 128 25 SAN LUIS OBISPO 28 25 25 SAN MATEO 89 87 2 SANTA BARBARA (i) 17 (i) 12 (i) 3 SANTA CLARA 324 322 32 SANTA CRUZ 25 23 3 SHASTA 26 26 — SIERRA — — — SISKIYOU — — — | RIVERSIDE | 293 | 286 | 7 |
| SAN BERNARDINO 246 245 SAN DIEGO 703 383 320 SAN FRANCISCO 136 124 17 SAN JOAQUIN 133 128 25 SAN LUIS OBISPO 28 25 25 SAN MATEO 89 87 2 SANTA BARBARA (i) 17 (i) 12 (i) 3 SANTA CLARA 324 322 32 SANTA CRUZ 25 23 3 SHASTA 26 26 — SIERRA — — — SISKIYOU — — — | SACRAMENTO | 404 | 326 | 78 |
| SAN DIEGO 703 383 32 SAN FRANCISCO 136 124 17 SAN JOAQUIN 133 128 12 SAN LUIS OBISPO 28 25 1 SAN MATEO 89 87 1 SANTA BARBARA (i) 17 (i) 12 (i) 1 SANTA CLARA 324 322 1 SANTA CRUZ 25 23 1 SHASTA 26 26 — SIERRA — — — SISKIYOU — — — | SAN BENITO | _ | _ | _ |
| SAN FRANCISCO 136 124 11 SAN JOAQUIN 133 128 12 SAN LUIS OBISPO 28 25 12 SAN MATEO 89 87 12 SANTA BARBARA (i) 17 (i) 12 (i) 12 SANTA CLARA 324 322 2 SANTA CRUZ 25 23 2 SHASTA 26 26 — SIERRA — — — SISKIYOU — — — | SAN BERNARDINO | 246 | 245 | 1 |
| SAN JOAQUIN 133 128 SAN LUIS OBISPO 28 25 SAN MATEO 89 87 SANTA BARBARA (i) 17 (i) 12 (i): SANTA CLARA 324 322 SANTA CRUZ 25 23 SHASTA 26 26 SIERRA SISKIYOU | SAN DIEGO | 703 | 383 | 320 |
| SAN LUIS OBISPO 28 25 SAN MATEO 89 87 SANTA BARBARA (i) 17 (i) 12 (i) 2 SANTA CLARA 324 322 2 SANTA CRUZ 25 23 2 SHASTA 26 26 — SIERRA — — — SISKIYOU — — — | SAN FRANCISCO | 136 | 124 | 12 |
| SAN LUIS OBISPO 28 25 SAN MATEO 89 87 SANTA BARBARA (i) 17 (i) 12 (i) 2 SANTA CLARA 324 322 2 SANTA CRUZ 25 23 2 SHASTA 26 26 — SIERRA — — — SISKIYOU — — — | SAN JOAQUIN | 133 | 128 | 5 |
| SAN MATEO 89 87 2 SANTA BARBARA (i) 17 (i) 12 (i) 3 SANTA CLARA 324 322 2 SANTA CRUZ 25 23 2 SHASTA 26 26 — SIERRA — — — SISKIYOU — — — | SAN LUIS OBISPO | | | 5 3 |
| SANTA BARBARA (i) 17 (i) 12 (i) 3 SANTA CLARA 324 322 3 SANTA CRUZ 25 23 3 SHASTA 26 26 — SIERRA — — — SISKIYOU — — — | SAN MATEO | 89 | | 2 |
| SANTA CLARA 324 322 2 SANTA CRUZ 25 23 2 SHASTA 26 26 — SIERRA — — — SISKIYOU — — — | SANTA BARBARA | | | (i) 5 |
| SANTA CRUZ 25 23 SHASTA 26 26 — SIERRA — — — SISKIYOU — — — | SANTA CLARA | | | 2 |
| SHASTA 26 26 — SIERRA — — — SISKIYOU — — — | SANTA CRUZ | | | 2 |
| SIERRA — — — — — — SISKIYOU — — — — — — — — — — — — — — — — — — — | SHASTA | | | |
| SISKIYOU — — — — | SIERRA | _ | _ | _ |
| | SISKIYOU | _ | _ | |
| | SOLANO | 186 | _ | 186 |

| COUNTY | Total | Before Hearing | After Hearing |
|------------|-------|----------------|---------------|
| | (A) | (B) | (C) |
| STATEWIDE | 5,121 | 4,302 | 819 |
| SONOMA | 0 | 0 | 0 |
| STANISLAUS | 30 | 26 | 4 |
| SUTTER | 12 | 11 | 1 |
| TEHAMA | | _ | _ |
| TRINITY | _ | _ | _ |
| TULARE | 44 | 42 | 2 |
| TUOLUMNE | 28 | 21 | 7 |
| VENTURA | 86 | 84 | 2 |
| YOLO | 1 | 0 | 1 |
| YUBA | 16 | 16 | _ |

(A) Sum of B and C. Habeas corpus dispositions are petitions of criminal defendants seeking judicial release from alleged illegal restraints. Mental health habeas corpus dispositions for fiscal year 2000–01, totaling 4,338, are not included because new reporting requirements consider them postdisposition activity.

Notes:

(i) Incomplete data; reports were submitted for less than a full year.

The court reported that no cases occurred in this category.

| | Judicial positions | | | | | Judicial |
|-------------|--------------------|--------|-------------------------------|---------------|----------|-------------|
| Fiscal year | | | Subordinate judicial officers | | | position |
| | Total | Judges | Total | Commissioners | Referees | equivalents |
| | (A) | (B) | (<i>C</i>) | (D) | (E) | (F) |
| 2000-01 | 1,906 | 1,498 | 408 | 377 | 31 | 1,998 |
| 1999-00 | 1,889 | 1,479 | 410 | 371 | 38 | 2,020 |
| 1998–99 | 1,880 | 1,479 | 401 | 364 | 37 | 2,059 |
| 1997–98 | 1,870 | 1,480 | 390 | 351 | 38 | 2,041 |
| 1996–97 | 1,845 | 1,480 | 365 | 321 | 44 | 1,986 |
| 1995–96 | 1,815 | 1,459 | 356 | 312 | 44 | 1,965 |
| 1994–95 | 1,805 | 1,459 | 346 | 304 | 42 | 1,948 |
| 1993–94 | 1,795 | 1,459 | 336 | 292 | 44 | 1,918 |
| 1992–93 | 1,777 | 1,459 | 318 | 284 | 34 | 1,848 |
| 1991–92 | 1,759 | 1,459 | 300 | 269 | 31 | _ |

- (A) Sum of B and C.
- (C) Sum of D and E. Total may not match exactly due to rounding caused by part-time commissioner and referee positions.
- (F) Reflects authorized judicial positions adjusted for vacancies, assistance rendered by the court, and assistance received by the court from assigned judges, temporary judges, commissioners, and referees. Data prior to 1992–93 are not available.

| | Judicial Positions as of June 30, 2001 | | | | | |
|-----------------|--|---------|-------|---------------------------|----------|-------------|
| | | | Subo | rdinate Judicial Officers | | Position |
| COUNTY | Total | Judges | Total | Commissioners | Referees | Equivalents |
| | (A) | (B) | (C) | (D) | (E) | (F) |
| STATEWIDE | 1,906.1 | 1,498.0 | 408.1 | 376.7 | 31.4 | 1,998.0 |
| ALAMEDA | 85.0 | 69.0 | 16.0 | 16.0 | 0.0 | 84.7 |
| ALPINE | 2.0 | 2.0 | 0.0 | 0.0 | 0.0 | 1.2 |
| AMADOR | 2.3 | 2.0 | 0.3 | 0.3 | 0.0 | 2.8 |
| BUTTE | 12.0 | 10.0 | 2.0 | 2.0 | 0.0 | 13.4 |
| CALAVERAS | 2.3 | 2.0 | 0.3 | 0.3 | 0.0 | 2.9 |
| COLUSA | 2.3 | 2.0 | 0.3 | 0.3 | 0.0 | 2.4 |
| CONTRA COSTA | 45.0 | 33.0 | 12.0 | 12.0 | 0.0 | 48.8 |
| DEL NORTE | 2.8 | 2.0 | 0.8 | 0.8 | 0.0 | 3.5 |
| EL DORADO | 8.0 | 6.0 | 2.0 | 2.0 | 0.0 | 9.1 |
| FRESNO | 45.0 | 36.0 | 9.0 | 9.0 | 0.0 | 46.2 |
| GLENN | 2.3 | 2.0 | 0.3 | 0.3 | 0.0 | 2.4 |
| HUMBOLDT | 8.0 | 7.0 | 1.0 | 1.0 | 0.0 | 8.5 |
| IMPERIAL | 10.9 | 9.0 | 1.9 | 0.4 | 1.5 | 12.6 |
| INYO | 2.1 | 2.0 | 0.1 | 0.1 | 0.0 | 2.4 |
| KERN | 41.0 | 33.0 | 8.0 | 7.0 | 1.0 | 41.9 |
| KINGS | 8.0 | 7.0 | 1.0 | 1.0 | 0.0 | 8.0 |
| LAKE | 4.6 | 4.0 | 0.6 | 0.6 | 0.0 | 5.3 |
| LASSEN | 2.3 | 2.0 | 0.3 | 0.3 | 0.0 | 2.9 |
| LOS ANGELES | 583.0 | 429.0 | 154.0 | 140.0 | 14.0 | 591.3 |
| MADERA | 7.3 | 7.0 | 0.3 | 0.3 | 0.0 | 7.4 |
| MARIN | 14.5 | 10.0 | 4.5 | 4.0 | 0.5 | 15.4 |
| MARIPOSA | 2.1 | 2.0 | 0.1 | 0.1 | 0.0 | 2.2 |
| MENDOCINO | 8.3 | 8.0 | 0.3 | 0.3 | 0.0 | 9.4 |
| MERCED | 9.7 | 6.0 | 3.7 | 3.7 | 0.0 | 10.5 |
| MODOC | 2.0 | 2.0 | 0.0 | 0.0 | 0.0 | 2.6 |
| MONO | 2.0 | 2.0 | 0.0 | 0.0 | 0.0 | 2.2 |
| MONTEREY | 19.0 | 18.0 | 1.0 | 1.0 | 0.0 | 18.5 |
| NAPA | 8.0 | 6.0 | 2.0 | 2.0 | 0.0 | 8.6 |
| NEVADA | 6.4 | 6.0 | 0.4 | 0.4 | 0.0 | 6.9 |
| ORANGE | 143.0 | 109.0 | 34.0 | 34.0 | 0.0 | 153.6 |
| PLACER | 13.0 | 9.0 | 4.0 | 3.0 | 1.0 | 15.0 |
| PLUMAS | 3.0 | 2.0 | 1.0 | 1.0 | 0.0 | 3.6 |
| RIVERSIDE | 69.0 | 49.0 | 20.0 | 20.0 | 0.0 | 72.4 |
| SACRAMENTO | 64.0 | 52.0 | 12.0 | 7.0 | 5.0 | 66.6 |
| SAN BENITO | 2.3 | 2.0 | 0.3 | 0.3 | 0.0 | 3.5 |
| SAN BERNARDINO | 74.0 | 63.0 | 11.0 | 11.0 | 0.0 | 82.8 |
| SAN DIEGO | 153.0 | 128.0 | 25.0 | 21.0 | 4.0 | 159.4 |
| SAN FRANCISCO | 65.0 | 50.0 | 15.0 | 15.0 | 0.0 | 70.1 |
| SAN JOAQUIN | 30.0 | 26.0 | 4.0 | 3.0 | 1.0 | 31.8 |
| SAN LUIS OBISPO | 15.0 | 11.0 | 4.0 | 3.0 | 1.0 | 15.6 |
| SAN MATEO | 33.0 | 26.0 | 7.0 | 6.0 | 1.0 | 37.3 |
| SANTA BARBARA | 24.0 | 19.0 | 5.0 | 5.0 | 0.0 | 24.9 |
| SANTA CLARA | 89.0 | 79.0 | 10.0 | 10.0 | 0.0 | 90.1 |
| SANTA CRUZ | 13.0 | 10.0 | 3.0 | 2.0 | 1.0 | 13.4 |
| SHASTA | 11.0 | 9.0 | 2.0 | 2.0 | 0.0 | 12.2 |
| SIERRA | 2.3 | 2.0 | 0.3 | 0.3 | 0.0 | 2.3 |
| SISKIYOU | 5.0 | 4.0 | 1.0 | 1.0 | 0.0 | 5.5 |
| SOLANO | 22.0 | 16.0 | 6.0 | 6.0 | 0.0 | 23.6 |
| SONOMA | 21.0 | 16.0 | 5.0 | 5.0 | 0.0 | 22.2 |
| STANISLAUS | 21.4 | 17.0 | 4.4 | 4.0 | 0.4 | 22.5 |
| SUTTER | 5.3 | 5.0 | 0.3 | 0.3 | 0.0 | 5.6 |
| TEHAMA | 4.3 | 4.0 | 0.3 | 0.3 | 0.0 | 4.2 |
| TRINITY | 2.3 | 2.0 | 0.3 | 0.3 | 0.0 | 2.3 |
| TULARE | 20.0 | 16.0 | 4.0 | 4.0 | 0.0 | 21.5 |
| TUOLUMNE | 4.3 | 4.0 | 0.3 | 0.3 | 0.0 | 4.5 |
| VENTURA | 32.0 | 28.0 | 4.0 | 4.0 | 0.0 | 40.3 |
| YOLO | 11.4 | 9.0 | 2.4 | 2.4 | 0.0 | 11.1 |
| YUBA | 5.3 | 5.0 | 0.3 | 0.3 | 0.0 | 5.9 |

Column Key:

(A)

Sum of *B* and *C*. Sum of *D* and *E*. Total may not match exactly due to rounding caused by fractional commissioner and referee positions. (C) (F)

Reflects authorized judicial positions adjusted for vacancies, assistance rendered by the court, and assistance received by

the court from assigned judges, temporary judges, commissioners, and referees.

| | | | | Days in Fiscal Year 2000–01 | | | 2000–01 Judicial |
|--------------------------------|--------------|--------------------|-------------|-----------------------------|--------------------|--------------|---------------------|
| COUNTY | Permanent Re | sources as of June | 30, 2001 | | Assistance | Assistance | Position |
| | Judges | Commiss. | Referees | Vacancies | Received | Rendered | Equivalent |
| | (A) | (B) | (C) | (D) | (E) | (F) | Equivalent (G) |
| CITA INDIVIDUE | ` ' | | , , | , , | | | |
| STATEWIDE | 1,498.0 | 376.7 | 31.4 0.0 | 18,805 | 42,375.89 | 691.38 | 1,998.0 |
| ALAMEDA ALPINE | 69.0 | 16.0 0.0 | 0.0 | 1,167.00 229.00 | 1,094.13 35.00 | 1.00 0.00 | 84.7 |
| AMADOR | 2.0 | 0.0 | 0.0 | 0.00 | 132.13 | 0.00 | 1.2 2.8 |
| BUTTE | 10.0 | 2.0 | 0.0 | 251.00 | 606.50 | 0.00 | 13.4 |
| CALAVERAS | 2.0 | 0.3 | 0.0 | 0.00 | 141.00 | 1.00 | 2.9 |
| COLUSA | 2.0 | 0.3 | 0.0 | 0.00 | 16.00 | 0.00 | 2.4 |
| CONTRA COSTA | 33.0 | 12.0 | 0.0 | 501.00 | 1,454.25 | 0.00 | 48.8 |
| DEL NORTE | 2.0 | 0.8 | 0.0 | 0.00 | 166.38 | 0.00 | 3.5 |
| EL DORADO | 6.0 | 2.0 | 0.0 | 0.00 | 282.38 | 0.00 | 9.1 |
| FRESNO | 36.0 | 9.0 | 0.0 | 413.00 | 701.38 | 0.00 | 46.2 |
| GLENN | 2.0 | 0.3 | 0.0 | 0.00 | 16.75 | 0.00 | 2.4 |
| HUMBOLDT | 7.0 | 1.0 | 0.0 | 0.00 | 135.00 | 0.00 | 8.5 |
| IMPERIAL | 9.0 | 0.4 | 1.5 | 126.00 | 553.88 | 0.00 | 12.6 |
| INYO | 2.0 | 0.1 | 0.0 | 0.00 | 69.00 | 1.00 | 2.4 |
| KERN | 33.0 | 7.0 | 1.0 | 77.00 | 300.63 | 0.00 | 41.9 |
| KINGS | 7.0 | 1.0 | 0.0 | 0.00 | 9.13 | 0.00 | 8.0 |
| LAKE | 4.0 | 0.6 | 0.0 | 0.00 | 172.13 | 0.00 | 5.3 |
| LASSEN | 2.0 | 0.3 | 0.0 | 0.00 | 170.25 | 32.50 | 2.9 |
| LOS ANGELES | 429.0 | 140.0 | 14.0 | 4,922.00 | 7,570.43 | 585.25 | 591.3 |
| MADERA MARIN | 7.0 | 0.3 4.0 | 0.0 | 128.00 0.00 | 155.00 223.50 | 0.00 | 7.4 15.4 |
| MARIPOSA | 2.0 | 0.1 | 0.5 | 0.00 | 34.50 | 0.00 | 2.2 |
| MENDOCINO * | 8.0 | 0.1 | 0.0 | 64.00 | 329.25 | 0.00 | 9.4 |
| MERCED | 6.0 | 3.7 | 0.0 | 132.00 | 330.00 | 0.00 | 10.5 |
| MODOC | 2.0 | 0.0 | 0.0 | 0.00 | 156.25 | 0.00 | 2.6 |
| MONO | 2.0 | 0.0 | 0.0 | 0.00 | 51.75 | 0.00 | 2.2 |
| MONTEREY | 18.0 | 1.0 | 0.0 | 249.00 | 120.00 | 0.00 | 18.5 |
| NAPA | 6.0 | 2.0 | 0.0 | 127.00 | 288.50 | 0.00 | 8.6 |
| NEVADA | 6.0 | 0.4 | 0.0 | 0.00 | 129.75 | 0.00 | 6.9 |
| ORANGE | 109.0 | 34.0 | 0.0 | 760.00 | 3,405.25 | 4.00 | 153.6 |
| PLACER | 9.0 | 3.0 | 1.0 | 0.00 | 497.63 | 0.00 | 15.0 |
| PLUMAS | 2.0 | 1.0 | 0.0 | 0.00 | 153.75 | 0.25 | 3.6 |
| RIVERSIDE | 49.0 | 20.0 | 0.0 | 275.00 | 1,126.88 | 2.50 | 72.4 |
| SACRAMENTO | 52.0 | 7.0 | 5.0 | 1,608.00 | 2,254.00 | 0.00 | 66.6 |
| SAN BENITO | 2.0 | 0.3 | 0.0 | 128.00 | 430.00 | 0.00 | 3.5 |
| SAN BERNARDINO | 63.0 | 11.0 | 0.0 | 603.00 | 2,798.50 | 0.00 | 82.8 |
| SAN DIEGO | 128.0 | 21.0 | 4.0 | 1,808.00 | 3,412.13 | 0.00 | 159.4 |
| SAN FRANCISCO | 50.0 | 15.0 | 0.0 | 967.00 | 2,227.63 | 0.00 | 70.1 |
| SAN JOAQUIN SAN LUIS OBISPO | 26.0 | 3.0 | 1.0 | 126.00 | 569.25 | 0.75 | 31.8 |
| SAN MATEO | 11.0 | 3.0 | 1.0 | 511.00 | 664.25 1.242.75 | 0.00 | 15.6 37.3 |
| SANTA BARBARA | 26.0 19.0 | 6.0 5.0 | 0.0 | 164.00 85.00 | 304.94 | 0.00 | 24.9 |
| SANTA CLARA | 79.0 | 10.0 | 0.0 | 1,845.00 | 2,120.25 | 0.00 | 90.1 |
| SANTA CRUZ | 10.0 | 2.0 | 1.0 | 0.00 | 106.00 | 0.00 | 13.4 |
| SHASTA | 9.0 | 2.0 | 0.0 | 0.00 | 321.00 | 11.13 | 12.2 |
| SIERRA | 2.0 | 0.3 | 0.0 | 0.00 | 21.25 | 13.00 | 2.3 |
| SISKIYOU | 4.0 | 1.0 | 0.0 | 0.00 | 131.50 | 8.75 | 5.5 |
| SOLANO | 16.0 | 6.0 | 0.0 | 128.00 | 528.25 | 1.50 | 23.6 |
| SONOMA | 16.0 | 5.0 | 0.0 | 273.00 | 564.00 | 0.00 | 22.2 |
| STANISLAUS | 17.0 | 4.0 | 0.4 | 0.00 | 257.50 | 0.00 | 22.5 |
| SUTTER | 5.0 | 0.3 | 0.0 | 0.00 | 71.25 | 0.00 | 5.6 |
| TEHAMA | 4.0 | 0.3 | 0.0 | 126.00 | 101.63 | 0.00 | 4.2 |
| TRINITY | 2.0 | 0.3 | 0.0 | 0.00 | 34.38 | 28.75 | 2.3 |
| TULARE | 16.0 | 4.0 | 0.0 | 239.00 | 606.00 | 0.00 | 21.5 |
| TUOLUMNE | 4.0 | 0.3 | 0.0 | 0.00 | 58.38 | 0.00 | 4.5 |
| VENTURA | 28.0 | 4.0 | 0.0 | 380.00 | 2,459.00 | 0.00 | 40.3 |
| YOLO | 9.0 | 2.4 | 0.0 | 126.00 | 41.25 | 0.00 | 11.1 |
| YUBA | 5.0 | 0.3 | 0.0 | 267.00 | 422.50 | 0.00 | 5.9 |

Column Key:

(D) Number of working days during the fiscal year that were not utilized due to an unfilled judge position.

(E) Assistance received from assigned judges, temporary commissioners and referees, and attorneys acting as temporary judges.

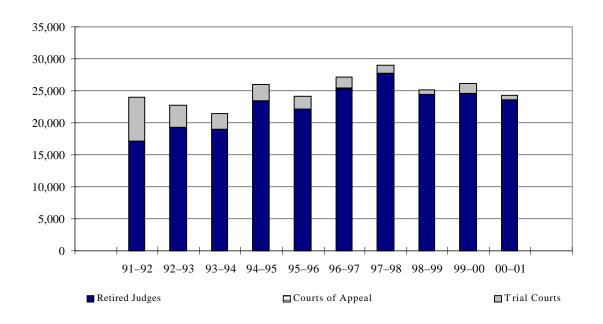
(F) Assistance rendered to other trial courts or appellate courts.

(G) (A + B + C) + [(-D + E - F) / 249]. There were 249 available working days in fiscal year 2000–01.

Judicial Assistance



FIGURE 1—Days of Assistance Rendered by Judge Source



SOURCE: TABLE 1

Note:

Assistance rendered by the Courts of Appeal was under 25 days and is not visible on this graph.

| | | Days rendered by judge source | | | |
|-------------------------------|--------|-------------------------------|---------------------------------|--------|--|
| | | Retired | Retired Court of Appeal Trial c | | |
| Fiscal year | Total | judges | justices | judges | |
| | (A) | (B) | (C) | (D) | |
| Days received by all courts | | | | | |
| 2000–01 | 24,319 | 23,586 | 6 | 727 | |
| 1999–00 | 26,085 | 24,516 | 4 | 1,565 | |
| 1998–99 | 25,211 | 24,429 | 17 | 765 | |
| 1997–98 | 29,010 | 27,666 | 8 | 1,336 | |
| 1996–97 | 27,113 | 25,351 | 12 | 1,750 | |
| 1995–96 | 24,136 | 22,169 | 0 | 1,967 | |
| 1994–95 | 26,038 | 23,368 | 0 | 2,670 | |
| 1993–94 | 21,394 | 18,968 | 9 | 2,417 | |
| 1992–93 | 22,740 | 19,314 | 25 | 3,401 | |
| 1991–92 | 23,948 | 17,141 | 14 | 6,793 | |
| Days received by Courts of Ap | peal | | | | |
| 2000–01 | 836 | 216 | 0 | 620 | |
| 1999–00 | 1,201 | 126 | 0 | 1,075 | |
| 1998–99 | 601 | 128 | 0 | 473 | |
| 1997–98 | 1,082 | 78 | 0 | 1,004 | |
| 1996–97 | 1,207 | 287 | 0 | 920 | |
| 1995–96 | 1,117 | 280 | 0 | 837 | |
| 1994–95 | 1,389 | 474 | 0 | 915 | |
| 1993–94 | 1,584 | 744 | 0 | 840 | |
| 1992–93 | 2,200 | 964 | 0 | 1,236 | |
| 1991–92 | 1,471 | 802 | 0 | 669 | |
| Days received by trial courts | | | | | |
| 2000–01 | 23,483 | 23,370 | 6 | 106 | |
| 1999–00 | 24,884 | 24,390 | 4 | 490 | |
| 1998–99 | 24,611 | 24,301 | 17 | 292 | |
| 1997–98 | 27,928 | 27,588 | 8 | 332 | |
| 1996–97 | 25,906 | 25,064 | 12 | 830 | |
| 1995–96 | 23,019 | 21,889 | 0 | 1,130 | |
| 1994–95 | 24,649 | 22,894 | 0 | 1,755 | |
| 1993–94 | 19,810 | 18,224 | 9 | 1,577 | |
| 1992–93 | 20,540 | 18,350 | 25 | 2,165 | |
| 1991–92 | 22,477 | 16,339 | 14 | 6,124 | |

Column Key:

⁽A) Sum of B through D. Components may not add to total due to rounding. Includes only assistance rendered by judges through assignments. Does not include assistance rendered by commissioners, referees, and temporary judges.

⁽D) Blanket assignment activity is not included for 1992–93 and subsequent fiscal years but is included for prior years.

Appendixes



APPENDIX A Courts With Incomplete Data

| Superior Court | Missing Reports, Fiscal Year 2000–01 |
|----------------|---|
| Alameda | Addendum 1E for fiscal year 2000–01 |
| Amador | Addendum 1E for fiscal year 2000–01 |
| Butte | Form 2C for October 2000 |
| Contra Costa | Summary Report 1A for fiscal year 2000–01 (reports submitted, but they do not include probate disposition data, family law disposition data, eminent domain disposition data, or juvenile disposition data; motor vehicle and civil complaint and petition disposition data are incomplete) |
| | Addendum 1E for fiscal year 2000–01 |
| Del Norte | Form 2C for fiscal year 2000–01 Addendums 1D and 1E for fiscal year 2000–01 |
| Fresno | Summary Report 1A for January–June 2001 (reports submitted, but they do not include family law filings and disposition data) Form 2C for June 2001 Addendum 1D for fiscal year 2000–01 Addendum 1E for September 2000 through June 2001 |
| Glenn | Summary Report 1A for fiscal year 2000–01 Summary Report 2A for fiscal year 2000–01 Form 2C for fiscal year 2000–01 Addendums 1D and 1E for fiscal year 2000–01 |
| Humboldt | Addendums 1D and 1E for fiscal year 2000–01 |
| Madera | Form 2C for fiscal year 2000–01 Addendums 1D and 1E for fiscal year 2000–01 |
| Mariposa | Addendum 1E for May 2001 and June 2001 |
| Mendocino | Form 2C for fiscal year 2000–01 Addendums 1D and 1E for fiscal year 2000–01 |

| Superior Court | Missing Reports, Fiscal Year 2000–01 (continued) |
|----------------|--|
| Modoc | Summary Reports 1A and 2A for March–June 2001 Form 2C for March–June 2001 Addendums 1D and 1E for March–June 2001 |
| Orange | Addendum 1D for December 2000 (report submitted, but municipal court data are unavailable) Addendum 1D for April–June 2001 |
| Placer | Addendum 1D for fiscal year 2000–01 |
| Sacramento | Summary Report 2A for fiscal year 2000–01 (reports submitted, but they do not include misdemeanor and traffic filing data; misdemeanor and traffic disposition data are incomplete) |
| | Form 2C for fiscal year 2000–01 |
| San Francisco | Summary Report 1A for July 2000 through June 2001 (reports submitted, but they do not include some before-trial civil disposition data) Addendum 1D for May 2001 Addendum 1E for fiscal year 2000–01 |
| San Joaquin | Addendum 1E for fiscal year 2000–01 |
| Santa Barbara | Summary Report 1A for July 2000 through April 2001 (reports submitted, but they list only filing totals) |
| | Addendums 1D and 1E for fiscal year 2000–01 |
| Sierra | Addendums 1D and 1E for May 2001 and June 2001 Form 2C for April–June 2001 |
| Siskiyou | Summary Report 1A for January–June 2001 (reports submitted, but they do not include criminal, mental health, appeals, or habeas corpus filing and disposition data) |
| | Summary Report 2A for January–June 2001 (reports submitted, but they do not include felony and traffic filing and disposition data) |
| Solano | Summary Report 2A for fiscal year 2000–01 (reports submitted, but they do not include small claims and limited civil filing and disposition data) |
| | Form 2C for fiscal year 2000–01 (reports submitted, but they do not include general civil, unlawful detainers, and small claims data) Addendums 1D and 1E for fiscal year 2000–01 |

| Missing Reports | Fiscal Year 2000–01 (continued) |
|-----------------|--|
| Trinity | Summary Reports 1A and 2A for fiscal year 2000–01 Addendums 1D and 1E for fiscal year 2000–01 |
| Yuba | Form 2C for fiscal year 2000–01 Addendums 1D and 1E for fiscal year 2000–01 |
| | Form 2C for March–June 2001 |

Under regulations adopted pursuant to the Chief Justice's constitutional authority (Cal. Const., art. VI, § 6), California trial courts are required to submit Summary Reports 1A and 2A, Addendum 1D and 1E reports, Form 2C, and *Report of Assistance to the Judicial Council* on a monthly basis. Judicial Position Reports are required each quarter. Summary reports contain case filing and disposition data—1A for general-jurisdiction cases and 2A for limited-jurisdiction cases. Addendum reports and Form 2C are used to calculate case processing time for general- and limited-jurisdiction cases, respectively. The Report of Assistance and Judicial Position Report are used to calculate judicial position equivalents.

APPENDIX B Supreme Court Glossary

The definitions in this glossary are intended only to provide context and a general understanding of the information contained in this publication. They are not to be relied on as legal authority or cited as authoritative.

attorney disciplinary proceedings

Proceedings concerning possible suspension, disbarment, and public or private reproval of attorneys for alleged violations of law or rules of professional conduct. Also, proceedings in which opinions are issued on petitions by attorneys for full review of State Bar recommendations or on petitions for reinstatement from previously disbarred attorneys. Recommendations of the State Bar are reviewed by the Supreme Court as a matter of course. Supreme Court practice as to review of the bar's recommendations is changing.

automatic appeal A criminal appeal by operation of law, directly from a superior court to the Supreme Court, upon imposition of a death penalty sentence.

civil Pertaining to an appeal or original proceeding in a case that is neither a criminal nor a juvenile delinquency case.

criminal Pertaining to an appeal or original proceeding in a case charging the violation of criminal law.

original proceedings Petitions for writs within the Supreme Court's original jurisdiction. The most common types are mandamus and prohibition (which may relate to either civil or criminal matters) and habeas corpus.

petition for review A request for Supreme Court review of a Court of Appeal decision.

petition for review denied An order by the Supreme Court declining review of a Court of Appeal decision.

petition for review granted An order by the Supreme Court granting review of a Court of Appeal decision.

petition for review granted and held An order by the Supreme Court granting review of a Court of Appeal decision that will be held until a lead case addressing a related issue has been decided by the Supreme Court.

petition for review granted and transferred An order by the Supreme Court granting review of a Court of Appeal decision but transferring review of the case to a Court of Appeal without additional action by the Supreme Court.

request for publication or depublication A case in which the sole relief requested is for the Supreme Court to order that a Court of Appeal decision be either published or depublished.

written opinion The written decision, with reasons stated, that determines the outcome of a Supreme Court case. For each case or group of consolidated cases, only one opinion is reported in these tables. Concurring and dissenting opinions are not included.

APPENDIX C Courts of Appeal Glossary

The definitions in this glossary are intended only to provide context and a general understanding of the information contained in this publication. They are not to be relied on as legal authority or cited as authoritative.

appeal A proceeding for direct review of a judgment of an appealable order of a trial court. Excludes collateral review by means of an original proceeding. (See *civil appeal* and *criminal appeal*.)

civil appeal An appeal in a case that is neither a criminal nor a juvenile delinquency case.

civil original proceeding Any original proceeding in which the underlying case is not related to a violation of criminal law.

Court of Appeal The California court that hears (1) appeals in all noncapital cases in which a superior court has original jurisdiction and (2) appeals under other special circumstances, as prescribed by law.

criminal appeal An appeal from the judgment or order in a case charging a violation of criminal law.

criminal original proceeding Any original proceeding in which the underlying case is related to a violation of criminal law.

disposition Termination of an appeal or original proceeding. Court of Appeal dispositions are either by written opinion or without opinion (with or without a record filed).

fully briefed appeal A pending appeal in which all briefs have been filed.

median time In a listing where time values are placed in order from shortest to longest, the value with half of the other cases above it and half below it.

90th percentile time In a listing where time values are placed in order from shortest to longest, the value with 10 percent of the other cases above it and 90 percent below it.

notice filed The filing of a notice of appeal in the superior court, initiating the appellate process.

original proceedings Cases commenced in an appellate court, commonly called writ proceedings. The most common are writs of mandamus and prohibition, usually seeking an order addressed to a lower court, and writs of habeas corpus, usually addressed to a person holding another in official custody. (See *civil original proceeding* and *criminal original proceeding*.)

pending appeal An appeal awaiting decision.

record filed The filing of the trial court clerk's transcript (copies of documents filed in the case) and the reporter's transcript (the typed version of oral proceedings).

APPENDIX D Superior Courts Glossary

The definitions in this glossary are intended only to provide context and a general understanding of the information contained in this publication. They are not to be relied on as legal authority or cited as authoritative.

appeal A proceeding for direct review of a civil or criminal judgment from a limited-jurisdiction case, including small claims matters.

civil limited All civil matters with a value of \$25,000 or less, except small claims matters.

commissioner A substitute judicial officer, employed by a county, who performs judicial or quasi-judicial duties assigned to him or her by a court. A commissioner may be authorized to decide only limited pretrial issues of fact and law or to conduct complete trials. Commissioners frequently act as temporary judges.

disposition Termination of a proceeding. Civil dispositions *before trial* include transfers to another trial court, dismissals, summary judgments, and other judgments before trial. Criminal dispositions *before trial* include transfers to another trial court, sentences after pleas of guilty or no contest, and dismissals. Civil dispositions *after trial* include acquittals, grants of probation, and sentences after conviction.

family law A proceeding in which a petition has been filed for dissolution or voiding of a marriage or for legal separation.

felony A criminal case alleging an offense punishable by imprisonment in a state prison or by death.

filings in civil matters Civil cases for which complaints or petitions have been filed.

filings in criminal matters The number of defendants against whom criminal charges have been filed.

filings in juvenile matters The number of minors who are the subjects of petitions.

Group A misdemeanors Nontraffic misdemeanor violations of the Penal Code and other state statutes, excluding Fish and Game Code violations and intoxication complaints.

Group B misdemeanors Nontraffic misdemeanor violations of local city and county ordinances, Fish and Game Code violations, and intoxication complaints.

Group C misdemeanors Violations of Vehicle Code sections 20002 (hit and run, property damage), 23104 (reckless driving, causing injury), and 23152 (driving under the influence of alcohol or drugs).

Group D misdemeanors All traffic misdemeanor violations that are not included in Group C.

judgeship A judicial position conferring power to exercise the full legal authority of the court in which the judge sits (by selection or assignment). "Judgeships" is the number of positions authorized by law, whether filled or vacant.

judicial position equivalents An estimate of the number of judicial officers who were present and available to conduct court business. The number includes authorized judgeships (adjusted to reflect judicial vacancies and assistance given to other courts) and assistance received from assigned judges, full-time and part-time commissioners and referees, and temporary judges serving by stipulation of the parties; it excludes assistance provided under blanket assignments.

judicial positions The number of judgeships authorized by law, plus positions of referees and commissioners.

juvenile delinquency proceedings Petitions filed under Welfare and Institutions Code section 602, alleging violation of a criminal statute, and petitions filed under Welfare and Institutions Code section 601, alleging that a minor is beyond the control of parents or guardians but has not violated any law. An *original petition* commences a delinquency proceeding. A *subsequent petition* adds allegations against a minor child who is already subject to the court's jurisdiction.

juvenile dependency proceedings Petitions filed under Welfare and Institutions Code section 300, seeking to make a minor child a ward of the court because of abuse or neglect. An *original petition* commences a dependency proceeding. A *subsequent petition* adds allegations regarding a minor child who is already subject to the court's jurisdiction.

mental health proceedings Selected proceedings to detain a person under the Lanterman-Petris-Short Act; proceedings to examine or detain a person as a mentally retarded individual, a narcotic addict, a mentally disordered prisoner at the time of parole or termination of parole, or a mentally disordered sex offender for a crime committed before January 1, 1982; and proceedings to determine the current sanity of a criminal defendant.

motor vehicle personal injury, death, and property damage Actions for damages in

excess of \$25,000 for physical injury to persons and property and actions for wrongful death *related to motor vehicle accidents*.

nontraffic infractions Nontraffic violations of state statutes or local ordinances specified as infractions.

other civil complaints Cases not covered in any other civil case category, including complaints filed by a private party to establish paternal relationship. If the requested relief is for money, it must be in excess of \$25,000 to be filed as a general-jurisdiction case.

other civil petitions Petitions for adoption, for change of name, or to establish the fact of birth or death (if not part of a pending probate proceeding); petitions filed by the district attorney against a parent responsible for child support reimbursement to the county; petitions filed under the Reciprocal Enforcement of Support Act; petitions to prevent domestic violence; and other special proceedings.

parking appeal A proceeding for direct review of a judgment in a parking case.

damage All actions for damages in excess of \$25,000 for physical injury to persons and property and actions for wrongful death.

probate and guardianship All probate proceedings, will contests, guardianship and conservatorship proceedings (including conservatorship proceedings under the Lanterman-Petris-Short Act), and petitions to compromise minors' claims (when not part of a pending action or proceeding).

reduced to misdemeanor Cases in which a charge originally filed as a felony is disposed of as a misdemeanor.

referee A subordinate judicial officer employed by a county to handle matters assigned by the court, such as traffic law violations.

small claims All matters filed in small claims court (value of \$5,000 or less). (The jurisdictional limit increased from \$2,500 to \$5,000 effective January 1, 1991.)

traffic infraction Any traffic-related violation of state statutes or city or county ordinances specified as infractions, excluding parking violations.